## SOUTH CAROLINA GAME NOTES VS. VANDERBILT September 24, 2011 ♦ Columbia, S.C. ♦ 7 p.m. ET ♦ ESPN2



#### GAMEDAY INFORMATION

Stadium	Williams-Brice Stadium
Capacity	

τν	ESPN2
Play-by-Play	Mark Neely
Analyst	Ray Bentley
Gamecock Replay	SportSouth
Play-by-Play	Andy Demetra
Analyst	Brad Muller

RADIO	Gamecock Radio
Play-by-Play	Todd Ellis
Analysis	Tommy Suggs
Sideline	Terry Cousin
SATELLITE RADIO	Sirius 220 /XM 199

#### SERIES CAPSULE

Series History	SC leads 16-4
In Columbia	SC leads 7-2
In Nashville	SC leads 9-2
At Neutral	Never met
First Meeting (1961 in Nashville)	SC 23, VU 7
Last Meeting (2010 in Nashville)	SC 21, VU 7
Last Meeting in Columbia (2009)	SC 14, VU 10
Current Streak SC H	has won 2 in a row
Spurrier vs. Vanderbilt	
Franklin vs. South Carolina	0-0

#### SOUTH CAROLINA QUICK FACTS

Location	Columbia, S.C.
Founded	
Enrollment	
Conference	Southeastern (Eastern Division)
Colors	Garnet (PMS 202C) & Black
Surface	Natural Grass

#### SOUTH CAROLINA COACHES

Head Coach	Steve Spurrier
Special Teams Coordinator/Spurs	John Butler
Running Game Coordinator/	
Offensive Line	Shawn Elliott
Running Backs/Tight Ends	Jay Graham
Safeties	Jeep Hunter
Assistant Head Coach/	
Assistant Coach–Defense/Linebackers	Ellis Johnson
Defensive Line	Brad Lawing
Quarterbacks	G.A. Mangus
Passing Game Coordinator/	
Wide Receivers/Recruiting CoordSt	eve Spurrier Jr.
Defensive Coordinator/Cornerbacks	Lorenzo Ward
Director-Football Operations	Jamie Speronis
Strength & Conditioning Coach	Craig Fitzgerald
Head Football Athletic Trainer	Clint Haggard





### SOUTH CAROLINA GAMECOCKS 3-0 Overall; 1-0 SEC AP: No. 12/Coaches: No. 10

Head Coach Alma Mater Career Record South Carolina Record Media Relations Director Fink Email Fink Office Fink Cell Assistant SID Kitick Cell	Florida (1967) 189-73-2 (22nd year) 
Official Website www.g	

## SOUTH CAROLINA SCHEDULE

DATE	Opponent Tir	ne/Score	τv	DATE
09/03	East Carolina (Charlotte)	W, 56-37	FSN	09/03
09/10	at Georgia*	W, 45-42	ESPN	09/10
09/17	Navy	W, 24-21	ESPN2	09/17
09/24	Vanderbilt*	7 pm	ESPN2	09/24
10/01	Auburn*	TBA	TBA	10/08
10/08	Kentucky*	TBA	TBA	10/15
10/15	at Mississippi State*	TBA	TBA	10/22
10/29	at Tennessee*	TBA	TBA	10/29
11/05	at Arkansas*	TBA	TBA	11/05
11/12	Florida*	TBA	TBA	11/12
11/19	The Citadel	12 pm	PPV	11/19
11/26	Clemson	TBA	TBA	11/26

# VANDERBILT COMMODORES 3-0 Overall; 1-0 SEC

### **AP: ARV/Coaches: ARV**

Head Coach	James Franklin
Alma Mater	East Stroudsburg (1995)
Career Record	3-0 (1st year)
Navy Record	3-0 (1st year)
Media Relations Director	Larry Leathers
Leathers Email	larry.leathers@vanderbilt.edu
Leathers Office	615-343-6437
Leathers Cell	615-480-8226
Official Website	www.VUCommodores.com

### VANDERBILT SCHEDULE

re	τv	DATE	Opponent	Time/Score	TV
37	FSN	09/03	Elon	W, 45-14	CSS
42	ESPN	09/10	Connecticut	W, 24-21	CSS
21	ESPN2	09/17	Ole Miss*	W, 30-7	SECNet
m	ESPN2	09/24	at South Carolina*	7 pm	ESPN2
3A	TBA	10/08	at Alabama*	TBA	TBA
3A	TBA	10/15	Georgia*	TBA	TBA
3A	TBA	10/22	Army	TBA	TBA
BA	TBA	10/29	Arkansas*	TBA	TBA
3A	TBA	11/05	at Florida*	TBA	TBA
3A	TBA	11/12	Kentucky*	TBA	TBA
m	PPV	11/19	at Tennessee*	TBA	TBA
3A	TBA	11/26	at Wake Forest	TBA	TBA
		-			

## SETTING THE STAGE

It's a battle of two undefeated teams as the No. 12/10 South Carolina Gamecocks (3-0, 1-0 SEC) return to SEC action this week when they host the Vanderbilt Commodores (3-0, 1-0 SEC). Game time is set for 7 pm with ESPN2 televising the game nationwide. The game sponsor is SCEL (South Carolina Education Lottery).

### QUICK HITS

◆ The Gamecocks are off to a 3-0 start for the third time under Steve Spurrier. They were 3-0 in 2007 en route to a 6-6 season, and 3-0 in 2010 when they finished 9-5. In both of those years they droped their fourth game (at LSU and at Auburn, respectively). The last time South Carolina opened 4-0 was in the 2001 season when they got off to a 5-0 start before finishing with a 9-3 mark under head coach Lou Holtz.

◆ For the latest on Gamecock standouts Marcus Lattimore and Alshon Jeffery, check out MarcusLattimore21.com and AlshonJeffery1.com.

◆ Coaching staff for both teams will be wearing the Coach to Cure MD patch for the game. Duchenne (pronounced doo-SHINN) Muscular Dystrophy is the most common fatal genetic disorder diagnosed during early childhood. A progressive muscle disorder that causes loss of muscle function and independence, Duchenne affects approximately one out of every 3,500 boys and 20,000 babies born each year worldwide.

**SOUTH CAROLINA GAME NOTES VS. VANDERBILT** September 24, 2011 ♦ Columbia, S.C. ♦ 7 p.m. ET ♦ ESPN2



# **GAMECOCK ALL-AMERICA CANDIDATES**



#### **#1 ALSHON JEFFERY** Wide Receiver Junior ◆ 6-4 ◆ 229 ◆ 2 VL St. Matthews, S.C. (Calhoun County)

✓ 2011 Watch Lists: Biletnikoff Walter Camp Maxwell Award ✓ *Playboy* Preseason All-American ✓ Phil Steele Preseason All-American ✓ Sporting News SEC Preseason "Most Thrilling" ✓ Sports Illustrated Cover (8/15/11) ✓ 2010 Biletnikoff Finalist ✓ 2010 First-team All-American by AFCA, FWAA, Phil Steele and ESPN.com

✓ 2010 Second-team All-American by Walter Camp, Sports Illustrated, AP and CollegeFootballNews.com

A. Jeffery's Statistics					
Yr.	GP/GS		Yds		TD
'09	13/7	46	763	16.6	6
'10	14/14	88	1517	17.2	9
<u>'11</u>	3/2	12	212	17.7	1
	30/23	146	2492	17.1	16

### **#98 DEVIN TAYLOR Defensive End**

Junior ◆ 6-7 ◆ 260 ◆ 2 VL Beaufort, S.C. (Beaufort)

✓ 2011 Watch Lists: Bednarik Lombardi Nagurski Hendricks ✓ Phil Steele Preseason All-American ✓ 2010 First-team All-SEC by the AP. Phil Steele and Rivals.com ✓ 2010 All-Sophomore first-team by CollegeFootballNews.com

	Tav	Ior	's St	atis	stics	3
Yr.	GP/GS	TT	TFL	QBS	PBU	QBH
'09	12/5	28	5.5	2.0	0	2
'10	14/14	46	13.0	7.5	8	11
<u>'11</u>	3/3	15	1.0	0.0	0	2
	29/22	89	19.5	9.5	8	15

#### **#5 STEPHON GILMORE** Cornerback Junior ◆ 6-1 ◆ 193 ◆ 2 VL

Rock Hill, S.C. (South Pointe) ✓ 2011 Watch Lists:

- Bednarik Thorpe Hornuna Lott Trophy ✓ *Playboy* Preseason All-American
- ✓ Phil Steele Preseason Second-Team
- All-American ✓ 2010 AP third-team All-American

**Gilmore's Statistics** Yr. GP/GS TT TFL QBS INT PBU

6.0

6.0 3.0

0.0 0.0

3.0

8

2 3

0 2

4 12

13/13 56

16

30/30 151 12.0 6.0

'10 14/14 79

60

'11 3/3

- ✓ 2010 First-team All-SEC
- ✓ Sporting News Doak Walker Preseason Favorite

✓ Sporting News SEC Preseason

✓ 2010 National Freshman of the Year

**#21 MARCUS LATTIMORE** 

Tailback

Sophomore ◆ 6-0 ◆ 232 ◆ 1 VL

Duncan, S.C. (Byrnes)

✓ 2011 Watch Lists:

Maxwell

Walter Camp

Doak Walker

All-American

✓ Sporting News Preseason

Player of the Year

- ✓ 2010 SEC Freshman of the Year
- ✓ 2010 First-team All-SEC

La	attim	ore <sup>;</sup>	's St	atist	ics
		–Rus	hing-		
Year	GP/GS	Att	Yds	Avg	TD
'10	13/13	249	1197	4.8	17
<u>'11</u>	3/3	87	534	6.1	7
	16/16	336	1731	5.2	24
		-Rece	eiving-	-	
Year	GP/GS	Rec	Yds	Avg	TD
'10	13/13	29	412	14.2	2
<u>'11</u>	3/3	9	66	7.3	0
	16/16	38	478	12.6	2

## SOUTH CAROLINA GAME NOTES VS. VANDERBILT September 24, 2011 ◆ Columbia, S.C. ◆ 7 p.m. ET ◆ ESPN2



#### EASTERN DIVISION

	SEC	PCT.	PF	PA	ALL	PCT.	PF	PA
S. Carolina	1-0	1.000	45	42	3-0	1.000	125	100
Florida	1-0	1.000	33	23	3-0	1.000	113	26
Vanderbilt	1-0	1.000	30	7	3-0	1.000	99	42
Kentucky	0-0	.000	0	0	2-1	.667	58	40
Tennessee	0-1	.000	23	33	2-1	.667	110	72
Georgia	0-1	.000	42	45	1-2	.333	122	80

#### WESTERN DIVISION

	SEC	PCT.	PF	PA	ALL	PCT.	PF	PA
LSU	1-0	1.000	19	6	3-0	1.000	108	36
Auburn	1-0	1.000	41	34	2-1	.667	107	110
Alabama	0-0	.000	0	0	3-0	1.000	116	18
Arkansas	0-0	.000	0	0	3-0	1.000	141	38
Ole Miss	0-1	.000	7	30	1-2	.333	62	68
Miss. State	0-2	.000	40	60	1-2	.333	99	74

## Last Week in the SEC

South Carolina 24, Navy 21 LSU 19, Mississippi State 6 Clemson 38, Auburn 24 Vanderbilt 30, Ole Miss 7 Georgia 59, Coastal Carolina 0 Florida 33, Tennessee 23 Louisville 24, Kentucky 17 Alabama 41, North Texas 0 Arkansas 38, Troy 28

### This Week in the SEC Saturday, September 24

Georgia at Ole Miss, 12:21 pm, SEC Network Arkansas at Alabama, 3:30 pm, CBS Vanderbilt at South Carolina, 7 pm, ESPN2 Florida at Kentucky, 7 pm, ESPN Florida Atlantic at Auburn, 7 pm, FSN Louisiana Tech at Mississippi State, 7 pm, ESPNU LSU at West Virginia, 8 pm, ABC

### Next Week in the SEC Saturday, October 1

Alabama at Florida Auburn at South Carolina Mississippi State at Georgia Kentucky at LSU Texas A&M vs. Arkansas (Arlington, TX) Ole Miss at Fresno State Buffalo at Tennessee

#### A South Carolina win over Vanderbilt would...

• Give the Gamecocks four straight wins to open the season for the third time in seven seasons under head coach Steve Spurrier. They also opened 4-0 in 2007 and again in 2010.

• Improve head coach Steve Spurrier's record over Vanderbilt to 17-2. His 16 wins against Vanderbilt trails only his 17 career victories over Kentucky in wins over any opponent.

◆ Give the Gamecocks 17 wins in 21 tries all-time against Vanderbilt. Carolina is 16-4 all-time against Vandy with wins in each of the last two games.

◆ Give Stephen Garcia his 20th win as a starting quarterback, tying him with Steve Taneyhill for second on the Gamecocks' all-time list. The senior from Lutz, Fla. owns a 19-13 record. Only Todd Ellis (24) has won more.

**A LITTLE HISTORY:** 2011 marks the 118th season of intercollegiate football at the University of South Carolina, dating back to 1892. It is the 105th-consecutive year in which South Carolina has competed on the gridiron. The University did not field a team in either 1893 or 1906. Carolina owns an all-time record of 546-541-44.

**SEC HISTORY:** The 2011 season marks South Carolina's 20th year in the Southeastern Conference. South Carolina and Arkansas joined the league prior to the 1992 campaign. The Gamecocks earned their first SEC Eastern Division title in the 2010 season.

**THIS WEEK'S FOE:** The Vanderbilt Commodores provide this week's competition. The 'Dores are off to a 3-0 start after defeating Elon, 45-14, UConn, 24-21, and Ole Miss, 30-7. They are outscoring their opponents by an average score of 33-14. A stat that stands out? Vandy has picked off 10 passes this season, tops in the nation, including five against Ole Miss last week. James Franklin is in his first year guiding the Vanderbilt squad. Franklin is Vandy's third coach in as many seasons, as long-time coach Bobby Johnson gave way to Robbie Caldwell for the 2010 campaign.

**VS. VANDY:** This is the 21st all-time meeting between Vanderbilt and South Carolina, with the Gamecocks holding a 16-4 advantage, including a 7-2 mark when the teams have met in Columbia and a 9-2 record when the games have been played in Nashville. Carolina won last year's meeting, 21-7, and won the last time they met in Columbia, a 14-10 decision in 2009. Vandy's four wins have come in back-to-back fashion both times - first in 1998 and '99, then again in 2007 and '08. Their four wins have been by a combined total of 22 points. The teams met just once (1961) before they became SEC Eastern Division rivals beginning in 1992. Of the Division I FBS opponents against whom the Gamecocks have at least 10 all-time meetings, Carolina has its best winning percentage against Vanderbilt at .800.

**THE LAST TIME THEY MET:** Brian Maddox rushed for a career-high 146 yards and the game-clinching touchdown to lead No. 19 South Carolina to a hardfought 21-7 win over Vanderbilt in Nashville on Oct. 23, 2010. Tori Gurley had a career night with 14 catches for 112 yards, but the Gamecocks didn't put the game away until Stephen Garcia hit Alshon Jeffery on a 72-yard bomb midway through the fourth quarter. Jeffery finished with nine catches for 158 yards. Garcia finished the night by completing 31-of-39 passes for 355 yards, as Carolina outgained the 'Dores, 484-250.

SOUTH	CAROLIN	IA VS. VAI	NDERBILT (1	6-4)
1961	10/25	W	23-7	Á
1992	10/24	W	21-7	А
1993	10/23	W	22-0	Н
1994	10/22	W	19-16	А
1995	11/21	W	52-14	Н
1996	10/26	W	27-0	А
1997	10/25	W	35-3	Н
1998	10/24	L	14-17	А
1999	10/23	L	10-11	Н
2000	10/21	W	30-14	А
2001	10/20	W	46-14	Н
2002	09/28	W	20-14	А
2003	10/25	W	35-24	Н
2004	09/04	W	31-6	А
2005	10/22	W	35-28	Н
2006	10/21	W	31-13	А
2007	10/20	L	6-17	Н
2008	09/04	L	17-24	А
2009	10/24	W	14-10	Н
2010	10/23	W	21-7	А

**THE HEAD BALL COACH:** Steve Spurrier is in his seventh season directing the Gamecock football program. He has logged a 47-33 mark in Columbia. The Head Ball Coach ranks second on the school's all-time wins list, two ahead of Jim Carlen, and fourth in games coached at South Carolina, two behind Carlen. He is the first coach to have a career winning record at Carolina since Joe Morrison (39-28-2) patrolled the sidelines from 1983-88. Spurrier owns a 189-73-2 mark as a collegiate head coach, with stops at Duke and Florida before his stint at South Carolina. He is signed through the 2014 season.

**SPURRIER VS. VANDERBILT:** South Carolina head coach Steve Spurrier owns a 16-2 all-time record against Vanderbilt, including a 4-2 mark as head coach at South Carolina. He was a perfect 10-0 against the Commodores while head coach at Florida from 1990-2001, and bested Vanderbilt twice in 1987 and 1988 while head coach at Duke. The only team Coach Spurrier has defeated more often than Vanderbilt in his career is Kentucky (17-1).

**HOME COOKIN:** The Gamecocks have done a good job of protecting their home turf of late. In each of the past two seasons (2009 and '10), Carolina has posted a 6-1 home record. The only losses came to top-ranked Florida in 2009 and to 17th-ranked Arkansas last season. South Carolina is 15-2 in its last 17 home games.



## **SOUTH CAROLINA GAME NOTES VS. VANDERBILT** September 24, 2011 ♦ Columbia, S.C. ♦ 7 p.m. ET ♦ ESPN2



Gameci	DC	k S	Sta	art	Ċ	ha	nt
Player	<b>'06</b>	'07	<b>'08</b>	'09	<b>'10</b>	<b>'11</b>	All
Stephen Garcia	-	RS	3	13	14	2	32
Stephon Gilmore	-	-	-	13	14	3	30
T.J. Johnson	-	-	RS	13	14	3	30
Alshon Jeffery	-	-	-	7	14	2	23
Rodney Paulk	10	12	RS	1	0	0	23
Antonio Allen	-	-	0	8	11	3	22
Travian Robertson	-	1	0	4	14	3	22
Devin Taylor	-	-	RS	5	14	3	22
Akeem Auguste	-	-	0	9	10	0	19
Kyle Nunn	-	RS	0	7	9	3	19
Jason Barnes	-	1	9	7	0	1	18
Rokevious Watkins	-	-	-	RS	14	3	17
Terrence Campbell	RS	0	9	2	2	3	16
Marcus Lattimore	-	-	-	-	13	3	16
Shaq Wilson	-	-	0	11	1	3	15
DeVonte Holloman	-	-	-	2	10	1	13
D.L. Moore	-	-	-	0	12	1	13
C.C. Whitlock	-	-	0	5	5	2	12
D.J. Swearinger	-	-	-	0	8	3	11
Kenny Miles	-	-	RS	7	1	0	8
Justice Cunningham	-	-	-	2	2	2	6
Melvin Ingram	-	0	RS	1	1	3	5
Reginald Bowens	-	-	RS	0	0	3	3
A.J. Cann	-	-	-	-	RS	3	3
Damario Jeffery	-	-	-	0	3	0	3
Marty Markett	-	-	-	RS	2	1	3
Dalton Wilson	-	-	RS	0	0	3	3
Aldrick Fordham	-	-	-	0	0	2	2
Jimmy Legree	-	-	-	RS	0	2	2
Ace Sanders	-	-	-	-	0	2	2
Jadeveon Clowney	-	-	-	-	-	1	1
Lamar Scruggs	-	-	-	RS	0	1	1
Connor Shaw	-	-	-	-	0	1	1

ABOUT LAST WEEK: The Gamecocks used a recordsetting performance from Marcus Lattimore to sink the Navy Midshipmen, 24-21, in the home opener at Williams-Brice Stadium last Saturday night. Lattimore carried 37 times for a career-best 246 yards and three touchdowns, leading Carolina to the win. Lattimore's performance earned him co-SEC Offensive Player of the Week honors by the SEC, and national Offensive Player of the Week honors by Rivals.com. The Gamecocks, with 254 rushing yards, nearly matched the nation's top rushing team on the ground (274 vards), and also passed for 204 yards, compared to just 61 for Navy. Jay Wooten's 48-yard field goal as time expired in the first half provided the margin of victory. The Gamecock defense stepped up when they needed to, holding Navy to just 35 yards on 14 plays in the decisive fourth guarter. Antonio Allen sealed the win with an interception in the final minute, ending Navy's comeback chances. It was the Gamecocks' fifth-straight win in a home opener.

STAYING PERFECT: The win over Navy kept Steve Spurrier's record against schools outside the BCS automatic qualifying conferences perfect at 43-0 (17-0 since coming to South Carolina). He can extend that streak when Carolina hosts the Citadel on Nov. 19.

MARVELOUS MARCUS: Marcus Lattimore had one of the best rushing games in school history, when he carried 37 times for a career-high 246 yards in the win over Navy. Here are the top rushing games at Carolina:

Rk.	Name	Opponent	Date	Yards
1.	Brandon Bennett	E. Tenn. State	10/05/91	278
2.	Jeff Grantz	Ohio	10/20/73	260
3.	Steve Wadiak	Clemson	10/19/50	256
4.	Marcus Lattimore	Navy	09/17/11	246
5.	George Rogers	Wake Forest	11/18/78	237

CARRY ON: Marcus Lattimore carried 37 times in the win over Navy. It's the third time he's had 37 or more carries in his 16-game collegiate career. Here are the ton-5 single-game rushing attempts in school history.

ιυμ-	top-5 single-game rushing attempts in school mistory.					
Rk. Name		Opponent	Date Carries			
1.	Marcus Lattimore	Florida	11/13/10	40		
2.	Ron Bass	North Carolina	10/26/74	39		
3.	George Rogers	Wake Forest	11/15/80	38		
4.	Marcus Lattimore	Georgia	09/11/10	37		
	Marcus Lattimore	Navy	09/17/11	37		

#### Tracking the 2011 Opponents Last Game W-L

0-2

1-2

2-1

3-0

2-1

2-1

1-2

2-1

3-0

3-0

1-1

3-0

(.676)

**Opponent (Date vs. SC)** vs East Carolina (9/3) at Georgia (9/10) vs Navy (9/17) vs Vanderbilt (9/24) vs Auburn (10/1) vs Kentucky (10/8) at Mississippi State (10/15) at Tennessee (10/29) at Arkansas (11/5) vs Florida (11/12) vs The Citadel (11/19) vs Clemson (11/26) **Opponents' Overall Record** 23-11

L, 17-10 vs Virginia Tech W, 59-0 vs Coastal Carolina L, 24-21 at South Carolina W, 30-7 vs Ole Miss L, 38-24 at Clemson L, 24-21 vs Louisville L, 19-6 vs LSU L, 33-23 at Florida W. 38-28 vs Trov W, 33-23 vs Tennessee L. 16-6 vs Furman W, 38-24 vs Auburn

Next Game
vs UAB (9/24)
at Ole Miss (9/24)
vs Air Force (10/1)
at South Carolina (9/24)
vs FAU (9/24)
vs Florida (9/24)
vs Louisiana Tech (9/24)
vs Buffalo (10/1)
at Alabama (9/24)
at Kentucky (9/24)
at Elon (9/24)
vs Florida State (9/24)

ATOP THE FIELD: Marcus Lattimore checks in as the nation's top rusher this week with 534 yards in three games, an average of 178.0 yards per game. Here are the leaders:

Rk.	Name	School	Yards	Avg.
1.	Marcus Lattimore	South Carolina	534	178.0
2.	Ronnie Hillman	San Diego State	497	165.7
3.	Denard Robinson	Michigan	306	153.0
4.	Lamar Miller	Miami (Fla.)	303	151.5
5.	Ray Graham	Pittsburgh	419	139.7

MORE FROM LATTI: Marcus Lattimore had a seemingly guiet game (for him) against East Carolina, but still finished the contest with a game-high 23 carries for a game-high 112 yards and three touchdowns. He came back with an impressive performance at Georgia, rushing 27 times for 176 yards and a touchdown. After the Navy outburst (37 carries for a career-high 246 yards), he owns seven career 100-yard rushing games, with five of the seven going for 175 or more yards. It has taken him 16 games to log seven 100-yard rushing games. The great Heisman Trophy winner George Rogers played 26 games before registering his seventhcareer 100-vard rushing game. Lattimore has seven rushing touchdowns this season and 24 in his career. sixth on the Gamecocks' all-time list. With 26 career touchdowns (including two receiving), he has tied Jeff Grantz for sixth in career touchdowns in school history. For more stats on Lattimore, see page 13.

#### MORE MISCELLANEOUS ON MARCUS:

\* Marcus Lattimore leads the SEC in rushing with an average of 178.0 yards per game. That is nearly 60 yards per game ahead of his nearest competitor, Auburn's Michael Dyer.

\* Lattimore is the only non-quarterback list among the SEC's top-10 in total offense. He ranks eighth in the league with 178.0 yards per contest, just ahead of teammate Stephen Garcia.

\* Lattimore is second in the SEC and tied for seventh in the nation in points per game, averaging 14.0 per contest on his seven rushing touchdowns in three games.

\* Lattimore ranks first in the SEC in all-purpose yards (rushing, receiving, punt returns and kickoff returns) at exactly 200.0 per game.

\* Lattimore has three 100-yard rushing games this season and seven in his career. He ranks ninth on the South Carolina list for 100-yard rushing games in a career.

**COMEBACK KIDS:** The Gamecocks have posted two come-from-behind fourth quarter wins in their last two games. They rallied from a 35-31 deficit at Georgia to win 45-42, then trailed Navy, 21-17, in the fourth quarter before Marcus Lattimore's third TD of the game lifted Carolina to the win. Previously, South Carolina had won only three games in fourth guarter, come-from-behind fashion during the Spurrier Era. Here are the specifics of the fourth-quarter rallies:

2005: SC trails at Tennessee. 15-13 after a UT field goal with 7:39 to play. Carolina gets 49-yard field goal from Josh Brown to win, 16-15.

2008: SC trails 17-14 at Kentucky after three quarters. Ryan Succop kicks a 42-yard field goal to tie it at the

## **SOUTH CAROLINA GAME NOTES VS. VANDERBILT** September 24, 2011 ♦ Columbia, S.C. ♦ 7 p.m. ET ♦ ESPN2

## Watch Lists

**Bednarik Award Stephon Gilmore Devin Taylor Biletnikoff Award Alshon Jefferv** Walter Camp Award **Alshon Jeffery Marcus Lattimore Ted Hendricks Award Devin Taylor Paul Hornung Award** Stephon Gilmore **Rotary Lombardi Award Travian Robertson Devin Taylor Ronnie Lott Trophy** Stephon Gilmore Maxwell Award **Stephen Garcia Alshon Jeffery Marcus Lattimore** Bronko Nagurski Award **Stephon Gilmore Devin Taylor Outland Trophy** T.J. Johnson **Rokevious Watkins Rimington Trophy** T.J. Johnson **Jim Thorpe Award Stephon Gilmore Doak Walker Award Marcus Lattimore** 

11:58 mark, then Weslve Saunders catches a 7-vard pass from Stephen Garcia with 7:08 remaining for the 24-17 win.

2009: SC trails Vanderbilt 10-7 after three quarters. Stephen Garcia connects with Alshon Jeffery on a 43yard touchdown pass with 12:51 left on the clock in a 14-10 win.

2011: SC trails 35-31 after a Georgia touchdown with 6:28 to play. Marcus Lattimore gives the Gamecocks the lead at the 3:28 mark, then Melvin Ingram scoops and scores on a fumble recovery in a 45-42 win.

2011: SC trails Navy, 21-17 after three quarters, but Marcus Lattimore scores from 7-yards out with 12:45 to play and the Gamecock defense limits Navy to 35 vards in the final stanza for the win. Navy had been 24-0 under head coach Ken Niumatalolo when leading after three quarters.

NOTHING FOR JOEY: Senior punter Joey Scribner-Howard did not get into the Navy contest, as Carolina did not punt in the game. In a game with limited possessions, South Carolina scored three touchdowns, kicked one field goal, turned it over on downs twice, threw an interception and had the clock run out at the end of the game. It's the first time the Gamecocks did not punt in a contest since their 23-13 win over Wofford (also an option attack) on Sept. 20, 2008.

ALLEN SPURS D: While many other Gamecock defenders receive the accolades, senior Spur Antonio Allen is having a whale of a final campaign. He leads the team in tackles with 32 (10.7 per game) which ranks in a tie for the third-highest mark in the SEC. He leads the conference and is tied for third in the country with three forced fumbles, leads the SEC with two fumble recoveries, and is tied for third in the league with two interceptions. Allen had the best game of his career in the season opener against East Carolina. He logged a game-high 16 tackles, doubling his previous career high, and the most for a Gamecock since Jonathan Martin had 17 at LSU in 2002. Allen also forced two fumbles and recovered a pair, including a strip that he took 25 yards to paydirt. He came back with six tackles against Georgia and intercepted a pass, returning it 25 vards for a score. He led the team with 10 tackles in the win over Navy, was credited with a forced fumble and sealed the game with an interception in the final minute.

ALLEN FINDS THE END ZONE: Antonio Allen can find the endzone when he gets a turnover. The senior Spur has scored in three of the last four regular season games, returning an interception for TD against Clemson in the 2010 regular season finale, before returning a fumble for six against East Carolina and an interception for another score at Georgia this season.

GARCIA IS BACK IN THE BOX: Stephen Garcia returned to the starting duties at Georgia after his string of 28 consecutive starts was snapped in the opener against East Carolina. He entered the ECU contest in the second quarter with the Gamecocks trailing 17-0. He completed 7-of-15 passes for 110 yards and a touchdown, but also ran five times for 56 yards and two scores, including a career-long 32-yard burst on his first drive. Prior to the opener against ECU, the last time the Gamecock starting guarterback was not named Garcia was Nov. 29. 2008 when Chris Smellev got the nod against Clemson. Garcia was 11-of-25 for 142 vards and a touchdown at Georgia. He was 18-of-25 for 204 vards in the win over Navy.

THE FINAL COUNTDOWN: Fifth-year senior Stephen Garcia, a 6-2, 232-pounder from Lutz, Fla., ranks statistically among the top four quarterbacks in South Carolina history (see charts below). He is 19-13 in 32 career starts. Only Todd Ellis (24) and Steve Taneyhill (20) have won more games as a starting guarterback for Carolina. For the season he has completed 55.4 percent of his passes for 456 yards and two touchdowns. Garcia is the SEC active leader in total offense, touchdown responsibility, pass completions, passing yards and touchdown passes.

THIRD TO 7,000: Stephen Garcia became just the third guarterback in Gamecock history to throw for over 7,000 yards in a career. He now has thrown for 7,209 yards, ranking behind only Todd Ellis (9,953) and Steve Taneyhill (8,782). He ranks seventh among current Division I quarterbacks in career passing yards:

forein quarterbache in career pacening farae.						
Rk.	Name	School	Yards			
1	Case Keenum	Houston	14,705			
2	Kellen Moore	Boise State	11,583			
3	Ryan Lindley	San Diego State	10,159			
4	Landry Jones	Oklahoma	8,490			
5	Bryant Moniz	Hawaii	8,180			
6	Austin Davis	Southern Miss	8,074			
7	Stephen Garcia	South Carolina	7,209			

Garcia's Statistics							
Year	GP/GS	Att-Com-In	t Pct.	Yds	TD	Long	
2008	8/3	122-65-8	53.3	832	6	41	
2009	13/13	432-239-10	55.3	2862	17	80	
2010	14/14	349-224-14	64.2	3059	20	72	
<u>2011</u>	3/2	65-36-3	55.4	456	2	34	
Total	38/32	968-564-35	5 58.3	7209	45	80	
		-R	ushing–				
Year	GP/GS	Att	Yds	Avg	TD	Long	
2008	8/3	70	198	2.8	2	25	
2009	13/13	120	186	1.5	4	21	
2010	14/14	105	222	2.1	6	22	
<u>2011</u>	3/2	17	77	4.5	3	32	
Total	38/32	312	683	2.2	15	32	

PASSING TOUCHDOWNS

### South Carolina's Career Passing Leaders PASS COMPLETIONS

#### PASS ATTEMPTS

- 1. Todd Ellis (1986-89) ......1,350
- Steve Taneyhill (1992-95).....1,245 2.
- Stephen Garcia (2008-11). 968 3.
- Phil Petty (1998-2001)......861 4
- Anthony Wright (1995-98) ......796 5.

## 2011 South Carolina Football

Stephen Garcia (2008-11). 564 Blake Mitchell (2004-07)......482 Phil Petty (1998-01).....454

1.

2.

3.

4.

5.

Steve Taneyhill (1992-95) ......753

Todd Ellis (1986-89) .....747

#### COMPLETION PERCENTAGE

1.	Blake Mitchell (2004-07)607	1. Si	teve Taneyhill (1992-95)62
2.	Steve Taneyhill (1992-95)605	2. To	odd Ellis (1986-89)49
3.	Bobby Fuller (1990-91)588	3. S	tephen Garcia (2008-10) 45
4.	Stephen Garcia (2008-11) .583	4. A	nthony Wright (1995-98)
5.	Chris Smelley (2006-08)564	В	lake Mitchell (2004-07)

## SOUTH CAROLINA GAME NOTES VS. VANDERBILT September 24, 2011 Columbia, S.C. 7 p.m. ET ESPN2

## Associated Press

	ASSOCIALEU	<i>Press</i>	
1.	Oklahoma (37)	2-0	1471
2.	LSU (14)	3-0	1424
3.	Alabama (7)	3-0	1402
4.	Boise State (2)	2-0	1309
5.	Stanford	3-0	1212
6.	Wisconsin	3-0	1170
7.	Oklahoma State	3-0	1092
8.	Texas A&M	2-0	1043
9.	Nebraska	3-0	911
10.	Oregon	2-1	899
11.	Florida State	2-1	896
12.	South Carolina	3-0	891
13.	Virginia Tech	3-0	830
14.	Arkansas	3-0	781
15.	Florida	3-0	669
16.	West Virginia	3-0	579
17.	Baylor	2-0	521
18.	South Florida	3-0	496
19.	Texas	3-0	402
20.	TCU	2-1	273
21.	Clemson	3-0	272
22.	Michigan	3-0	266
23.	Southern California	3-0	260
24.	Illinois	3-0	106
25.	Georgia Tech	3-0	59

## USA Today/Coaches

Oklahoma (50)	2-0	1463
		1-00
Alabama (4)	3-0	1402
LSU (5)	3-0	1373
Boise State	2-0	1212
Stanford	3-0	1208
Oklahoma State	3-0	1126
Wisconsin	3-0	1121
Texas A&M	2-0	1033
Nebraska	3-0	966
South Carolina	3-0	876
Virginia Tech	3-0	852
Arkansas	3-0	851
Oregon	2-1	804
Florida State	2-1	801
Florida	3-0	670
West Virginia	3-0	529
South Florida	3-0	485
Texas	3-0	464
Baylor	2-0	391
TCU	2-1	310
Michigan	3-0	243
Clemson	3-0	181
Michigan State	2-1	119
Georgia Tech	3-0	118
North Carolina	3-0	99
	LSU (5) Boise State Stanford Oklahoma State Wisconsin Texas A&M Nebraska South Carolina Virginia Tech Arkansas Oregon Florida State Florida State Florida West Virginia South Florida Texas Baylor TCU Michigan Clemson Michigan State Georgia Tech	LSU (5)3-0Boise State2-0Stanford3-0Oklahoma State3-0Wisconsin3-0Texas A&M2-0Nebraska3-0South Carolina3-0Virginia Tech3-0Arkansas3-0Oregon2-1Florida State2-1Florida State2-1Florida3-0South Florida3-0Gouth Florida3-0South Florida3-0Texas3-0Baylor2-0TCU2-1Michigan3-0Clemson3-0Michigan State2-1Georgia Tech3-0

**GARCIA VS. THE 'DORES:** Stephen Garcia has had two excellent performances against Vanderbilt in his career. He owns a 2-0 record against the Commodores, hitting on 73.6 percent of his passes (53-for-72) for 667 yards (333.5 per game) with four touchdowns and one interception. He was 22-for-33 for 312 yards and two scores in the 2009 win in Columbia and was 31-for-39 for 355 yards and two TDs last year in Nashville.

**MAKING A POINT:** In the first two games of the 2011 season, the Gamecocks logged two of the top 10 combined points games played in school history. The 93 points Carolina and ECU combined for in the opener ties for the third-highest mark, while the 87 points Carolina and Georgia scored ranks ninth all time. In fact, three of the last seven games played make the list, including the 69-24 win over Troy late last season. Here are the top 10 games:

#### MOST POINTS COMBINED

1.	104	at Mississippi State (65-39), Oct. 14, 1995
2.	98	vs East Carolina (42-56), Oct. 8, 1994
3.	93	vs Troy (69-24), Nov. 20, 2010
	93	vs East Carolina (56-37), Sept. 3, 2011
5.	91	vs NC State (35-56), Nov. 3, 1973
	91	vs Kent State (77-14), Oct. 7, 1995
7.	89	vs Welsh Neck (89-0), Oct. 6, 1903
	89	vs Louisiana Tech (68-21), Sept. 16, 1995
9.	87	at Georgia (45-42), Sept. 10, 2011
10.	86	at Georgia (34-52), Oct. 31, 1970

**SCORING AT WILL:** It took the Gamecocks just two games to surpass the century mark in points scored this season. After three contests they have tallied 125 points or an average of 41.7 per game, which ranks second in the SEC and 16th in the nation. The last time they opened with 100 or more points in the first two games was in the 1980 campaign when they blanked Pacific, 37-0, and Wichita State, 73-0, for 110 points.

**WITH A LITTLE HELP FROM MY FRIENDS:** While the point production looks impressive, it certainly isn't just the offense getting in the act. Defense and special teams have been responsible for five touchdowns. Spur Antonio Allen has scored twice, a 25-yard fumble return against ECU and a 25-yard interception return against Georgia; defensive end Melvin Ingram has scored twice, a 68-yard run on a fake punt and a five-yard fumble recovery, both at Georgia; and Ace Sanders scored on a 68-yard punt return against East Carolina.

**SLOW START, FAST FINISH:** The Gamecocks have produced 125 points in the first three games, but have scored just one time in the first-quarter - a TD run by Marcus Lattimore against Navy. The Gamecocks have given up the first score in all three games and have been outscored 20-7 in the first stanza, but have outscored their opponents 38-31 in the second period, 42-21 in the third quarter and 38-28 in the fourth quarter. 80 of their 125 points (64 percent) have come after the break.

**TRENDING ALSHON:** Biletnikoff candidate Alshon Jeffery has been "held" to somewhat modest numbers in the first three games. He logged five catches for 92 yards against ECU and came back with five catches for

85 yards and a touchdown at Georgia. He was limited to just two catches for 35 yards against Navy, his fewest receptions in a game since South Carolina State held him to two catches in 2009. However, the junior wideout has nearly a third (12-of-39) of the Carolina receptions this season, and 44 percent (212-of-477) of the receiving yards. Eleven of his 12 receptions have resulted in a first down. He has caught at least one pass in 26 straight games. He ranks third on the all-time receiving yards list in South Carolina history with 2,492 yards, trailing only Kenny McKinley (2,781) and Sterling Sharpe (2,497). He is also tied with Sidney Rice for the most 100-yard receiving games in school history with 11. For more stats on Alshon, see page 12 of these notes.

**BRUCE ALMIGHTY:** Redshirt freshman wide receiver Bruce Ellington has made an early impact on the gridiron after doing so on the hardwood last winter. Ellington is Carolina's top kick returner, averaging 21.9 yards (8th in the SEC) on seven returns. He also worked out of the "Wildcat" formation, rushing three times for 18 yards. The 5-9, 197-pounder from Moncks Corner, S.C. was the starting point guard for the Gamecocks' basketball team as a freshman. He earned a spot on the SEC All-Freshman team after leading the squad with a 12.8 points per game average. He started all 30 games for a squad that went 14-16. He is expected to rejoin the basketball team at the conclusion of the football season. He was a standout prep athlete in both sports for Berkeley High.

**STARTS ON THE LINE:** The Gamecocks have used the same starting five along the offensive line in each of the three games this season. The O-line has combined for 85 starts. Center T.J. Johnson leads the way with 30, followed by tackles Kyle Nunn (19) and Rokevious Watkins (17). Sixth-year senior guard Terrence Campbell has made 16 starts. Redshirt freshman guard A.J. Cann made his first career start against East Carolina and has started three games. Watkins is considered the best of the group by most, while Johnson is a Rimington candidate.

TAKING THE FIFTH (AND THE SIXTH): Linebacker Rodney Paulk and offensive quard Terrence Campbell were both granted a sixth year of eligibility by the NCAA. Paulk earned second-team Freshman All-America honors from Sporting News as a freshman in 2006. He ranked fourth on the squad with 64 tackles during his sophomore season in 2007. Paulk injured his knee in August of 2008 and saw limited action in the first four games of that campaign before sitting out of the remainder of the season. He was granted his first medical redshirt following the season. In 2009, Paulk suffered a season-ending knee injury in the season-opening win at NC State, and was granted his second medical redshirt. He sat out the spring drills in 2010 while continuing his rehab work, and returned to the field in August. Paulk graduated in December with a degree in marine science. Campbell also came to Carolina in 2006, but suffered a season-ending knee injury early in his first camp and was granted a medical redshirt. He played in

## SOUTH CAROLINA GAME NOTES VS. VANDERBILT September 24, 2011 ◆ Columbia, S.C. ◆ 7 p.m. ET ◆ ESPN2



		Under
	2011	Spurrier
Overall	3-0	47-33
Home	1-0	
Road	1-0	
Neutral	1-0	2-5
Grass	3-0	45-28
Turf	0-0	2-5
Leading After 1st Quarter	0-0	28-8
Tied After 1st Quarter	1-0	12-3
Trailing After 1st Quarter	2-0	7-22
Leading at Halftime	2-0	34-8
Tied at Halftime	0-0	5-2
Trailing at Halftime	1-0	8-23
Leading After 3rd Quarter	2-0	42-4
Tied After 3rd Quarter	0-0	1-3
Trailing After 3rd Quarter	1-0	4-26
When Scoring First	0-0	29-9
When Opponent Scores First	t 3-0	18-24
Largest Halftime Lead	3	49
Largest Halftime Deficit	10	31
Score 20 or more Points	3-0	38-11
Score 30 or more Points	2-0	26-4
Opponents Score 20 or less	0-0	32-8
Games Decided by 3 or less	2-0	5-5
Games Decided by 10 or less		20-17
Rush for 100 Yards or more	3-0	38-11
Rush for 150 Yards or more	3-0	24-4
Pass for 200 Yards or more	1-0	
Pass for 300 Yards or more	0-0	
Total 400 Yards or more	1-0	
Opp. Rush less than 100 yar	ds 1-0	22-3
Opp. Pass less than 200 yard		
Opp. Total less than 300 yard		22-4
Commit More Turnovers	0-0	12-25
Commit Fewer Turnovers	2-0	
Commit Equal Turnovers	1-0	14-4
Lead in Time of Possession	2-0	28-9
Trail in Time of Possession	1-0	

one game as a defensive lineman in 2007 before moving to the offensive side of the ball. He was a regular at right guard in 2008 then, after starting the first two games of the 2009 season, he suffered a neck/shoulder stinger that sidelined him for the remainder of the season and earned him a second medical redshirt season. He played sporadically in '10 but returns as a probable starter in 2011. Campbell earned his degree in retail in May. Paulk and Campbell are the second and third Gamecocks to have a sixth year of eligibility granted in the Spurrier Era, joining former tight end Andy Boyd.

**SHAQ IS BACK:** The Gamecocks welcome the return of linebacker Shaq Wilson. Wilson, a 5-11, 223-pound junior from Jacksonville, Fla. led the team in tackles as a sophomore in 2009, but saw action in just one game last season, due to a hamstring injury suffered the first day of preseason drills. He played in the regular season game at Auburn and accounted for seven tackles and recovered two fumbles, but re-aggravated the hamstring injury and did not play again. He was credited with four tackles in the opener against ECU and recovered a fumble. He had six stops in the win at Georgia.

*IN THE SECONDARY:* The Gamecocks feature a talented group in the secondary, led by All-SEC performer and third-team All-American Stephon Gilmore. Gilmore, a 6-1, 193-pound junior from Rock Hill, S.C., led the team in tackles a season ago with 79. He logged 10 tackles in the opener against East Carolina. He had four stops against Georgia, and also scooped up a fumble and rambled 56 yards, setting up a Carolina score. D.J. Swearinger, a 5-10, 208-pound strong safety is the other awards candidate in the secondary. He is considered the hardest hitter in the defensive backfield and recorded 66 tackles last year. He had seven stops against Georgia and is second on the team with 19 tackles.

**GILMORE DOES IT ALL:** Gamecock cornerback Stephon Gilmore was one of only six players to earn firstteam All-SEC honors by either the Associated Press or Coaches and also be named to the 2010 Fall Academic Honor Roll. The others were Alabama offensive guard Barrett Jones, Florida punter Chas Henry, Alabama quarterback Greg McElroy, Auburn center Ryan Pugh and Mississippi State offensive tackle Derek Sherrod.

**PICK THIS:** The Gamecocks have three interceptions this season. Here is the list of current Gamecocks with their 2011 and career interception numbers:

Player	2011	Career		
Stephon Gilmore	0	4		
Antonio Allen	2	3		
DeVonte Holloman	0	3		
C.C. Whitlock	0	2		
Shaq Wilson	0	2		
Melvin Ingram	1	1		
Chaz Sutton	0	1		
D.J. Swearinger	0	1		
Devin Taylor	0	1		

**DOUBLE DIGITS TACKLES:** Antonio Allen (16) and Stephon Gilmore (10) were both credited with double

digits in tackles against East Carolina. Allen logged another 10 in the win over Navy. Interestingly enough, no Gamecock had 10 or more tackles in a game during the entire 2010 season.

D-LINE AMONG THE BEST: The Gamecocks boast what many believe is one of the top defensive lines in college football. Devin Taylor, a 6-7, 260-pound junior, anchors one side of the line. Taylor was a first-team All-SEC selection a year ago after recording 13.0 tackles for loss, including 7.5 sacks. Fifth-year senior Melvin Ingram is listed as the starter on the other side, but can also move into the middle. The 6-2, 276-pounder from Hamlet, N.C. led the Gamecocks in sacks last season with 9.0. The man in the middle is fifth-year senior Travian Robertson. One of the strongest players on the team, Robertson has made 22 career starts among his 46 games played over the past five seasons. The nation's top recruit, Jadeveon Clowney, joins the defensive line corps this season, and has already made an immediate impact as well.

**SEND IN THE CLOWNEY:** Freshman sensation Jadeveon Clowney made his much anticipated debut a success. The phenom from Rock Hill, S.C. was in the starting lineup, the first true freshman to start on the D-line at Carolina since Travian Robertson in 2007. Clowney finished the opener with seven tackles, a pass breakup and a quarterback hurry. At Georgia, he was credited with just two tackles, but both were sacks, the first two of his career, including one late in the game that forced a fumble that Melvin Ingram scooped and scored, sealing the win. He had three stops against Navy, including a half-tackle for loss and a quarterback hurry.

**COMING UP ACES:** Sophomore Ace Sanders returned just one punt against East Carolina, but it paid big dividends, as he scooted 68 yards for a score. It was the first kickoff or punt return for a touchdown for the Gamecocks during the Steve Spurrier Era, and was a nice way for new special teams coach John Butler to get started. Sanders became the first Gamecock to return a punt for a TD since Chavez Donnings went 73 yards against Florida in 2003.

**HARD TO BELIEVE BUT...** Ace Sanders' 68-yard punt return against ECU gave the Gamecocks three more yards in punt returns than they had during the *entire* 14-game season of 2010. Last year Sanders, Stephon Gilmore and the "Team" combined on 19 punt returns for just 65 yards.

**WOOTEN WOWS 'EM:** Senior Jay Wooten has been perfect this season, hitting on all 17 of his extra point attempts and nailing both fields goals - the difference in the last two games - with a 49-yarder at Georgia and a 48-yarder versus Navy. The senior from Laurinburg, N.C., has previous experience, as he kicked for North Carolina during the 2008 season, going 4-for-6 in field attempts and was successful on all 11 extra point tries. He is averaging 7.7 points per game, tied for seventh among the kickers in the SEC.

## SOUTH CAROLINA GAME NOTES VS. VANDERBILT September 24, 2011 ◆ Columbia, S.C. ◆ 7 p.m. ET ◆ ESPN2

## South Carolina-Vanderbilt By the Numbers

	SC	VU
Record	3-0	3-0
Points Scored	125	99
Points/Game	41.7	33.0
Opp. Points Scored	100	42
Opp. Points/Game	33.3	14.0
First Downs	58	45
Opp. First Downs	59	44
3rd Down Conversions	43%	24%
Opp. 3rd Down Conversions	51%	27%
4th Down Conversions	6-8	3-5
Opp. 4th Down Conversions	3-5	2-4
Rushing Attempts	125	105
Yards Rushing	727	531
Yards Rushing/Game	242.3	177.0
Opp. Rushing Attempts	113	105
Opp. Yards Rushing	547	257
Opp. Yards Rush/Game	182.3	85.7
Passes Attempted	76	80
Passes Completed	39	43
Yards Passing	477	424
Yards Pass/Game	159.0	141.3
Opp. Passes Attempted	94	90
Opp. Passes Completed	61	44
Opp. Yards Passing	569	493
Opp. Yards Pass/Game	189.7	164.3
Total Plays	201	185
Total Yards	1204	955
Avg. Yards/Game	401.3	318.3
Avg. Yards/Play	6.0	5.2
Opp. Total Plays	207	195
Opp. Total Yards	1116	750
Opp. Total Yards/Game	372.0	250.0
Opp. Total Yards/Play	5.4	3.8
Avg. Poss. Time/Game	30:06	28:13

**THE PUNTER**: The starting punting duties was a closely contested, with Joey Scribner-Howard and Patrick Fish batting toe-to-toe. Scribner-Howard, a senior from Irmo who gained experience kicking for Carson-Newman College in 2007 and '08 and as a kickoff specialist for Carolina in 2010, won the job and averaged 31.8 yards on four punts in the opener, but did not allow any return yardage. He upped his game at Georgia, averaging 44.8 yards per punt on six punts, including a career-long 59 yarder and three inside the 20.

*IN THE POLLS:* The Gamecocks opened the 2011 season ranked 12th in both major polls. It's the highest the Gamecocks had been ranked to start a season in school history. Previously, they have been ranked six times in the preseason poll by the Associated Press. They were No. 14 in 1959, No. 17 in both 1970 and 1985; 19th in 1988, 21st in 2001 and 22nd in 2002. They dropped two spots in this week's A.P. poll, but moved up one notch in the Coaches' poll.

WEEKLY RANKING	AP	COACHES
Preseason	12	12
September 6	12	12
September 11	10	11
September 18	12	10

**CAPTAIN OF THE SHIP:** The Gamecocks have named individual game captains this season:

**East Carolina:** Terrence Campbell, Melvin Ingram, Kenny Miles, Travian Robertson

**Georgia:** Antonio Allen, Bruce Ellington, Stephen Garcia, Rokevious Watkins

Navy: Justice Cunningham, Marty Markett, Devin Taylor, Jay Wooten

**ROAD WARRIORS:** The Gamecocks have matched a school record by winning their last four "true" road games on their opponents' home field. The Gamecocks won at Vanderbilt, Florida and Clemson to wrap up the 2010 season, then won at Georgia last week. The only other time they posted four consecutive road wins occurred in 1914 (Wofford and Newberry) and 1915 (North Carolina A&M and Wofford).

**FIRST START:** Six Gamecocks made their first career collegiate starts in the opener against East Carolina. The six included Reginald Bowens, A.J. Cann, Jadeveon Clowney, Jimmy Legree, Connor Shaw and Dalton Wilson. In the Georgia contest, Aldrick Fordham and Ace Sanders both made their initial collegiate start. Lamar Scruggs made his first collegiate start against Navy.

**FRESH START:** Nine true freshmen saw action for South Carolina in the season opener. That list included Rory Anderson, Shon Carson, Jadeveon Clowney, Kyle Harris, Kadetrix Marcus, Mike Matulis, Kelcy Quarles, Brandon Shell and Brandon Wilds.

**THEY'RE BACK:** The Gamecocks welcome 45 letterwinners back to begin the 2011 season. The 45 lettermen consist of 20 offensive players, 21 defensive players and four specialists. **SQUAD BREAKDOWN:** The Gamecocks have 111 players listed on their 2011 fall roster. The squad breakdown consists of 16 seniors, 26 juniors, 19 sophomores, 14 redshirt freshmen and 36 true freshmen.

**RETURNING STARTERS:** The Gamecocks list 13 returning starters from the 2010 squad (seven on offense, six on defense and no specialists). The returning offensive starters are QB Stephen Garcia, WR Alshon Jeffery, OC T.J. Johnson, TB Marcus Lattimore, WR D.L. Moore, LT Kyle Nunn and RG Rokevious Watkins. The returning defensive starters include SPUR Antonio Allen, FS Akeem Auguste, CB Stephon Gilmore, SS DeVonte Holloman, DT Travian Robertson and DE Devin Taylor.

*IT'S A NUMBERS GAME:* The Gamecocks returned 81 percent of their rushing yards, 100 percent of their passing yards and 79 percent of their receiving yards from a year ago. In addition, eight of the squad's top 10 tacklers return for the 2011 campaign.

**3000-1000-1000:** The Gamecocks (along with SMU) are one of only two teams in the country that can claim a returning 3,000-yard passer (Stephen Garcia), a 1,000-yard rusher (Marcus Lattimore) and a 1,000-yard receiver (Alshon Jeffery).

**EVERY TIME OUT:** The Gamecocks had 10 players start all 14 games a year ago. Of the 10, only LB Josh Dickerson, WR Tori Gurley and DE Cliff Matthews will not return for the 2011 campaign. Those returning players who started every contest a year ago include QB Stephen Garcia, CB Stephon Gilmore, WR Alshon Jeffery, OC T.J. Johnson, DT Travian Robertson, DE Devin Taylor and OG Rokevious Watkins.

**LEADING THE WAY:** Center T.J. Johnson and cornerback Stephon Gilmore have started every game since the beginning of the 2009 season. They have each started 29 consecutive games.

*IN THE BOOTH:* Ellis Johnson, Steve Spurrier Jr. and Jeep Hunter coach from the press box.

**DEFEATING THE BEST:** South Carolina's best win over a ranked opponent came in the 2010 season when it knocked off No. 1 Alabama, 35-21, on Oct. 9. Here are the top wins in school history:

BEST SOUTH CAROLINA WINS BY RANKINGS:				
Date	Opponent	Rank	Score	
10/09/10	vs Alabama	1	35-21	
10/24/81	at North Carolina	3	31-13	
09/24/09	vs Ole Miss	4	16-10	
09/24/88	vs Georgia	6	23-10	
10/04/07	vs Kentucky	8	38-23	
11/21/87	vs Clemson	8	20-7	
11/14/53	at West Virginia	8	20-14	
09/09/00	vs Georgia	9	21-10	
10/23/58	vs Clemson	10	26-6	

## SOUTH CAROLINA GAME NOTES VS. VANDERBILT September 24, 2011 ◆ Columbia, S.C. ◆ 7 p.m. ET ◆ ESPN2



### **Media Services**

#### Weekly Press Conference:

Head Coach Steve Spurrier conducts his weekly press conference at noon ET on Tuesdays in the Media Interview Room. located across from the Media Relations Office underneath the west stands of Williams-Brice Stadium. Media members attending the press conference should enter the stadium through the gate next to the press elevator on the west side of the stadium off Bluff Road. Cross the concourse and pass through two black doors. Walk down the Hall of Captains to the Media Interview Room. The press conference will be streamed live on the official website of South Carolina Athletics. www.gamecocksonline.com. Selected players are also available for interviews either from 11:30 - noon or from 12:30 - 1 p.m. The University of South Carolina media relations office will make Coach Spurrier's weekly press conference available for the media via an FTP site. For more information, contact Assistant Media Relations Director Matt Freed at mfreed@mailbox. sc.edu.

#### Spurrier Sunday Teleconference:

Head coach Steve Spurrier will participate in a weekly teleconference on Sundays at 2 p.m. ET, beginning Sept. 4. To participate, media members can call 1-800-793-6775. Contact Athletics Media Relations Director Steve Fink for the passcode.

#### SEC Teleconference:

The Southeastern Conference will host a weekly press teleconference each Wednesday from Aug. 31 through Nov. 23. The teleconference, open to the media, will feature the head coach from each team every week. Coach Spurrier's schedule time is 11:10 a.m. ET. Contact the SEC Media Relations office at for the number and passcode.

#### Weekly Interview Opportunities:

Requested and approved defensive players and assistant coaches are available after practice on Mondays. Selected players are available before and/or after the Tuesday press conference. Requested and approved offensive players and assistant coaches are available after practice on Wednesdays. Assistant Head Coach/Defense, Ellis Johnson, will be available after practice on Thursdays. Requests should be submitted to Steve Fink prior to 11 a.m. on the day of the request. Players are not available for interviews on Thursdays, Fridays or Sundays. Gamecock practices are closed to both the public and media unless otherwise notified.

#### **Carolina Calls:**

Head coach Steve Spurrier and play-by-play voice Todd Ellis host the weekly Carolina Calls radio show from Wild Wing Cafe in the Vista on Thursday nights from 7-8 p.m. ET. Carolina Calls can be heard on the flagship station of Carolina Athletics, 107.5 The Game in Columbia. **GAMECOCKS AS A RANKED TEAM:** Under Steve Spurrier, the Gamecocks have been a ranked team heading into 29 contests. Carolina is 15-14 in those opportunities when appearing in the national rankings. **2011 (2-0)** 

Sept. 3 - #12 Carolina 56, East Carolina 37 (Charlotte) Sept. 10 - #12 Carolina 45, Georgia 42

#### 2010 (8-5)

Sept. 11 - #24 Carolina 17, #22 Georgia 6 (Columbia) Sept. 18 - #13 Carolina 38, Furman 19 (Columbia) Sept. 25 - #17 Auburn 35, #12 Carolina 27 (Auburn) Oct. 9 - #19 Carolina 35, #1 Alabama 21 (Columbia) Oct. 16 - Kentucky 31, #10 Carolina 28 (Lexington) Oct. 23 - #19 Carolina 21, Vanderbilt 7 (Nashville) Oct. 30 - #17 Carolina 38, Tennessee 24 (Columbia) Nov. 6 - #17 Arkansas 41, #18 Carolina 20 (Columbia) Nov. 13 - #22 Carolina 36, #24 Florida 14 (Gainesville) Nov. 20 - #17 Carolina 69, Troy 24 (Columbia) Nov. 27 - #18 Carolina 29, Clemson 7 (Clemson) Dec. 4 - #2 Auburn 56, #18 Carolina 17 (Atlanta) Dec. 31 - #23 Florida State 26, #19 Carolina 17 (Atlanta)

#### 2009 (2-2)

Oct. 10 - #25 Carolina 28, Kentucky 26 (Columbia) Oct. 17 - #2 Alabama 20, #22 Carolina 6 (Tuscaloosa) Oct. 24 - #23 Carolina 14, Vanderbilt 10 (Columbia) Oct. 31 - Tennessee 31, #21 Carolina 13 (Knoxville) **2008 (0-2)** 

Sept. 4 - Vanderbilt 24, #24 Carolina 17 (Nashville) Nov. 15 - #3 Florida 56, #24 Carolina 6 (Gainesville) **2007 (4-4)** 

Sept. 15 - #17 Carolina 38, S.C. State 3 (Columbia) Sept. 22 - #2 LSU 28, #12 Carolina 16 (Baton Rouge) Sept. 29 - #16 Carolina 38, Miss. State 21 (Columbia) Oct. 4 - #11 Carolina 38, #8 Kentucky 23 (Columbia) Oct. 13 - #7 Carolina 21, North Carolina 15 (Chapel Hill) Oct. 20 - Vanderbilt 17, #6 Carolina 6 (Columbia) Oct. 27 - Tennessee 27, #15 Carolina 24 (OT) (Knoxville) Nov. 3 - Arkansas 48, #23 Carolina 36 (Fayetteville) **2006 - (0-0)** 

#### 2005 (0-1)

Nov. 19 - Clemson 13, #19 Carolina 9 (Columbia)

# *GAMECOCKS AGAINST RANKED FOES:* Carolina is 10-19 versus opponents ranked in the AP Top-25 under Coach Spurrier. Here is a year-by-year breakdown: **2010 (3-4)**

Sept. 11 - #24 Carolina 17, #22 Georgia 6 (Columbia) Sept. 25 - #17 Auburn 35, #12 Carolina 27 (Auburn) Oct. 9 - #19 Carolina 35, #1 Alabama 21 (Columbia) Nov. 6 - #17 Arkansas 41, #18 Carolina 20 (Columbia) Nov. 13 - #22 Carolina 36, #24 Florida 14 (Gainesville) Dec. 4 - #2 Auburn 56, #18 Carolina 17 (Atlanta) Dec. 31 - #23 Florida State 26, #19 Carolina 17 (Atlanta)

## **Pronunciation Guide**

Akeem Auguste	uh-GUST-ee
Damiere Byrd	duh-MEER
Jadeveon Clowney	juh-DAY-vee-uhn
Aldrick Fordham	AL-drick
Qua Gilchrist	QUAY
Stephon Gilmore	stuh-FON
Chaun Gresham	Shon
Walker Inabinet	in-AB-in-et
Alshon Jeffery	AL-shon

<i>2011</i>	Carolina	Rankings
-------------	----------	----------

	zorr ouronna nanningo			
Category	Avg.	SEC	NCAA	
Scoring Offense	41.67	2	16	
Rushing Offense	242.33	1	14	
Passing Offense	159.00	9	102	
Passing Efficiency	104.81	11	105	
Total Offense	401.33	7	65	
Scoring Defense	33.33	11	100	
Rushing Defense	182.33	9	T89	
Passing Defense	189.67	9	40	
Pass Efficiency Defense	137.45	11	88	
Total Defense	372.00	10	72	
Kickoff Returns	19.55	9	89	
Punt Returns	15.40	2	14	
Net Punting	36.40	9	66	
Turnover Margin	0.67	3	32	
Sacks	0.67	10	T102	
Tackles for Loss	2.67	12	118	
Sacks Allowed	1.67	5	T59	

#### 2009 (2-3)

Sept. 12 - #21 Georgia 41, Carolina 37 (Athens) Sept. 24 - Carolina 16, #4 Ole Miss 10 (Columbia) Oct. 17 - #2 Alabama 20, #22 Carolina 6 (Tuscaloosa) Nov. 14 - #1 Florida 24, Carolina 14 (Columbia) Nov. 28 - Carolina 34, #15 Clemson 17 (Columbia) **2008 (0-3)** 

#### Sept. 13 - #2 Georgia 14, Carolina 7 (Columbia) Oct. 18 - #13 LSU 24, Carolina 17 (Columbia) Nov. 15 - #3 Florida 56, #24 Carolina 6 (Gainesville) **2007 (2-3)**

Sept. 8 - Carolina 16, #11 Georgia 12 (Athens) Sept. 22 - #2 LSU 28, #12 Carolina 16 (Baton Rouge) Oct. 4 - #11 Carolina 38, #8 Kentucky 23 (Columbia) Nov. 10 - #17 Florida 51, Carolina 31 (Columbia) Nov. 24 - #15 Clemson 23, Carolina 21 (Columbia)

#### 2006 (1-5)

Sept. 9 - #12 Georgia 18, Carolina 0 (Columbia) Sept. 28 - #2 Auburn 24, Carolina 17 (Columbia) Oct. 28 - #8 Tennessee 31, Carolina 24 (Columbia) Nov. 4 - #12 Arkansas 26, Carolina 20 (Columbia) Nov. 11 - #6 Florida 17, Carolina 16 (Gainesville) Nov. 25 - Carolina 31, #24 Clemson 28 (Clemson) **2005 (2-1)** 

Sept. 10 - #9 Georgia 17, Carolina 15 (Athens) Oct. 29 - Carolina 16, #23 Tennessee 15 (Knoxville) Nov. 12 - Carolina 30, #12 Florida 22 (Columbia)

Shamier Jeffery	shuh-MEER
Byron Jerideau	
Kadetrix Marcus	kuh-D-trix
Marty Markett	mar-KETT
Martay Maddox	mar-TAY
Mike Matulis	muh-TOO-lis
Travian Robertson	TRAY-v-un
Cadarious Sanders	cuh-DARE-ee-us
D.J. Swearinger	SWEAR-in-grr
Rokevious Watkins	ro-KEE-vee-us

## SOUTH CAROLINA GAME NOTES VS. VANDERBILT September 24, 2011 ◆ Columbia, S.C. ◆ 7 p.m. ET ◆ ESPN2



## Gamecocks In The Pros

**Atlanta Falcons** John Abraham **Cliff Matthews Dunta Robinson Carolina Panthers Captain Munnerlyn** Eric Norwood **Travelle Wharton Cleveland Browns** Sheldon Brown **Dallas Cowboys Clifton Geathers Denver Broncos** Andre Goodman **Green Bay Packers** Tori Gurley (Practice) **Houston Texans** Johnathan Joseph **Kansas City Chiefs Ryan Succop Miami Dolphins** Garrett Chisolm (Practice) **Minnesota Vikings Jasper Brinkley New York Jets Emanuel Cook Pittsburgh Steelers Weslye Saunders** San Francisco 49ers **Chris Culliver** Seattle Seahawks Lemuel Jeanpierre **Jarriel King Sidney Rice** St. Louis Rams **Darian Stewart Tennessee Titans Jared Cook** Shaun Smith

**THE BUTLER DID IT:** The Gamecocks made one significant coaching change during the offseason with Shane Beamer leaving for his alma mater, Virginia Tech, to coach with his dad, head coach Frank Beamer. To replace Beamer, Spurrier tabbed former Minnesota Golden Gopher special teams coordinator John Butler to take over those similar duties with the Gamecocks. He will also assist with the Spurs. Butler came highly recommended by strength & conditioning coach Craig Fitzgerald, as the two coached together at Harvard.

**COACHING SHUFFLE:** Jeep Hunter moved from the offensive side of the ball where he was responsible for the tight ends, to the defensive side, where he will coach the safeties. Jay Graham, who has mentored the Gamecock running backs, adds the tight ends to his list of duties. Steve Spurrier Jr. was given the added responsibilities of recruiting coordinator with Beamer's departure. Spurrier Jr. will continue to coach the wide receivers and is the team's passing game coordinator. Defensive coordinator Lorenzo Ward focuses on the cornerbacks after coaching that group along with the free safeties a year ago.

**RECRUITING SUCCESS:** The Gamecocks are coming off another successful February signing day. They inked defensive end Jadeveon Clowney from South Pointe High School in South Carolina, who many consider the nation's number 1 prospect. Overall, the Gamecocks signed 32 players to National Letters of Intent, including four who count against last year's list. The Gamecocks have put together seven consecutive classes that rank among the nation's top 25, according to *Rivals.com.* Here are the Gamecocks' recent recruiting class rankings according to *Rivals* and *Scout.com*.

2002: 11th/18th	2007: 6th/7th
2003: 8th/15th	2008: 22nd/34th
2004: 35th/28th	2009: 12th/13th
2005: 23rd/20th	2010: 24th/34th
2006: 24th/33rd	2011: 18th/11th

**MR. FOOTBALL:** The Gamecocks have signed the last three "Mr. Football" winners in the state of South Carolina: Stephon Gilmore in 2009, followed by Marcus Lattimore in 2010 and Jadeveon Clowney in 2011.

**ENROLLING EARLY:** The Gamecocks welcomed freshman Martay Mattox into the fold this spring. Mattox graduated from Clarke Central High in Athens, Ga. in December, enrolled at Carolina in January and went through his first spring drills. Mattox became the 11th freshman since Coach Spurrier's arrival in Columbia to enter college earlier than the norm. Clark Gaston did so in 2006, while Stephen Garcia and Travian Robertson arrived in January of 2007. Jay Spearman, C.C. Whitlock and Shaq Wilson all went through spring drills in 2008 after graduating from high school in the previous December. In 2009, Jarvis Giles, Stephon Gilmore and DeVonte Holloman made the early leap from high school to college. Quarterback Connor Shaw made the leap in 2010.

**NON-CONFERENCE NUGGET:** The Gamecocks four non-conference opponents in 2011, East Carolina, Navy, The Citadel and Clemson, also all appeared on Carolina's schedule in both 1984 and '85. The Gamecocks went 3-1 against those four in 1984 (losing at Navy) and 3-1 again in 1985 (losing to Clemson). Of course, in both 1984 and '85, Carolina was not affiliated with a conference.

*IN THE CLASSROOM:* The Gamecocks have been impressive in the classroom of late. The squad placed 31 players on the 2010 SEC Fall Academic Honor Roll while posting a team GPA of 2.779, the program's highest GPA on record. They followed that up with a spring GPA of 2.711. Those who made the SEC Honor Roll include returnees Jacob Baker, Jason Barnes, Payton Brady, Billy Byrne, Andrew Clifford, Stephon Gilmore, Walker Inabinet, Damario Jeffery, T.J. Johnson, Rodney Paulk, Travian Robertson, Seth Strickland, Dalton Wilson, Jay Wooten and Adam Yates.

**DONNING THE CAP AND GOWN:** Five returning Gamecocks have received their degrees from the University. Those who have their diplomas in hand include Terrence Campbell (retail), Stephen Garcia (sociology), Byron McKnight (criminal justice), Rodney Paulk (marine science) and Travian Robertson (criminal justice).

THE SCHEDULE: Carolina opened the 2011 season at Bank of America Stadium in Charlotte against East Carolina on Sept. 3. That game marked the squad's third-straight tilt at a neutral site, following a pair of appearances in the Georgia Dome to end the 2010 season - the SEC Championship against eventual national champion Auburn and the Chick-fil-A Bowl vs. Florida State. The SEC opener was Sept. 10 in Athens against the Georgia Bulldogs in a key early season Eastern Division showdown. Carolina is home for four straight contests, with the home opener set for Sept. 17 against Navy. Three-straight SEC home contests follow, with Vanderbilt, Auburn and Kentucky all making their way to Williams-Brice Stadium. The Gamecocks then go on the road for three-straight SEC showdowns over the next four weeks with trips to Mississippi State and Tennessee separated by an off week, followed by a trip to Arkansas. The final three games of the regular season will take place in the friendly confines of Williams-Brice Stadium, as Florida, The Citadel and Clemson venture to Columbia in November.

**BOWL GAME PARTICIPANTS:** For the second straight season, 10 of the Gamecocks' 11 Football Bowl Subdivision (FBS) opponents are coming off bowl games. Vanderbilt is the lone FBS school on the slate that did not participate in a bowl game last season.

**ROTATING ON AND OFF:** With the rotation schedule of SEC West opponents, the Gamecocks drop Alabama from their schedule and pick up Mississippi State for the next two seasons. The Gamecocks will play in Starkville on Oct. 15. The Bulldogs will return the trip to Columbia during the 2012 campaign.

## **SOUTH CAROLINA GAME NOTES VS. VANDERBILT** September 24, 2011 ♦ Columbia, S.C. ♦ 7 p.m. ET ♦ ESPN2



OUT OF THEIR LEAGUE: The Gamecocks are 2-0 in non-conference action this season after going 4-1 in non-league games in 2010. They won all of their regular season non-conference games in 2010 for the secondstraight year before falling in the bowl game. They are 23-7 in non-conference games under head coach Steve Spurrier, including wins in 21 of their last 26 non-SEC tilts. The year-by-year breakdown: 2005 (2-2); 2006 (5-0); 2007 (3-1); 2008 (3-2); 2009 (4-1); 2010 (4-1); 2011 (2-0). They have a regular season winning streak over non-conference opponents of 10 games. South Carolina's last regular season non-conference loss came over 1,000 days ago, at Clemson in 2008.

**RECAPPING 2010:** South Carolina finished the 2010 season with a 9-5 record overall, including a 5-3 mark in SEC play. The Gamecocks captured the SEC Eastern Division and played in the SEC Championship Game in Atlanta for the first time in school history. They finished the season ranked 22nd in both major polls, the first time they have finished the season in the nation's top 25 since the end of the 2001 season. The Gamecocks won nine games for just the third time in school history. They got off to a 3-0 start, including a win over nationally-ranked Georgia, before falling for the first time at eventual national champion Auburn. Carolina rebounded to knock off the top-ranked team in the country in Alabama, the Gamecocks' first win ever over a top-ranked squad. After an upset loss at Kentucky, South Carolina won five of its next six contests, including its first win in "The Swamp" against Florida and a win in Death Valley against Clemson, the second year in a row the Gamecocks have defeated their instate rival.

THE BEAST OF THE EAST: Prior to South Carolina's victory over Florida, only the Gators, Georgia and Tennessee had ever won the SEC Eastern Division. In addition to becoming the fourth-different SEC East team to head to Atlanta, the Gamecocks defeated the Gators, Vols and Bulldogs in the same season for the first time in school history.

ORANGE CRUSHED: South Carolina swept through the "Orange Crush" portion of its schedule with a perfect 3-0 record against Tennessee, Florida and Clemson, beating all three teams in the same season for the first time in school history. Only twice before had the Gamecocks managed a 2-1 mark in the season-ending stretch: the Gamecocks beat Tennessee and Clemson but lost to Florida in 1992, and Carolina earned victories over the Vols and Gators in 2005 before falling in the season finale to the Tigers.

GOING BOWLING: The Gamecocks dropped a 26-17 decision to ACC runnerup Florida State in the 2010 Chick-fil-A Bowl in Atlanta. The game swung the Seminoles' way when Gamecock freshman standout Marcus Lattimore was injured early in the contest and was not able to return. Statistically the Gamecocks dominated much of the game, gaining 414 yards to FSU's 308, but five Carolina turnovers proved to be too much to overcome

SUCCESSFUL ERA: South Carolina is enjoying its best years on the gridiron. Since head coach Steve Spurrier's arrival, Carolina has:

◆ Won the SEC East Division title for the first time.

 Had three-straight senior classes leave with at least 28 victories in their four-year careers. Twenty-eight wins over a four-year period had happened just once previously (1987-90).

◆ Put together three-straight seven-plus win seasons for the first time in school history.

 Posted seven-straight non-losing seasons, matching the longest stretch in school history (1928-34).

◆ Been bowl-eligible for seven-consecutive years, the longest streak in the modern era.

◆ Gone to five bowl games. Coach Spurrier is the first coach in school history to take his team to more than three bowl games, while needing just six years to accomplish that feat.

◆ Defeated the top-ranked team (Alabama-2010) in the country, for the first time in school history.

◆ Put together a *Rivals.com* top-25 recruiting class for seven straight years. Included was the recruitment of the nation's top-rated player in defensive end Jadeveon Clowney.

• Developed a home field advantage. The Gamecocks protected their house by winning six of seven games at Williams-Brice Stadium in both 2009 and 2010. Those are the best home marks since posting a 6-1 record at home in 1988.

◆ Won games in both Tennessee's Neyland Stadium (2005) and Florida's Ben Hill Griffin Stadium (2010) for the first time in school history.

◆ Posted the two highest team GPAs on record in Fall 2010 (2.779) and Spring 2011 (2.711).

Players of the Week

Date September 3 September 10

Plaver **Rokevious Watkins** Melvin Ingram

September 17 Marcus Lattimore

Award SEC Offensive Lineman National Defensive Player Special Teams SEC Co-Offensive National and SEC Player

SEC Walter Camp SEC

Organization

SEC Rivals.com

WINNING MORE OFTEN PART I: South Carolina won nine games for the third time in school history (and eight or more for just the 10th time) in 2010. But more impressive is the fact that the Gamecocks had 29 wins over a four-year period (2007-10), the best four-year win total in school history. The Gamecocks had managed four-year stretches of 28 wins on three occasions - the 1990, 2008 and 2009 senior classes all experienced a 28-win career.

WINNING MORE OFTEN PART II: The Gamecocks have posted three-straight winning seasons and seven-consecutive seasons of at least a .500 record. The Gamecocks went 6-5 in 2004, 7-5 in 2005, 8-5 in 2006, 6-6 in 2007, and 7-6 in both 2008 and 2009 before logging a 9-5 record in 2010. The team has now equaled a school-record stretch from 1928-34 in which the Gamecocks had seven-straight seasons at .500 or better.

THEY PAY TO SEE THE GAMECOCKS PLAY: South Carolina averaged 76,668 fans for its seven games at Williams-Brice Stadium last season, ranking 18th in the nation in average home attendance. The largest crowd came on Oct. 9 as 82,993 fans packed Williams-Brice Stadium to witness the historic Gamecock upset of No. 1 Alabama. That crowd was the 19th-biggest in Williams-Brice Stadium history and the largest since 83,704 were on hand for the Gamecocks' contest against then-No. 2 Georgia in 2008. The Gamecocks drew 78,807 for the 2011 home opener against Navy.

WORKING OVERTIME: The Gamecocks have played just two overtime games in their history, both at Tennessee. They dropped a 23-20 decision in Knoxville on Sept. 27, 2003, then fell by a 27-24 score on Oct. 27, 2007, at Neyland Stadium. Every other SEC team has played at least four overtime games since the rule was established in 1996.

**BOWL TIE-INS:** The SEC has tie-ins with nine games during the 2011-12 bowl season:

Franklin American Music City Bow	INashville, Tenn.
AutoZone Liberty Bowl	
Chick-fil-A Bowl	
Outback Bowl	Tampa, Fla.
Capital One Bowl	Orlando, Fla.
Gator Bowl	
Allstate Sugar Bowl	New Orleans, La.
AT&T Cotton Bowl	Arlington, Texas
Birmingham Bowl	Birmingham, Ala.

UP NEXT: The Gamecocks play the third game of their four-game homestand and stay in conference as the defending national champion Auburn Tigers (2-1, 1-0 SEC) come to Columbia for the first time since the 2006 season. Auburn holds an 8-1-1 advantage in the alltime series between the two squads, including a pair of wins over the Gamecocks last season - 35-27 in Auburn on Sept. 25, and 56-17 in Atlanta in the SEC Championship Game on Dec. 4. Auburn has already lost once this season in the Palmetto State, as they dropped a 38-24 decision at Clemson on Sept. 17.

# SOUTH CAROLINA GAME NOTES VS. VANDERBILT ALSHONJEFFERY1.COM



## South Carolina Career Receiving Leaders

	RECEPTIONS		
	No.	PLAYER	YEARS
and the second second	1.	Kenny McKinley	
	2.	Sterling Sharpe	1983, 1985
	3. 4.	Zola Davis Robert Brooks	1995-98 1988-9 <sup>-</sup>
	4. 5.	Jermale Kelly	1988-9 1997-00
Y States	5. 6.	Fred Zeigler	1997-00
	U.	Alshon Jeffery	
	8.	Sidney Rice	2005-06
	9.	Cory Boyd	2003-07
	10.	Stanley Pritchett	1992-95
	RECE	IVING YARDS	
	No.	PLAYER	YEARS
	1.	Kenny McKinley	
	2.	Sterling Sharpe	1983-87
	3.	Alshon Jeffery	/ 2009-1
GARME IN /	4.	Zola Davis	1995-98
	5.	Sidney Rice	2005-06
	6.	Robert Brooks	1988-9
	7.	Jermale Kelly	1997-00
State of the state	8.	Philip Logan	1974-7
	9. 10.	Fred Zeigler Troy Williamson	1967-6 2002-0
State of the second sec	IU.	IfOy Williamson	∠UU∠-u
		YARD RECEIVING	
and the second se	No.	PLAYER	YEARS
	1.	Sidney Rice	2005-0
A CARLER AND A CARLE	3.	Alshon Jeffery Sterling Sharpe	2009-1 1983-8
A CONTRACTOR OF THE OWNER OWNER OF THE OWNER OWNE	U.	Oloring Ond. Po	1000 -
The fair of the second s	I		
	I		
A second second	i		
A state of the sta	i		
	-/- C		
A. Jeffery Year GP/GS Rec Yo	<b>'S SI</b> ds		Long
	<b>us</b> 63	16.6 6	80
2010 14/14 88 151	17	17.2 9	72
	12	17.7 1	25
Total 30/23 146 249	12	17.1 16	80

			IVING TOUCHDO		
-		-		-	TD
					23
,		2.			19
					19
			, ,		19
		5.			17
					17
					16
2005-06				1974-77	15
2003-07	117	9.	Toby Cates	1991-94	13
1992-95	116		Monty Means	1992-95	13
			Troy Williamson	2002-04	13
YEARS	YDS	YARD	S PER RECEPTIO	N	
2005-08	2,781	(Min.	75 receptions)		
1983-87	2,497	No.	PLAYER	YEARS	YDS
2009-11		1.	Philip Logan	1974-77	19.6
1995-98	2,354	2.	Eddie Miller	1988-91	19.3
2005-06	2,233		Troy Williamson	2002-04	19.3
1988-91	2,211	4.	Ira Hillary	1981-84	17.4
1997-00		5.		1984-87	17.1
1974-77	2,063	-		2009-11	17.1
1967-69	1,876	7.	Jim Mitchell	1969-71	16.4
	,		• · · · · · · · • • · • • · • · • · • ·		16.2
LOOL O.	.,	-			16.1
GAMES					15.7
YEARS	GMS	10.	oldilog filoo	2000 00	10
2005-06	11	CONS	SECUTIVE GAMES		
2009-11	11				
1983-87	10	No.	PLAYER	YEARS	GMS
		1.	Kenny McKinley	-	43
					34
					34
		4.	Ryan Brewer	2000-02	31
			Alshon Jeffery	2009-11	26
	1995-98 1988-91 1997-00 1967-69 2009-11 2005-06 2003-07 1992-95 <b>YEARS</b> 2005-08 1983-87 2009-11 1995-98 2005-06 1988-91 1997-00 1974-77 1967-69 2002-04 <b>GAMES</b> <b>YEARS</b> 2005-06 2009-11	2005-08         207           983, 1985-87         169           1995-98         164           1988-91         156           1997-00         153           1967-69         146           2009-11         146           2005-06         142           2003-07         117           1992-95         116           YEARS         YDS           2005-08         2,781           1983-87         2,497           2009-11         2,492           1995-98         2,354           2005-06         2,233           1988-91         2,211           1997-00         2,181           1974-77         2,063           1967-69         1,876           2002-04         1,754           GAMES         YEARS           YEARS         GMS           2005-06         11           2009-11         11	2005-08         207         1.           983, 1985-87         169         2.           1995-98         164         1           1988-91         156         1           1997-00         153         5.           1967-69         146         7.           2009-11         146         7.           2003-07         117         9.           1992-95         116         7.           2005-08         2,781         (Min.           1983-87         2,497         1.           2005-06         2,233         1.           1995-98         2,354         2.           2005-06         2,233         1.           1997-00         2,181         5.           1974-77         2,063         7.           2002-04         1,754         9.           GAMES         YEARS         GMS           2005-06         11         10.           YEARS         GMS         2005-06           2005-06         11         10.           11         1983-87         10	2005-08       207       1. Sidney Rice         983, 1985-87       169       2. Robert Brooks         1995-98       164       Jermale Kelly         1988-91       156       Jermale Kelly         1997-00       153       5. Sterling Sharpe         2009-11       146       7. Alshon Jeffery         2005-06       142       8. Philip Logan         2003-07       117       9. Toby Cates         1992-95       116       Monty Means         2005-08       2,781       (Min. 75 receptions)         1983-87       2,497       No. PLAYER         2005-06       2,233       Troy Williamson         1985-91       2,211       4. Ira Hillary         1997-00       2,181       5. Danny Smith         1974-77       2,063       Troy Williamson         1987-91       2,211       4. Ira Hillary         1997-00       2,181       5. Danny Smith         1974-77       2,063       Toby Cates         1967-69       1,876       7. Jim Mitchell         2002-04       1,754       8. Brian Scott         9. Toby Cates       10. Sidney Rice         YEARS       GMS         2009-11       11	2005-08       207       1. Sidney Rice       2005-06         983, 1985-87       169       2. Robert Brooks       1988-91         1995-98       164       Jermale Kelly       1997-00         1988-91       156       Jermale Kelly       1997-00         1987-69       146       Zola Davis       1995-98         2009-11       146       Zola Davis       1995-98         2009-11       146       Philip Logan       1974-77         2003-07       117       9. Toby Cates       1991-94         1992-95       116       Monty Means       1992-95         1083-87       2,497       YARDS PER RECEPTION       (Min. 75 receptions)         2005-06       2,233       Troy Williamson       2002-04         1988-91       2,211       Philip Logan       1974-77         1995-98       2,354       Zedide Miller       1988-91         2005-06       2,233       Troy Williamson       2002-04         1988-91       2,211       4. Ira Hillary       1981-84         1997-00       2,181       5. Danny Smith       1984-87         1974-77       2,063       Toby Cates       1991-94         1967-69       1,876       T. Jim Mitche

	A. Jeffery's Statistics										
r	GP/GS	Rec	Ýds	Avg	TD	Long					
9	13/7	46	763	16.6	6	80					
0	14/14	88	1517	17.2	9	72					
1	3/2	12	212	17.7	1	25					
al	30/23	146	2492	17.1	16	80					

A. Jeffery's Single	-Game Highs
Receptions9, twice: Vanderbi	ilt & Florida State, 2010
Yards Receiving	192, Auburn, 2010
Long Reception	80, Arkansas, 2009
Touchdown Receptions	3, Kentucky, 2009
100-Yard Receiving Games	

## A. Jeffery's Game-by-Game

2009					2010					2011				
Date	Opponent	Rec	Yds	TD	Date	Opponent	Rec	Yds	TD	Date	Opponent	Rec	Yds	TD
09/03	at NC State	1	5	0	09/02	vs So. Miss	7	106	0	09/03	East Carolina	5	92	0
09/12	at Georgia	0	0	0	09/11	vs Georgia	7	103	0	09/10	at Georgia	5	85	1
09/19	vs Florida Atla	ntic 2	24	0	09/18	vs Furman	5	97	0	09/17	vs Navy	2	35	0
09/24	vs Ole Miss	0	0	0	09/25	at Auburn	8	192	2	09/24	vs Vanderbilt			
10/03	vs SC State	2	32	1	10/09	vs Alabama	7	127	2	10/01	vs Auburn			
10/10	vs Kentucky	7	138	3	10/16	at Kentucky	6	65	1	10/08	vs Kentucky			
10/17	at Alabama	4	83	0	10/23	at Vanderbilt	9	158	1	10/15	at Miss. State			
10/24	vs Vanderbilt	8	161	1	10/30	vs Tennessee	3	87	1	10/29	at Tennessee			
10/31	at Tennessee	4	54	0	11/06	vs Arkansas	7	99	0	11/05	at Arkansas			
11/07	at Arkansas	5	116	1	11/13	at Florida	6	53	0	11/12	vs Florida			
11/14	vs Florida	6	57	0	11/20	vs Troy	5	123	0	11/19	vs The Citadel			
11/28	vs Clemson	4	65	0	11/27	at Clemson	5	141	1	11/26	vs Clemson			
01/02	Connecticut	3	28	0	12/04	Auburn	4	36	1	2010	TOTALS	12	212	1
	(Papajohns.co	m Bowl	)			(SEC Champio	onship)							
2009 1	TOTALS	46	763	6	12/31	Florida State	9	130	0					
						(Chick-fil-A Bo	owl)							
					2010	TOTALS	88	1517	9	I				

#### ✓ 2011 Watch Lists: Biletnikoff Walter Camp Maxwell Award

- ✓ Playboy Preseason All-American
- ✔ Phil Steele Preseason All-American
- ✓ Sporting News SEC Preseason "Most Thrilling"
- ✓ Sports Illustrated Cover (8/15/11)
- ✓ 2010 Biletnikoff Finalist
- ✓ 2010 First-team All-American by AFCA, FWAA, Phil Steele and ESPN.com
- ✓ 2010 Second-team All-American by Walter Camp, Sports Illustrated, AP and CollegeFootballNews.com

## SOUTH CAROLINA GAME NOTES VS. VANDERBILT MARCUSLATTIMORE21.COM



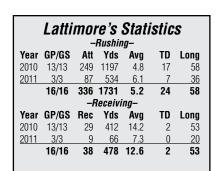
## South Carolina Career Rushing Leaders

## RUSHING YARDS


No.	PLAYER	YEARS	YDS
1.	George Rogers	1977-80	5,204
2.	Brandon Bennett	1991-94	3,055
3.	Harold Green	1986-89	3,005
4.	Steve Wadiak	1948-51	2,878
5.	Thomas Dendey	1982-85	2,767
6.	Johnnie Wright	1977-81	2,589
7.	Jay Lynn Hodgin	1972-74	2,478
8.	Kevin Long	1973-76	2,372
9.	Clarence Williams	1974-76	2,311
10.	Cory Boyd	2003-07	2,267
11.	Warren Muir	1967-69	2,234
12.	Mike Davis	2005-08	2,231
13.	Derek Watson	1999-01	2,078
14.	Kent Hagood	1981-85	2,014
15.	Bishop Strickland	1947-50	1,965
16.	Duce Staley	1995-96	1,852
	Andrew Pinnock	1999-02	1,852
18.	Rob DeBoer	1990-93	1,810
19.	Marcus Lattimore		1,731
20.	Mike Davis	2005-07	1,658
21.	Spencer Clark	1976-79	1,652
22.	Mike Dingle	1988-90	1,634
23.	Troy Hambrick	1996-98	1,586
24.	Jeff Grantz	1972-75	1,577
25.	Alex Hawkins	1956-58	1,490
26.	Mike Caskey	1952-55	1,276
27.	Daccus Turman	2002-05	1,255
28.	King Dixon	1956-58	1,250
29.	Steve Dorsey	1976-79	1,216
30.	Stanley Pritchett	1992-95	1,178

RUSHING ATTEMPTS								
No.	PLAYER	YEARS	ATT					
1.	George Rogers	1977-80	954					
2.	Harold Green	1986-89	702					
3.	Brandon Bennett	1991-94	681					
4.	Johnnie Wright	1977-81	552					
5.	Steve Wadiak	1948-51	543					
6.	Warren Muir	1967-69	523					
	Mike Davis	2005-08	523					
8.	Jay Lynn Hodgin	1972-74	515					
9.	Thomas Dendy	1982-85	494					
10.	Cory Boyd	2003-07	464					
	336							
RUSHING TOUCHDOWNS No. Player years TDS								

No.	PLAYER	YEARS	TDS
1.	George Rogers	1977-80	31
	Harold Green	1986-89	31
3.	Brandon Bennett	1991-94	27
	Andrew Pinnock	1999-02	27
5.	Jeff Grantz	1973-75	26
6.	Marcus Lattimor	e 2010-11	24
7.	Cory Boyd	2003-07	23
8.	Jay Lynn Hodgin	1972-74	22
9.	Mike Davis	2005-08	19
10.	Thomas Dendy	1982-85	18
	Mike Dingle	1988-90	18



Lattimore's Single-Game Highs
Carries 40, (school record), Florida, 2010
Yards Rushing246, Navy, 2011
Long Rush58, Troy, 2010
TDs Rushing
East Carolina & Navy, 2011
Receptions5, Clemson 2010
Yards Receiving133, Kentucky, 2010
Long Reception 53, Florida State, 2010
TDs Receiving1, Alabama & Kentucky, 2010
TDs Scored
100+-Yard Rushing Games7



## ✓ 2011 Watch Lists:

Walter Camp, Maxwell, Doak Walker

- ✓ Sporting News Preseason All-American
- ✓ Sporting News SEC Preseason Player of the Year
- ✓ Sporting News Doak Walker Preseason Favorite
- ✓ 2010 National Freshman of the Year
- ✓ 2010 SEC Freshman of the Year
- ✓ 2010 First-team All-SEC

## Lattimore's Game-by-Game

2010					2011				
Date	Opponent	Att	Yds	TD	Date	Opponent	Att	Yds	TD
09/02	vs So. Miss	14	54	2	09/03	East Carolina	23	112	3
09/11	vs Georgia	37	182	2	09/10	at Georgia	27	176	1
09/18	vs Furman	19	97	1	09/17	vs Navy	37	246	3
09/25	at Auburn	14	33	1	09/24	vs Vanderbilt			
10/09	vs Alabama	23	93	2	10/01	vs Auburn			
10/16	at Kentucky	15	79	2	10/08	vs Kentucky			
10/23	at Vanderbilt	-	-DNP-		10/15	at Miss. State			
10/30	vs Tennessee	29	184	1	10/29	at Tennessee			
11/06	vs Arkansas	11	30	0	11/05	at Arkansas			
11/13	at Florida	40	212	3	11/12	vs Florida			
11/20	vs Troy	7	102	3	11/19	vs The Citadel			
11/27	at Clemson	23	48	0	11/26	vs Clemson			
12/04	vs Auburn	16	84	0	2011 1	OTALS	87	534	7
(SEC Championship)									
12/31	vs Florida State	1	-1	0					
	(Chick-fil-A Boy	vI)							
2010 1	TOTALS	249	1197	17	I				

## SOUTH CAROLINA GAME NOTES VS. VANDERBILT DEPTH CHART



			l	Offe	ens	se	
WR	OR	1 11 6	Alshon Jeffery Lamar Scruggs DeAngelo Smith	6-4 6-3 6-0	229 218 193	JR-2L SO-1L SO-SQ	St. Matthews, S.C. Jacksonville Beach, Fla. Kingsland, Ga.
WR		9 23	Ace Sanders Bruce Ellington	5-7 5-9	175 197	SO-1L FR-RS	Bradenton, Fla. Moncks Corner, S.C.
WR		4 10	Jason Barnes Nick Jones	6-4 5-9	214 188	SR-3L FR-RS	Charlotte, N.C. Moore, S.C.
LT		68 76	Kyle Nunn Mike Matulis	6-6 6-5	295 274	SR-3L FR-HS	Sumter, S.C. Boynton Beach, Fla.
LG		50 70	A.J. Cann Kyle Harris	6-3 6-3	299 273	FR-RS FR-HS	Bamberg, S.C. Silver Creek, Ga.
С		55 61	T.J. Johnson Travis Ford	6-5 6-3	316 278	JR-2L SO-SQ	Aynor, S.C. Fork, S.C.
RG		60 67	Terrence Campbell Ronald Patrick	6-3 6-1	295 302	SR-2L SO-SQ	Austell, Ga. Cocoa, Fla.
RT		73 78	Rokevious Watkins Cody Gibson	6-4 6-6	340 284	SR-1L FR-RS	Fairburn, Ga. Tallahassee, Fla.
TE		87 81	Justice Cunningham Rory Anderson	6-3 6-5	265 207	JR-2L FR-HS	Pageland, S.C. Powder Springs, Ga.
QB		5 14	Stephen Garcia Connor Shaw	6-2 6-1	232 204	SR-3L SO-1L	Lutz, Fla. Flowery Branch, Ga.
FB		46 48	Dalton Wilson Matt Coffee	6-0 5-11	227 230	JR-2L SO-1L	Williston, S.C. Mary Esther, Fla.
ТВ	OR	21 31 28 22	Marcus Lattimore Kenny Miles Eric Baker Brandon Wilds	6-0 5-10 6-0 6-1	232 193 208 223	SO-1L JR-2L JR-2L FR-HS	Duncan, S.C. Lawrenceville, Ga. Jacksonville, Fla. Blythewood, S.C.

		l	Def	ens	se	
DE	98	Devin Taylor	6-7	260	JR-2L	Beaufort, S.C.
	90	Chaz Sutton	6-4	250	SO-1L	Savannah, Ga.
	92	Byron McKnight	6-5	235	SR-3L	Laurinburg, N.C.
DT	42	Travian Robertson	6-4	303	SR-3L	Laurinburg, N.C.
	70	Byron Jerideau	6-1	319	JR-1L	Green Pond, S.C.
DT	57	Aldrick Fordham	6-3	274	JR-2L	Jamestown, S.C.
	99	Kelcy Quarles	6-4	271	FR-PG	Hodges, S.C.
DE	6	Melvin Ingram	6-2	276	SR-3L	Hamlet, N.C.
	7	Jadeveon Clowney	6-6	254	FR-HS	Rock Hill, S.C.
MLB	54	Shaq Wilson	5-11	223	JR-2L	Jacksonville, Fla.
	45	Rodney Paulk	6-0	242	SR-3L	Columbia, S.C.
	43	Qua Gilchrist	6-1	244	JR-SQ	Abbeville, S.C.
WLB	32	Reginald Bowens	6-2	248	JR-1L	Holly Springs, N.C.
	24	Quin Smith	6-1	238	JR-2L	Lenoir, N.C.
SPUR	26	Antonio Allen	6-2	202	SR-2L	Ocala, Fla.
	33	Damario Jeffery	6-3	237	JR-2L	Columbia, S.C.
СВ	5	Stephon Gilmore	6-1	193	JR-2L	Rock Hill, S.C.
	27	Victor Hampton	5-10	187	FR-RS	Darlington, S.C.
	1	Ahmad Christian	5-10	182	FR-HS	Jacksonville, Fla.
<b>SS</b>	21	DeVonte Holloman	6-2	232	JR-2L	Charlotte, N.C.
	9	Sharrod Golightly	5-10	185	FR-RS	Decatur, Ga.
	30	Corey Addison	6-0	204	S0-1L	Jacksonville, Fla.
FS	36	D.J. Swearinger	5-10	208	JR-2L	Greenwood, S.C.
	15	Jimmy Legree	5-11	185	SO-1L	Beaufort, S.C.
	25	Kadetrix Marcus	6-1	183	FR-HS	Stone Mountain, Ga.
<b>CB</b> <sub>or</sub>	12	C.C. Whitlock	5-10	178	SR-3L	Chester, S.C.
	39	Marty Markett	5-10	162	SR-1L	York, S.C.

Specia	alists
--------	--------

						•••••						
КО	<ul><li>18 Jay Wooten</li><li>81 Adam Yates</li></ul>			SR-1L JR-1L	Laurinburg, N.C. Sparks, Md.	KR		Bruce Ellington Stephon Gilmore	5-9 6-1	197 193	FR-RS JR-2L	Moncks Corner, S.C. Rock Hill, S.C.
РК	<ul><li>18 Jay Wooten</li><li>81 Adam Yates</li></ul>			SR-1L JR-1L	Laurinburg, N.C. Sparks, Md.	PR	5	Ace Sanders Stephon Gilmore	5-7 6-1 5-9	175 193 197	SO-1L JR-2L FR-RS	Bradenton, Fla. Rock Hill, S.C. Moncks Corner, S.C.
Р	<ul><li>49 Joey Scribner-How</li><li>85 Patrick Fish</li></ul>			SR-SQ FR-RS	Irmo, S.C. Shelby, N.C.	LS	51	Bruce Ellington Walker Inabinet	5-10	199	JR-1L	Columbia, S.C.
Η	<ol> <li>Seth Strickland</li> <li>Patrick Fish</li> </ol>	6-2 5-11	194 193	JR-1L FR-RS	Laurens, S.C. Shelby, N.C.		62	Davis Moore	6-0	216	SO-SQ	Buford, Ga.

## SOUTH CAROLINA GAME NOTES VS. VANDERBILT ALPHABETICAL ROSTER



-		//EI 11///BE11					
No.Name		) Hometown (High/Last School)	No.Name				Hometown (High/Last School)
30 Corey Addison		Jacksonville, Fla. (Andrew Jackson)	8 Shamier Jeffery				St. Matthews, S.C. (Calhoun County)
26 Antonio Allen	SPR 6-2 202 SR-2L		70 Byron Jerideau	DI 6-	-1 319	JR-1L	Green Pond, S.C.
01 Dory Andorson	TE 6-5 207 FR-HS	(Trinity Catholic/Fork Union) Powder Springs, Ga. (McEachern)	55 T.J. Johnson	00 6	5 216	JR-2L	(Colleton County/Fort Scott CC)
81 Rory Anderson 47 Landon Ard	P/K 5-10 175 FR-HS	Rock Hill, S.C. (South Pointe)	10 Nick Jones			FR-RS	Aynor, S.C. (Aynor) Moore, S.C. (Byrnes)
3 Akeem Auguste	CB 5-10 182 SR-3L		21 Marcus Lattimore			S0-1L	Duncan, S.C. (Byrnes)
5 ARGOIN AUgusto	0D J-10 102 JH-JL	(Chaminade-Madonna/Fork Union)	15 Jimmy Legree			S0-1L	Beaufort, S.C. (Beaufort)
28 Eric Baker	TB 6-0 208 JR-2L	Jacksonville, Fla. (White/Fork Union)	86 Blair Lowery			JR-SQ	Irmo, S.C. (Dutch Fork)
43 Jacob Baker	TB 5-9 191 JR-1L		25 Kadetrix Marcus			FR-HS	Stone Mountain, Ga. (Stephenson)
io buoob bunoi		(Thomas Heyward Academy)	39 Marty Markett			SR-1L	York, S.C. (York)
4 Jason Barnes	WR 6-4 214 SR-3L	Charlotte, N.C. (Independence)	8 Martay Mattox			FR-HS	Athens, Ga. (Clarke Central)
34 Joshua Blue	TB 5-6 178 FR-HS		76 Mike Matulis			FR-HS	Boynton Beach, Fla. (Park Vista)
32 Reginald Bowens	LB 6-2 248 JR-1L	Holly Springs, N.C. (Garner)	19 Tanner McEvoy			FR-HS	Hillsdale, N.J. (Bergen Catholic)
16 Payton Brady	TE 6-3 226 JR-SQ		92 Byron McKnight	DE 6-	-5 235	SR-3L	Laurinburg, N.C. (Scotland County)
		Charleston Southern/Campbell)	41 Connor McLaurin	FB 6-	-0 227	FR-RS	Raleigh, N.C. (Garner)
80 K.J. Brent	WR 6-3 180 FR-HS	Waxhaw, N.C. (Marvin Ridge)	31 Kenny Miles	TB 5-	10 193	JR-2L	Lawrenceville, Ga. (Brookwood)
74 Kaleb Broome	OG 6-6 326 JR-TR	Aiken, S.C. (Aiken/Georgia Military)	82 D.L. Moore	WR 6-			Bowling Green, Ky. (Bowling Green)
83 Zach Broome	WR 6-2 201 FR-TR	Richmond Hill, Ga. (Richmond Hill/	62 Davis Moore	LS 6-	-0 216	SO-SQ	Buford, Ga. (Mill Creek/Emory & Henr
		Armstrong Atlantic State)	20 Edward Muldrow			FR-HS	Snellville, Ga. (South Gwinnett)
3 Damiere Byrd	WR 5-9 161 FR-HS		68 Kyle Nunn			SR-3L	Sumter, S.C. (Sumter)
40 Billy Byrne	FB 5-11 235 SO-SQ		31 Matt O'Brien			SO-SQ	New Milford, N.J. (Bergen Catholic)
60 Terrence Campbell	OG 6-3 296 SR-2L		88 Drew Owens			FR-HS	Charlotte, N.C. (Ardrey Kell)
50 A.J. Cann	OG 6-3 299 FR-RS	Bamberg, S.C. (Bamberg-Ehrhardt)	67 Ronald Patrick			SO-SQ	Cocoa, Fla. (Cocoa)
7 Shon Carson	TB 5-8 190 FR-HS		45 Rodney Paulk			SR-3L	Columbia, S.C. (Richland Northeast)
1 Ahmad Christian	CB 5-10 182 FR-HS	· · · · · · · · · · · · · · · · · · ·	99 Kelcy Quarles			FR-PG	Hodges, S.C. (Greenwood/Fork Union
12 Andrew Clifford	QB 6-2 212 SO-SQ		48 Marcquis Roberts			FR-HS	Powder Springs, Ga. (McEachern)
7 Jadeveon Clowney	DE 6-6 254 FR-HS		42 Travian Robertson			SR-3L	Laurinburg, N.C. (Scotland County)
48 Matt Coffee	FB 5-11 230 SO-1L	, , , , , , , , , , , , , , , , , , , ,	94 Corey Robinson			FR-RS	Havelock, N.C. (Havelock)
<ul><li>18 Cedrick Cooper</li><li>58 Ryland Culbertson</li></ul>	LB 6-2 207 FR-HS OG 6-4 252 FR-RS		51 Kenny Robinson 4 Sheldon Royster			FR-HS FR-HS	Hilton Head Island, S.C. (Hilton Head)
87 Justice Cunninghan		Pageland, S.C. (Central)	9 Ace Sanders			S0-1L	Woodbridge, N.J. (St. Peter's Prep) Brandenton, Fla. (Manatee)
72 Kenny Davis	OG 6-3 318 JR-1L	Newberry, S.C. (Newberry)	10 Cadarious Sanders			FR-RS	LaGrange, Ga. (Troup County)
44 Gerald Dixon	DE 6-2 271 FR-HS		49 Joey Scribner-Howard			SR-SQ	Irmo, S.C.
95 Gerald Dixon Jr.	DT 6-3 311 FR-HS			1710	0 210		(Dutch Fork/Carson-Newman)
52 Phillip Dukes	DT 6-3 300 FR-HS		11 Lamar Scruggs	WR 6-	3 218	S0-1L	Jacksonville Beach, Fla. (Fletcher)
23 Bruce Ellington	WR 5-9 197 FR-RS	Moncks Corner, S.C. (Berkeley)	14 Connor Shaw			S0-1L	Flowery Branch, Ga. (Flowery Branch)
85 Patrick Fish	P 5-11 193 FR-RS		71 Brandon Shell	OT 6-	6 322	FR-HS	Goose Creek, S.C. (Goose Creek)
61 Travis Ford	OC 6-3 278 SO-SQ		89 Corey Simmons	TE 6-	4 260	FR-RS	Lawrenceville, Ga. (Greater Atlanta Christia
57 Aldrick Fordham	DT 6-3 274 JR-2L	Jamestown, S.C. (Timberland)	6 DeAngelo Smith	WR 6-	0 193	SO-SQ	Kingsland, Ga. (Camden County)
85 Riley Gallaher	WR 6-1 175 FR-HS		24 Quin Smith				Lenoir, N.C. (Hibriten)
5 Stephen Garcia	QB 6-2 232 SR-3L		75 Will Sport	OG 6-	5 282	FR-HS	Milton, Fla. (Pace)
78 Cody Gibson	OT 6-6 284 FR-RS		13 Seth Strickland			JR-1L	Laurens, S.C. (Laurens)
43 Qua Gilchrist	LB 6-1 244 JR-SQ		97 J.T. Surratt			FR-RS	Winston-Salem, N.C. (Parkland)
5 Stephon Gilmore	CB 6-1 193 JR-2L	Rock Hill, S.C. (South Pointe)	90 Chaz Sutton			S0-1L	Savannah, Ga. (Jenkins/Fork Union)
9 Sharrod Golightly	SS 5-10 185 FR-RS		36 D.J. Swearinger			JR-2L	Greenwood, S.C. (Greenwood)
93 Deon Green	DT 6-3 266 FR-HS	, , , , , ,	98 Devin Taylor			JR-2L	Beaufort, S.C. (Beaufort)
29 Chaun Gresham		Auburn, Ga. (Apalachee)	17 Dylan Thompson			FR-RS	Boiling Springs, S.C. (Boiling Springs
15 Austin Hails		Collinsville, III. (Collinsville)	73 Rokevious Watkins	OT 6-	4 340	SR-1L	Fairburn, Ga.
96 Jamal Hall	DE 6-2 216 SO-IR	Lodson, S.C. (Fort Dorchester/					(Creekside/Georgia Military)
07 Mintor Harry		Brevard College)	17 Angelo Watley			FR-HS	Lawrenceville, Ga. (Peachtree Ridge)
27 Victor Hampton	CB 5-10 187 FR-RS		12 C.C. Whitlock			SR-3L	Chester, S.C. (Chester)
59 Coleman Harley	LS 6-2 265 FR-HS		22 Brandon Wilds			FR-HS	Blythewood, S.C. (Blythewood)
70 Kyle Harris	OG 6-3 273 FR-HS		11 Brison Williams	rð 9-	10 206	FR-PG	Warner Robins, Ga.
34 Mason Harris	DE 6-3 208 FR-HS	5 1 7 7 5 7	84 Mike Williamson	D¢	1 100	CU ID	(Northside/Fork Union) Norway, S.C. (Orangeburg Prep/
35 Ben Harvey	CB 5-9 176 FR-HS	Columbia, Md. (Our Lady of Good Counsel)	04 IVINE WIIIIdIIISOII	г 0-	·i iŏŏ	30-1K	Columbia University)
24 Josh Hinch	TR 5_7 122 CD CO	Knoxville, Tenn. (Austin-East/	46 Dalton Wilson	FR 6	.0 227	JR-2L	Williston, S.C. (Williston-Elko)
	אפרופ פטו ז-פ עו	MidAmerica Nazarene)	54 Shaq Wilson			JR-2L JR-2L	Jacksonville, Fla. (First Coast)
21 DeVonte Holloman	SPR 6-2 232 JR-2L	Charlotte, N.C. (South Pointe)	40 Josh Woods				Spartanburg, S.C. (Gaffney/
91 Walker Inabinet	LS 5-10 199 JR-1L	Columbia, S.C. (Hammond School)		10 0-	10 100	00-III	South Carolina State)
6 Melvin Ingram	DE 6-2 276 SR-3L		18 Jay Wooten	Р/К 6-	.3 204	SR-1L	Laurinburg, N.C. (Scotland County/UNC)
1 Alshon Jeffery	WR 6-4 229 JR-2L		81 Adam Yates			JR-1L	
33 Damario Jeffery		Columbia, S.C. (Columbia)			. 210	UN IL	
	12 00 101 UN 21		1				

## SOUTH CAROLINA GAME NOTES VS. VANDERBILT NUMERICAL ROSTER



	-					NUMERIC
No	Name	Pos.	Ht.	Wt.	YrExp	Hometown (High/Last School)
1	Alshon Jeffery	WR	6-4	229	JR-2L	St. Matthews, S.C. (Calhoun County)
1	Ahmad Christian	CB	5-10	182	FR-HS	Jacksonville, Fla. (Trinity Christian)
3	Akeem Auguste	CB	5-10	182	SR-3L	Hollywood, Fla.
						(Chaminade-Madonna/Fork Union)
3	Damiere Byrd	WR	5-9	161	FR-HS	Sicklerville, N.J. (Timber Creek)
	Jason Barnes	WR	6-4	214	SR-3L	Charlotte, N.C. (Independence)
4	Sheldon Royster	FS	5-11	187	FR-HS	Woodbridge, N.J. (St. Peter's Prep)
5	Stephen Garcia	QB	6-2	232	SR-3L	Lutz, Fla. (Jefferson)
5	Stephon Gilmore	СВ	6-1	193	JR-2L	Rock Hill, S.C. (South Pointe)
6	Melvin Ingram	DE	6-2	276	SR-3L	Hamlet, N.C. (Richmond County)
6	DeAngelo Smith	WR	6-0	193	SO-SQ	Kingsland, Ga. (Camden County)
7		DE	6-6	254	FR-HS	Rock Hill, S.C. (South Pointe)
7	Shon Carson	TB	5-8	190	FR-HS	Scranton, S.C. (Lake City)
8	Martay Mattox	СВ	6-1	192	FR-HS	Athens, Ga. (Clarke Central)
8	Shamier Jeffery	WR	6-1	208	FR-HS	St. Matthews, S.C. (Calhoun County)
9	Ace Sanders	WR	5-7	175	S0-1L	Brandenton, Fla. (Manatee)
9	Sharrod Golightly	SS	5-10	185	FR-RS	Decatur, Ga. (Southwest DeKalb)
10	Nick Jones	WR	5-9	188	FR-RS	Moore, S.C. (Byrnes)
10	Cadarious Sanders	СВ	6-0	184	FR-RS	LaGrange, Ga. (Troup County)
11	Lamar Scruggs	WR	6-3	218	S0-1L	Jacksonville Beach, Fla. (Fletcher)
11	Brison Williams	FS	5-10	206	FR-PG	Warner Robins, Ga.
						(Northside/Fork Union)
12	C.C. Whitlock	СВ	5-10	178	SR-3L	Chester, S.C. (Chester)
12	Andrew Clifford	QB	6-2	212	SO-SQ	Tampa, Fla. (Wharton)
13	Seth Strickland	QB	6-2	194	JR-1L	Laurens, S.C. (Laurens)
14	Connor Shaw	QB	6-1	204	S0-1L	Flowery Branch, Ga. (Flowery Branch)
15	Jimmy Legree	FS	5-11	185	S0-1L	Beaufort, S.C. (Beaufort)
15	Austin Hails	QB	6-2	215	FR-HS	Collinsville, III. (Collinsville)
16	Payton Brady	TE	6-3	226	JR-SQ	Lincolnton, N.C. (East Lincoln/
						Charleston Southern/Campbell)
17	Dylan Thompson	QB	6-3	213	FR-RS	Boiling Springs, S.C. (Boiling Springs)
17	Angelo Watley	LB	5-1	225	FR-HS	Lawrenceville, Ga. (Peachtree Ridge)
18	Jay Wooten	P/K	6-3	204	SR-1L	Laurinburg, N.C. (Scotland County/UNC)
18	Cedrick Cooper	LB	6-2	207	FR-HS	Lithonia, Ga. (Lithonia)
19	Tanner McEvoy	QB	6-6	207	FR-HS	Hillsdale, N.J. (Bergen Catholic)
20	Edward Muldrow	LB	6-3	190	FR-HS	Snellville, Ga. (South Gwinnett)
21	DeVonte Holloman	SPR	6-2	232	JR-2L	Charlotte, N.C. (South Pointe)
21	Marcus Lattimore	TB	6-0	232	S0-1L	Duncan, S.C. (Byrnes)
22	Brandon Wilds	TB	6-1	223	FR-HS	Blythewood, S.C. (Blythewood)
23	Bruce Ellington	WR	5-9	197	FR-RS	Moncks Corner, S.C. (Berkeley)
24	Quin Smith	LB	6-1	238	JR-2L	Lenoir, N.C. (Hibriten)
24	Josh Hinch	TB	5-7	183	SR-SQ	Knoxville, Tenn. (Austin-East/
						MidAmerica Nazarene)
25	Kadetrix Marcus	FS	6-1	183	FR-HS	Stone Mountain, Ga. (Stephenson)
26	Antonio Allen	SPR	6-2	202	SR-2L	Ocala, Fla.
						(Trinity Catholic/Fork Union)
27	Victor Hampton	CB	5-10	187	FR-RS	Darlington, S.C. (Darlington)
28	Eric Baker	TB	6-0	208	JR-2L	Jacksonville, Fla. (White/Fork Union)
29	Chaun Gresham	LB	6-2	265		Auburn, Ga. (Apalachee)
30	Corey Addison	SS	6-0	204	SO-1L	Jacksonville, Fla. (Andrew Jackson)
31	Kenny Miles	TB	5-10	193	JR-2L	Lawrenceville, Ga. (Brookwood)
31	Matt O'Brien	SPR	6-0	188	SO-SQ	New Milford, N.J. (Bergen Catholic)
32	Reginald Bowens	LB	6-2	248	JR-1L	Holly Springs, N.C. (Garner)
33	Damario Jeffery	LB	6-3	237	JR-2L	Columbia, S.C. (Columbia)
	Mason Harris	DE	6-3	208	FR-HS	Fort Oglethorpe, Ga. (Ridgeland)
34	Joshua Blue	TB		178	FR-HS	Tatum, S.C. (Marlboro County)
35	Ben Harvey	СВ	5-9	176	FR-HS	Columbia, Md. (Our Lady of
						Good Counsel)
36	D.J. Swearinger	SS	5-10	208	JR-2L	Greenwood, S.C. (Greenwood)
00	Marty Markett	CB	5-10	162	SR-1L	York, S.C. (York)
	IVIAILY IVIAINEIL	00				
39 40	Billy Byrne		5-11	235	SO-SQ	Palm Harbor, Fla. (East Lake)
39 40	,	FB	5-11		SO-SQ SO-TR	Palm Harbor, Fla. (East Lake) Spartanburg, S.C. (Gaffney/ South Carolina State)

	nuoren					
No	.Name	Pos.	Ht.	Wt.	YrExp	Hometown (High/Last School)
41	Connor McLaurin	FB		227	-	Raleigh, N.C. (Garner)
42	Travian Robertson	DT	6-4	303	SR-3L	Laurinburg, N.C. (Scotland County)
43	Qua Gilchrist	LB	6-1	244	JR-SQ	Abbeville, S.C. (Abbeville/Butler Co. CC)
43	Jacob Baker	ΤB	5-9	191	JR-1L	Ridgeland, S.C.
						(Thomas Heyward Academy)
44	Gerald Dixon	DE	6-2	271	FR-HS	Rock Hill, S.C. (South Pointe)
45	Rodney Paulk	LB	6-0	242	SR-3L	Columbia, S.C. (Richland Northeast)
46	Dalton Wilson	FB	6-0	227	JR-2L	Williston, S.C. (Williston-Elko)
47	Landon Ard	P/K	5-10	175	FR-HS	Rock Hill, S.C. (South Pointe)
48	Matt Coffee	FB	5-11	230	S0-1L	Mary Esther, Fla. (Fort Walton Beach)
48	Marcquis Roberts	SPR	6-0	218	FR-HS	Powder Springs, Ga. (McEachern)
49	Joey Scribner-Howard	P/K	6-0	210	SR-SQ	Irmo, S.C.
						(Dutch Fork/Carson-Newman)
50	A.J. Cann	OG		299	FR-RS	Bamberg, S.C. (Bamberg-Ehrhardt)
51	Kenny Robinson	FS		178	FR-HS	Hilton Head Island, S.C. (Hilton Head)
52	Phillip Dukes	DT		300	FR-HS	Manning, S.C. (Manning)
	Shaq Wilson		5-11		JR-2L	Jacksonville, Fla. (First Coast)
55	T.J. Johnson	00	6-5	316	JR-2L	Aynor, S.C. (Aynor)
57	Aldrick Fordham	DT		274	JR-2L	Jamestown, S.C. (Timberland)
58	Ryland Culbertson	OG		252	FR-RS	Laurens, S.C. (Laurens Academy)
59		LS			FR-HS	Aiken, S.C. (South Aiken)
60	Terrence Campbell	OG		296	SR-2L	Austell, Ga. (South Cobb)
61	Travis Ford	00	6-3		SO-SQ	Fork, S.C. (Lake View/Coastal Carolina)
62 67	Davis Moore Ronald Patrick	LS OG		216		Buford, Ga. (Mill Creek/Emory & Henry)
	Kyle Nunn	OG		302 295	SO-SQ SR-3L	Cocoa, Fla. (Cocoa)
70	,	DT		295 319	JR-1L	Sumter, S.C. (Sumter) Green Pond, S.C.
10	Dyron Jonucau	DI	0-1	515	JII-IL	(Colleton County/Fort Scott CC)
70	Kyle Harris	OG	6-3	273	FR-HS	Silver Creek, Ga. (Pepperell)
71	Brandon Shell	OT			FR-HS	Goose Creek, S.C. (Goose Creek)
	Kenny Davis	OG		318	JR-1L	Newberry, S.C. (Newberry)
73	Rokevious Watkins	OT		340	SR-1L	Fairburn, Ga.
					-	(Creekside/Georgia Military)
74	Kaleb Broome	OG	6-6	326	JR-TR	Aiken, S.C. (Aiken/Georgia Military)
75	Will Sport	OG		282	FR-HS	Milton, Fla. (Pace)
76	Mike Matulis	0T	6-5	274	FR-HS	Boynton Beach, Fla. (Park Vista)
78	Cody Gibson	0T	6-6	284	FR-RS	Tallahassee, Fla. (Lincoln)
80	K.J. Brent	WR	6-3	180	FR-HS	Waxhaw, N.C. (Marvin Ridge)
81	Adam Yates	PK	6-1	213	JR-1L	Sparks, Md. (Hereford)
81	Rory Anderson	TE	6-5	207	FR-HS	Powder Springs, Ga. (McEachern)
	D.L. Moore		6-4		JR-2L	Bowling Green, Ky. (Bowling Green)
83	Zach Broome	WR	6-2	201	FR-TR	Richmond Hill, Ga. (Richmond Hill/
		_				Armstrong Atlantic State)
84	Mike Williamson	Р	6-1	188	SO-TR	Norway, S.C. (Orangeburg Prep/
05	Detailed, Field	P	F 44	100		Columbia University)
85	Patrick Fish	Р	5-11		FR-RS	Shelby, N.C. (Burns)
	Riley Gallaher	WR	6-1	175	FR-HS	Apex, N.C. (Garner)
86 87	,		6-0	180 265	JR-SQ	Irmo, S.C. (Dutch Fork) Pageland, S.C. (Central)
	Justice Cunningham Drew Owens	TE	6-3 6-5	265	JR-2L	
88 80		TE TE		24 I 260	FR-HS FR-RS	Charlotte, N.C. (Ardrey Kell) Lawrenceville, Ga. (Greater Atlanta Christian)
89	Chaz Sutton	DE		260	SO-1L	Savannah, Ga. (Jenkins/Fork Union)
90 91	Walker Inabinet		0-4 5-10		JR-1L	Columbia, S.C. (Hammond School)
91 92	Byron McKnight	DE	6-5		SR-3L	Laurinburg, N.C. (Scotland County)
92 93		DT		266	FR-HS	Windermere, Fla. (Olympia)
93 94		DT		350	FR-RS	Havelock, N.C. (Havelock)
<u>95</u>	Gerald Dixon Jr.	DT		311	FR-HS	Rock Hill, S.C. (Northwestern)
96	Jamal Hall	DE		216	SO-TR	Lodson, S.C. (Fort Dorchester/
		55		2.0	00 m	Brevard College)
97	J.T. Surratt	DT	6-2	297	FR-RS	Winston-Salem, N.C. (Parkland)
	Devin Taylor	DE	6-7		JR-2L	Beaufort, S.C. (Beaufort)
	Kelcy Quarles	DT	6-4		FR-PG	Hodges, S.C. (Greenwood/Fork Union)

## SOUTH CAROLINA GAME NOTES VS. VANDERBILT HEAD COACH STEVE SPURRIER



## Seventh Year at South Carolina

J

## The Spurrier File

Head Coach

Full Name: Stephen Orr Spurrier					
Hometown: Johnson City, Tenn.					
Wife: Jerri					
Children: Lisa, Amy, Steve Jr., Scott					
College: Florida (1967)					

#### COACHING EXPERIENCE

2005-11	South Carolina Head Coach
2002-03	Washington Head Coach (NFL)
1990-01	Florida Head Coach
1987-89	Duke Head Coach
1983-85	Tampa Bay Head Coach (USFL)
1980-82	Duke Assistant Coach
1979	Georgia Tech Assistant Coach
1978	Florida Assistant Coach

#### **COACH OF THE YEAR**

2010	South Carolina
2005	South Carolina
1996	Florida
1995	Florida
1994	Florida
1991	Florida
1990	Florida
1989	Duke
1988	Duke

#### Versus Vanderbilt (16-2)

(10 2)										
Date	Score		Score							
09/19/87	W, 35-31	11/06/99	W, 13-6							
10/01/88	W, 17-15	11/04/00	W, 43-20							
11/21/92	W, 41-21	11/03/01	W, 71-13							
11/20/93	W, 52-0	10/22/05	W, 35-28							
11/19/94	W, 24-7	10/21/06	W, 31-13							
11/18/95	W, 38-7	10/20/07	L, 6-17							
11/09/96	W, 28-21	09/04/08	L, 17-24							
11/08/97	W, 20-7	10/24/09	W, 14-10							
11/07/98	W, 45-13	10/23/10	W, 21-7							

Steve Spurrier, who has coached a national championship team, won seven Southeastern Conference titles, garnered nine conference Coach of the Year awards, and won 72 percent of the college games in which he has coached, is in his seventh season as head coach at the University of South Carolina. Spurrier was introduced as Carolina's 32nd head coach on Nov. 23, 2004.

Coach Spurrier has compiled a 189-73-2 (.720) won-loss record in 22 seasons as a major college head coach, including a 47-33 mark (.588) at Carolina. He led the Duke Blue Devils to the 1989 Atlantic Coast Conference championship before returning to his alma mater, the University of Florida, as head coach in 1990. During his 12 seasons with the Gators, Spurrier's teams won seven Southeastern Conference championships, one national title and finished ranked in the nation's top 10 nine times. His record at Florida was an amazing 122-27-1 (.817). Spurrier, who won the 1966 Heisman Trophy as a quarterback for the Gators, was also head coach of the NFL's Washington Redskins (2002-03). He returned to the college ranks in 2005 after a one-year absence from the sidelines.

In his first season at South Carolina, Coach Spurrier led the Gamecocks to a 7-5 record and a second-place finish in the SEC Eastern Division. In doing so, he posted a five-game winning streak, the 15th-consecutive year in which he has had a five-game winning streak, something no other coach in college history has accomplished. He was honored as the SEC Coach of the Year by the Associated Press after leading the Gamecocks to a school-record five straight SEC wins, their first win ever at Tennessee and their first win over Florida since the 1930s. It was the eighth time he has been honored as his league's Coach of the Year.

He came back with an 8-5 record in 2006, just the ninth time in school history that the Gamecocks posted eight or more wins in a season. The season was capped with a victory in the Liberty Bowl over Conference USA champion Houston. With that win, Spurrier matched Joe Morrison for the most wins by a Carolina head coach in his first two seasons in Columbia.

In his third season with the Garnet & Black, Spurrier's squad raced out to a 6-1 record and moved as high as No. 6 in the BCS rankings, before finishing the campaign with a 6-6 record. With 21 wins, he set the Carolina record for coaching victories after three seasons at the helm.

With a 7-6 record in 2008, Carolina returned to a New Year's Day bowl game for the first time since the 2001 season. The Gamecocks followed that up with another 7-6 record in 2009, their sixth consecutive non-losing season, the longest stretch in school history since 1928-34. The 2009 season included a win over No. 4 Ole Miss, only the second time in school history that Carolina has defeated a top-five team.

His 2010 Gamecock squad posted several milestones en route to a 9-5 season, the biggest of which was the school's first SEC Eastern Division title and first appearance in the SEC Championship. The Gamecocks also defeated the nation's No. 1 team, Alabama, for the first time in school history, and finished the season ranked 22nd in both major national polls. He was named SEC Coach of the Year for the seventh time, his ninth overall Coach of the Year honor.

## Steve Spurrier

Versus the SI	EC
Opponent	Record
Alabama	7-5
Arkansas	5-4
Auburn	
Florida	
Georgia	14-5
Kentucky	17-1
LSU	11-3
Mississippi State	6-2
Ole Miss	
South Carolina	
Tennessee	
Vanderbilt	
TOTAL	114-42

### **Bowl Games**

Bowl	Opponent	I	Result
1989 All-American	Texas Tech	L	21-49
1992 Sugar	Notre Dame	L	28-39
1992 Gator	NC State	W	27-10
1994 Sugar	West Virginia	W	41-7
1995 Sugar	Florida State	L	17-23
1996 Fiesta	Nebraska	L	24-62
1997 Sugar	Florida State	W	52-20
1998 Citrus	Penn State	W	21-6
1999 Orange	Syracuse	W	31-10
2000 Citrus	Michigan St.	L	34-37
2001 Sugar	Miami	L	27-37
2002 Orange	Maryland	W	56-23
2005 Independence	Missouri	L	31-38
2006 Liberty	Houston	W	44-36
2009 Outback	Iowa	L	10-31
2010 Papajohns.com	UConn	L	7-20
2010 Chick-fil-A	Florida State	L	17-26
Record in Bowl Ga	ames		7-10

## Did You Know...

Steve Spurrier is one of only four coaches to record 100 or more wins as an SEC coach against SEC competition (he also has three wins against SEC teams while coaching at Duke). Only Bear Bryant (159) has won more SEC conference games than Coach Spurrier's 111. Spurrier passed John Vaught (106) and Vince Dooley (105) during the 2010 campaign.

## SOUTH CAROLINA GAME NOTES VS. VANDERBILT SPURRIER'S COACHING RECORD



Year	School/ Organization	Overall Record	League/ Conference	Conference Record/Finish	Postseason/ Bowl	Final AP Poll	Final Coaches' Poll
1983	Tampa Bay	11-7	USFL	3rd, Central Divisior		n/a	1 011
1984	Tampa Bay	14-5	USFL	2nd. Southern Divisi		n/a	
1985	Tampa Bay	10-9	USFL	5th, Eastern Confere		n/a	
1987	Duke	5-6	ACC	2-5/7th			_
1988	Duke	7-3-1	ACC	3-3-1/6th	_	_	_
1989	Duke	8-4	ACC	6-1/1st	All-American		_
1990	Florida	9-2	SEC	6-1/1st	None	13	13
1991	Florida	10-2	SEC	7-0/1st	Sugar	7	8
1992	Florida	9-4	SEC	6-3/1st in East*	Gator	10	11
1993	Florida	11-2	SEC	8-1/1st*	Sugar	5	4
1994	Florida	10-2-1	SEC	8-1/1st*	Sugar	7	7
1995	Florida	12-1	SEC	9-0/1st*	Fiesta	2	3
1996	Florida	12-1	SEC	9-0/1st*	Sugar	1	1
1997	Florida	10-2	SEC	6-2/tied 2nd in East	Citrus	4	6
1998	Florida	10-2	SEC	7-1/2nd in East	Orange	5	6
1999	Florida	9-4	SEC	7-2/1st in East*	Citrus	12	14
2000	Florida	10-3	SEC	8-1/1st *	Sugar	10	11
2001	Florida	10-2	SEC	6-2/2nd in East	Orange	3	3
2002	Washington	7-9	NFL	3rd, NFC East	n/a	n/a	
2003	Washington	5-11	NFL	3rd, NFC East	n/a	n/a	
2005	South Carolina	7-5	SEC	5-3/tied 2nd in East	Independence	—	—
2006	South Carolina	8-5	SEC	3-5/5th in East	Liberty		—
2007	South Carolina	6-6	SEC	3-5/tied 4th in East	—	—	—
2008	South Carolina	7-6	SEC	4-4/tied 3rd in East	Outback	_	_
2009	South Carolina	7-6	SEC	3-5/tied 4th in East	Papajohns.com	_	—
2010	South Carolina	9-5	SEC	5-3/1st in East*	Chick-fil-A	22	22
2011	South Carolina	3-0	SEC	1-0			

#### \*Appeared in SEC Championship Game

COACHING RECORDS	Overall Record (Pct.)	Conference Record^ (Pct.)	Years
Overall Record (Pro and College)	236-114-2 (.673)		27 years
College Record	189-73-2 (.720)	117-46-1 (.716)	22 years
Pro Record	47-41-0 (.534)		5 years
SEC Record	169-60-1 (.737)	106-37-0 (.741)	19 years
Florida Record	122-27-1 (.817)	82-12-0 (.872)	12 years
Duke Record	20-13-1 (.603)	11-9-1 (.548)	3 years
Carolina Record	47-33-0 (.588)	24-25-0 (.490)	7 years
USFL Record#	35-21-0 (.625)		3 years
NFL Record	12-20-0 (.375)		2 years

#Includes 2 playoff losses; ^Regular season only; 5-3 in SEC Championship Games

## **Carolina Coaching Highs**

	earenna eeaennig migne												
	lost Ga at Caro				Most W at Carol		Ad	tive Le By Wi			Active By Per		
No.	Coach	Gam	nes	No.	Coach	Wins	No.	Coach	Games	N	o.Coach	Rec.	Pct.
1.	Rex Enright	1	140	1.	Rex Enright	64	1.	Joe Paterno	403	1.	B. Stoops	131-30	.814
2.	Paul Dietzel		96	2.	Steve Spurri	ier 47	2.	Frank Beam	ier 243	2.	G. Patterson	100-29	.775
3.	Jim Carlen		82	3.	Jim Carlen	45	3.	Mack Brow	n 222	3.	J. Paterno	403-136-3	3.746
4.	Steve Spur	rier	80	4.	Paul Dietzel	42	4.	Chris Ault	220		K. Whittinghar	n 60-21	.741
5.	Billy Laval		71	5.	Billy Laval	39	5.	Steve Spur	rier 189	5.	B. Kelly	180-64-2	.736
6.	Lou Holtz		70		Joe Morrison	n 39	6.	Brian Kelly	180		B. Petrino	67-24	.736
7.	Joe Morriso	n	69	7.	Lou Holtz	33	7.	Dennis Eric	kson 175	7.	M. Richt	97-36	.729
8.	Brad Scott		56	8.	Warren Giese	e 28	8.	Mike Price	171	8.	P. Johnson	136-52	.723
9.	Sparky Woo	ds	55	9.	Sol Metzger	26	9.	Larry Blake	ney 161	9.	S. Spurrier	189-73-2	.720
10.	Warren Gies	se	50	10.	Sparky Wood	ds 24	10.	H. Schnell'h	berger157	10	. B. Mendenhal	57-23	.713
	Marvin Bass	S	50						-				

NCAA Coaching Leaders

#### Steve Spurrier vs. All Opponents Opponent.....Record Akron ......1-0 Arkansas ......5-4 Arkansas State.....1-0 Army ......1-0 Auburn ......10-7 Ball State.....1-0 Central Florida .....2-0 Central Michigan.....1-0 Citadel.....2-0 Clemson......4-5 Colgate.....1-0 Connecticut.....0-1 East Carolina.....1-0 Florida.....2-4 Florida Atlantic.....2-0 Florida State..... 5-9-1 Furman.....2-0 Georgia ......14-5 Georgia Southern ......1-0 Houston ......2-0 lowa .....0-1 Kentucky ......17-1 Louisiana-Monroe.....2-0 Louisville .....1-0 LSU.....11-3 Marshall.....1-0 Maryland.....2-2 Miami (Fla.) .....0-1 Michigan State .....0-1 Middle Tennessee ......2-0 Mississippi State.....6-2 Missouri.....0-1 Navy.....1-0 Nebraska.....0-1 New Mexico State.....1-0 North Carolina......4-0 North Carolina State...... 4-1-1 Northern Illinois ......2-0 Notre Dame .....0-1 Oklahoma State .....1-0 Miss......4-0 In State......1-0 gers.....0-1 Jose State.....1-0 Ith Carolina.....10-1 th Carolina State .....2-0 thern Miss.....4-0 acuse ......1-1 nessee ......12-8 as Tech.....0-1 3.....1-0 derbilt......16-2 iinia......1-2 ke Forest .....1-2 st Virginia.....1-0 stern Michigan .....1-0 fford .....2-0 TALS...... 189-73-2

## SOUTH CAROLINA GAME NOTES VS. VANDERBILT CAROLINA SUPERLATIVES UNDER SPURRIER



1.	69	vs Troy	11/20/10
2.	56	vs East Carolina	9/3/11
3.	52	vs Middle Tennessee	11/18/06
4.	45	vs Troy	09/24/05
	45	vs Florida Atlantic	09/23/06
	45	at Georgia	09/10/11

#### FEWEST POINTS ALLOWED

1.	0	at Mississippi State	08/31/06
	0	vs NC State	08/28/08
3.	3	South Carolina State	09/15/07
	3	at NC State	09/03/09
5.	6	vs Florida Atlantic	09/23/06
	6	vs Tennessee	11/01/08
	6	vs Georgia	09/11/10

#### **MOST FIRST DOWNS**

1.	31	at Tennessee10/2	7/07
2.	30	vs Wofford09/2	0/08
3.	29	at Arkansas11/0	3/07
4.	28	at Clemson11/2	5/06
5.	27	vs Louisiana/Lafayette09/0	1/07
	27	vs Navy09/1	7/11

#### FEWEST FIRST DOWNS ALLOWED

1.	10	vs NC State	08/28/08
2.	11	at Mississippi State	08/31/06
	11	vs Tennessee	11/01/08
	11	at NC State	09/03/09
	11	vs Georgia	09/11/10
	11	at Vanderbilt	10/23/10
	11	at Florida	11/13/10

#### **MOST RUSHING ATTEMPTS**

1.	58	vs Clemson11/28/09
2.	54	at Florida11/13/10
3.	52	vs Georgia09/11/10
4.	45	vs UAB09/27/08
	45	at Vanderbilt10/23/10

#### FEWEST RUSHING ATTEMPTS, OPPONENTS

1.	20	at Florida	11/13/10
2.	22	at Kentucky	10/11/08
3.	23	vs Tennessee	10/28/06
4.	25	vs UAB	09/27/08
5.	26	vs Georgia	09/11/10

#### **MOST RUSHING YARDS**

1.	287	vs Florida Atlantic	09/19/09
2.	254	vs Navy	09/17/11
3.	253	at Georgia	9/10/11
4.	239	at Florida	11/13/10
5.	224	vs Southern Miss	09/02/10

#### FEWEST RUSHING YARDS ALLOWED

1.	34	vs Tennessee	11/01/08
2.	35	at Florida	11/13/10
3.	36	vs Alabama	10/09/10
4.	41	vs Vanderbilt	10/22/05
5.	48	vs Clemson	11/28/09

#### **MOST PASSES ATTEMPTED**

1.	53	at Georgia	09/12/09
2.	51	at Arkansas	11/03/07

۷.	51		
3.	50	at Tennessee10/27/07	
	50	vs lowa01/01/09	
	50	at Tennessee10/31/09	

#### **MOST PASSES COMPLETED**

1.	34	at Tennessee	
2.	31	at Georgia	09/12/09
	31	at Vanderbilt	
4.	27	at Arkansas	
5.	26	vs Florida	11/10/07
	26	vs Iowa	01/01/09

#### FEWEST PASSES ATTEMPTED, OPPONENTS

1.	9	vs Navy	09/17/11
2.	11	vs Wofford	09/16/06
	11	at Arkansas	
4.	13	at Vanderbilt	09/04/08
	13	vs Wofford	09/20/08

#### FEWEST PASSES COMPLETED, OPPONENTS

1.	5	vs Wofford	09/16/06
	5	vs NC State	08/28/08
	5	vs Navy	09/17/11
4.	6	vs Middle Tennessee	11/18/06
5.	8	Several times, last:	
		vs Ole Miss	09/24/09

#### **MOST PASSING YARDS**

1.	391	vs Middle Tennessee	11/18/06
2.	382	at Kentucky	10/16/10
3.	364	at Arkansas	11/03/07
4.	355	at Vanderbilt	10/23/10
5.	330	vs UCF	09/01/05
	330	at Tennessee	10/27/07

#### FEWEST PASSING YARDS ALLOWED

1.	49	vs NC State	08/28/08
2.	61	vs Navy	09/17/11
3.	63	vs Louisiana/Lafayette	09/01/07
4.	67	vs Wofford	09/16/06
5.	68	vs South Carolina State	09/15/07

#### MOST YARDS TOTAL OFFENSE

1.	545	vs Middle Tennessee	11/18/06
2.	516	vs Florida Atlantic	09/19/09
3.	512	vs Houston	12/29/06
4.	501	at Tennessee	10/27/07
5.	492	vs Florida Atlantic	09/23/06
	492	at Clemson	11/25/06

#### FEWEST TOTAL YARDS ALLOWED

1.	133	at NC State	09/03/09
2.	138	vs NC State	
3.	161	at Mississippi State	08/31/06
4.	200	vs Middle Tennessee	11/18/06
5.	207	vs UAB	09/27/08
	207	vs Tennessee	11/01/08

#### PUNTING AVERAGE (MIN. OF 3 PUNTS)

1.	50.0	vs Georgia	09/11/10
	50.0	vs Auburn	12/04/10
3.	48.7	at Mississippi State	08/31/06
4.	48.0	at Auburn	09/25/10
5.	46.0	vs Florida Atlantic	09/23/06

#### MOST TIME OF POSSESSION

1.	40:46	at Florida	.11/13/10
2.	37:21	at Vanderbilt	.10/23/10
3.	36:31	vs Clemson	.11/28/09
4.	36:25	at Tennessee	.10/27/07
5.	35:15	vs Georgia	.09/11/10

#### LONGEST SCORING DRIVE: BY YARDS

1.	99	vs Arkansas	11/04/06
	99	vs Vanderbilt	10/24/09
3.	97	vs Troy	09/24/05
4.	96	at Clemson	11/25/06
5.	95	vs Tennessee	10/28/06
	95	at Ole Miss	10/04/08
7.	93	vs Auburn	09/28/06
	93	at Vanderbilt	10/23/10
9.	92	3 times	

#### LONGEST SCORING DRIVE: BY TIME

1.	9:02	vs Troy	11/20/10
2.	8:02	vs Georgia	09/11/10
3.	7:55	vs Alabama	10/09/10
4.	7:38	vs Wofford	09/20/08
5.	7:07	vs Georgia	09/11/10

#### LONGEST SCORING DRIVE: BY PLAYS

1.	18	vs Wofford	
2.	16	vs Georgia	09/11/10
3.	15	vs Auburn	
	15	vs Alabama	
	15	vs Troy	11/18/10
	15	vs Navy	09/17/11

## SOUTH CAROLINA GAME NOTES VS. VANDERBILT 2011 STATISTICS



## 2011 Game-by-Game Team Statistics

				LUIIG		Mum	, 10ui		101100				
_	_	1st	Rushing	Passing	Total Offense	Punts		Penalties	KO Ret.	Punt Ret.		3rd	Time of
Team	Score	Downs	No-Yds-TD	C-A-I-Yds-TD	Ply-Yds-TD	No-Avg	No-Lost	No-Yds	No-Yds	No-Yds	No-Yds	Dns	Poss
ECU	37	21	28-85-1	37-56-1-260-4	84-345-5	6-36.2	5-4	3-30	6-129	1-0	0-0	9-19	29:58
<u>SC</u>	56	16	40-220-5	10-25-0-131-1	65-351-6	4-31.8	4-4	8-55	5-100	4-72	1-3	6-12	30:02
SC	45	15	41-253-3	11-26-2-142-1	67-395-4	6-44.8	2-0	5-47	3-62	1-5	1-25	4-14	29:02
Georgia	42	23	38-188-1	19-29-1-248-4	67-436-5	4-44.2	4-2	5-35	7-184	2-32	2-0	5-12	30:58
Navy	21	15	47-274-3	5-9-1-61-0	56-335-3	2-30.0	1-0	3-15	4-74	0-0	1-7	9-14	28:45
SC	24	27	44-254-3	18-25-1-204-0	69-458-3	0-0.0	2-0	5-33	3-53	0-0	0-0	5-9	31:15
Vanderbilt													
SC													
Auburn													
SC													
Kentucky													
SC													
SC													
Miss. State	;												
SC													
Tennessee													
SC													
Arkansas													
Florida													
SC													
The Citade	1												
SC SC													
Clemson													

					2011	Game-	by-Game	Starte	ers			
						South Ca	rolina Offe					
POS. WR TE LT LG C RG RT QB FB TB	ECU A. Jeffery Barnes Cunningham Nunn Cann Johnson Campbell Watkins Shaw D. Wilson Lattimore	UGA A. Jeffery A. Sanders Moore(WR) Nunn Cann Johnson Campbell Watkins Garcia D. Wilson Lattimore			AUB	UK	MISS ST	TENN	ARK	FLA	CITADEL	CLEM
						South Car	olina Defei	nse				
POS. DE DT DE LB LB SPUR CB SS FS CB	ECU Taylor Robertson Ingram Clowney S. Wilson Bowens Allen Gilmore Swearinger Legree Whitlock	UGA Taylor Robertson Fordham Ingram S. Wilson Bowens Allen Gilmore Swearinger Legree Whitlock	NAVY Taylor Robertson Fordham Ingram S. Wilson Bowens Allen Gilmore Holloman Swearinger Markett	VANDY	AUB	UK	MISS ST	TENN	ARK	FLA	CITADEL	CLEM

Game S	SOU <sup>-</sup>	TH (	CARC	)LI				NOTES V ATISTICS	S	. V/	ANC	)ER	BIL	T			
			SC	;		OPP	1	RUSHING	G	Att	Gain	Loss	Net	Avg	TD	Lona	Avg/G
SCORING			125			100		Marcus Lattimore	3	87	537	3	534	6.1	7	36	
Points Per Game			41.7	,		33.3		Stephen Garcia	3	17	98	21	77	4.5	3	32	25.7
FIRST DOWNS			58	}		59		Melvin Ingram	3	1	68	0	68	68.0	1	68	22.7
Rushing			35			30		Connor Shaw	1	7	32	6	26	3.7	0	11	26.0
Passing			22			28		Bruce Ellington	3	3	18	0	18	6.0	0	14	6.0
Penalty			1			1		Shon Carson	2	3	9	0	9	3.0	0	5	
RUSHING YARDAGE			727			547		Kenny Miles	3	1	1	0	1	1.0	0	1	0.3
Yards gained rushing			764			603		Ace Sanders	3	1	0	0	0	0.0	0	0	
Yards lost rushing			37			56		Team	2	5	1	7	-6	-1.2	0	1	-3.0
Rushing Attempts			125			113		Total	3	125	764	37	727	5.8	11		242.3
Average Per Rush			5.8			4.8		Opponents	3	113	603	56	547	4.8	5	30	182.3
Average Per Game			242.3			182.3			_		_						
TDs Rushing			11			5		PASSING	G			-Att-In		Yds	TD		Avg/G
PASSING YARDAGE			477			569		Stephen Garcia		115.24	36	6-65-3	55.4	456	2	34	
Comp-Att-Int			39-76-3			61-94-3		Connor Shaw		52.93		3-9-0	33.3	21	0	11	21.0
Average Per Pass			6.3			6.1		Ace Sanders	3	0.00		0-1-0	0.0	0	0	0	
Average Per Catch			12.2			9.3		Team	2			0-1-0	0.0	0	0	0	0.0
Average Per Game			159.0			189.7		Total		104.83			51.3	477	2		159.0
TDs Passing			2			8		Opponents	31	137.44	61	-94-3	64.9	569	8	33	189.7
TOTAL OFFENSE			1204			1116		DEAFWANA	~		v			-			
Total Plays			201			207		RECEIVING	G	No.			Avg	TD	Lo		Avg/G
Average Per Play			6.0			5.4		Alshon Jeffery	3	12			17.7	1		34	70.7
Average Per Game			401.3			372.0		Marcus Lattimore	3	9		66	7.3	0		20	22.0
KICK RETURNS: #-Yards			11-215			17-387		Ace Sanders	3	5		49	9.8	1		30	16.3
PUNT RETURNS: #-Yards	5		5-77			3-32		Nick Jones	2	4		55	13.8	0		34	27.5
INT RETURNS: #-Yards			3-28			3-7		Jason Barnes	3	4		48 40	12.0	0		14	16.0
KICK RETURN AVERAGE			19.5			22.8		J. Cunningham	3	4		40	10.0	0		12	13.3
PUNT RETURN AVERAGE INT RETURN AVERAGE			15.4 9.3			10.7 2.3		Bruce Ellington Total	3 3	1 <b>39</b>		7 7	7.0 <b>12.2</b>	0 2		7 34	2.3 <b>159.0</b>
FUMBLES-LOST			9.3 8-4			2.3 10-6			-	39 61			9.3	2		34 33	159.0
PENALTIES-Yards			0-4 18-135			11-80		Opponents	3	01	90	19	9.0	0		33	109.7
Average Per Game			45.0			26.7		PUNT RETURNS		No.	Yu	łe	Avg	TD	Lo	na	
PUNTS-Yards			10-396			12-454		Stephon Gilmore		3		4	1.3	0	LU	4	
Average Per Punt			39.6			37.8		Ace Sanders		2		73	36.5	1		68	
Net punt average			36.4			31.4		Total		5			<b>15.4</b>	1		68	
TIME OF POSSESSION/G	ame		30:06			<b>29:54</b>		Opponents		3			10.7	0		32	
3RD-DOWN Conversions			15/35			23/45		000000000000000000000000000000000000000		0			10.7	Ū		02	
3rd-Down Pct			43%			51%		INTERCEPTIONS		No.	Yc	1s	Avg	TD	Lo	na	
4TH-DOWN Conversions			6/8			3/5		Antonio Allen		2		25	12.5	1		25	
4th-Down Pct			75%			60%		Melvin Ingram		1		3	3.0	0		3	
SACKS BY-Yards			2-17			4-18		inorini ngran				0	0.0	0		Ū	
MISC YARDS			0			0		KICKOFF RETUR	NS	No.	Yo	is	Avg	TD	Lo	na	
TOUCHDOWNS SCORED			17			13		Bruce Ellington		7		53	21.9	0		35	
FIELD GOALS-ATTEMPTS	5		2-2			3-4		Ace Sanders		1		8	8.0	0		8	
ON-SIDE KICKS			0-0			0-1		Kenny Miles		1	-	14	14.0	0		14	
RED-ZONE SCORES		(10-	-13) 77%		(11-1	2) 92%		Stephon Gilmore		1		17	17.0	0		17	
<b>RED-ZONE TOUCHDOWN</b>	S		-13) 77%			2) 75%		Shon Carson		1		23	23.0	0		23	
PAT-ATTEMPTS			(7) , 7) 100%			2) 92%		Total		11			19.5	0		35	
ATTENDANCE		•	<b>78807</b>		•	92746		Opponents		17			22.8	0		58	
Games/Avg Per Game			1/78807	7		1/92746											
Neutral Site Games						1/58272											
SCORE BY QUARTERS	1st	2nd	3rd	4th	OT	Total											
South Carolina	7	38	42	38	0	125											
Opponents	20	31	21	28	0	100											

## SOUTH CAROLINA GAME NOTES VS. VANDERBILT 2011 STATISTICS



									-
FUMBLE RETUR	RNS	No.	Yds	Av	a	TD I	.ong		
Melvin Ingram		1	5	5.		1	5		
Antonio Allen		1	25	25.	0	1	25		
Stephon Gilmore		1	56	56.	0	0	56		
Total		3	86	28.	7	2	56		
Opponents		0	0	0.	0	0	0		
PUNTING	No.	Yds	Avg	Long	j Tl	B FC	12	0	Blkd
J. Scribner-Howar	rd 10	396	39.6	5 59	9	) 4		3	0
KICKOFFS	No.	Yds	Avg	I TE	3 01	3 Retn	Ne	t	YdLn
Jay Wooten	21	1318			3	C			
Total	21	1318	62.8	3 3	3 (	) 387	41.	5	28
Opponents	18	1153	64.1	5	5 (	) 215	46.	6	23
					PATs		-1		
SCORING	TD	FGs	Kick		Rcv			Saf	Pts
Marcus Lattimore	7	0-0	0-0	0-0	0	0-0	0	0	42
Jay Wooten	0	2-2	17-17	0-0	0	0-0	0	0	23
Stephen Garcia	3	0-0	0-0	0-0	0	0-0	0	0	
Ace Sanders	2	0-0	0-0	0-0	0	0-0	0	0	
Antonio Allen	2	0-0	0-0	0-0	0	0-0	0	0	. –
Melvin Ingram	2	0-0	0-0	0-0	0	0-0	0	0	12
Alshon Jeffery <b>Total</b>	1 17	0-0 <b>2-2</b>	0-0 <b>17-17</b>	0-0 <b>0-0</b>	0 0	0-0 <b>0-0</b>	0 0	0 0	
Opponents		3-4	11-12	0-0	1	1-1	0	0	100
							-		
	<b>M-A</b> 2-2	Pct 100.0	<b>1-19 2</b> 0-0	2 <b>0-29</b> 3	<b>30-39</b> 0-0	<b>40-49</b> 2-2	<b>50+</b> 0-0	<b>Lg</b> 49	Blk 0
Jay Wooten	2-2	100.0	0-0	0-0	0-0	2-2	0-0	49	0
FG SEQUENCE			SC			OPPOI			
East Carolina			-	\ \		(2			
Georgia			(49)	*		(37),(3	39),33		
Navy Vanderbilt			(48)	)		-	•		
Auburn									
Kentucky									
Mississippi State									
Tennessee									
Arkansas									
Florida									

TOTAL OFFENSE Marcus Lattimore Stephen Garcia Melvin Ingram Connor Shaw Bruce Ellington Shon Carson Kenny Miles Team Total Opponents	<b>G</b> 3 3 3 1 3 2 3 2 <b>3</b> 3 <b>3</b> 3	1	7 2 1 6 3 3 1 6 <b>1</b>	Rush 534 77 68 26 18 9 1 -6 727 547	Pass 0 456 0 21 0 0 0 0 477 569	1	<b>Total</b> 534 533 68 47 18 9 1 -6 <b>204</b> <b>116</b>	Avg/G 178.0 177.7 22.7 47.0 6.0 4.5 0.3 -3.0 401.3 372.0	
ALL PURPOSE Marcus Lattimore Alshon Jeffery Bruce Ellington Ace Sanders Stephen Garcia Melvin Ingram Nick Jones Jason Barnes J. Cunningham Shon Carson Connor Shaw Antonio Allen Stephon Gilmore Kenny Miles	<b>G</b> 3 3 3 3 3 2 3 3 2 1 3 3 3 3	Rush 534 0 18 0 77 68 0 0 0 9 26 0 0 0 1	Rec 66 212 7 49 0 0 55 48 40 0 0 0 0 0 0	PR 0 0 73 0 0 0 0 0 0 0 0 0 0 0 0 0 0 0 0	KOR 0 153 8 0 0 0 0 0 0 23 0 0 17 14	<pre>IR 0 0 0 0 0 0 0 0 0 0 0 0 0 0 25 0 0</pre>	<b>Tot</b> 600 212 178 130 77 71 55 48 40 32 26 25 21 15	Avg/G 200.0 70.7 59.3 43.3 25.7 27.5 16.0 13.3 16.0 26.0 8.3 7.0 5.0	
Team Total Opponents	2 3 3	-6 727 547	0 477 569	0 77 32	0 215 387	0 28 7	-6 1524 1542	-3.0 508.0 514.0	

Numbers in (parentheses) indicate field goal was made.

The Citadel Clemson

## SOUTH CAROLINA GAME NOTES VS. VANDERBILT 2011 DEFENSIVE STATISTICS



		I	Tackles-			I-Sacks-I	IPass	Defl		IFumbl	esl	Bikd	
No. DEFENSIVE LEAD	ERS GP	Solo	Ast	Total	TFL/Yds	No-Yards	Int-Yds	BrUp	QBH	Rcv-Yds	FF	Kick	Saf
26 Antonio Allen	3	19	13	32	1.5-4		2-25	1		2-25	3		
36 D.J. Swearinger	3	11	8	19	0.5-1								
5 Stephon Gilmore	3	11	5	16				2		1-56			
98 Devin Taylor	3	10	5	15	1.0-3				2				
24 Quin Smith	3	5	10	15									
12 Travian Robertson	3	4	9	13	0.5-1								
15 Rodney Paulk	3	2	11	13	1.0-0								
82 Reginald Bowens	3	3	10	13						1-0			
Jadeveon Clowney	3	3	9	12	3.0-20	2.0-17		1	2		1		
6 Melvin Ingram	3	5	6	11			1-3		1	1-5			
54 Shaq Wilson	3	1	9	10				1		1-0			
2 C.C. Whitlock	3	7	2	9									
21 DeVonte Holloman	2	5	4	9									
39 Marty Markett	3	7	1	8									
0 Chaz Sutton	3	2	3	5	0.5-1								
7 Aldrick Fordham	3	3	2	5									
9 Kelcy Quarles	2		4	4					1				
Akeem Auguste	1	3	1	4									
'0 Byron Jerideau	3	1	2	3									
5 Jimmy Legree	3		3	3									
3 Damario Jeffery	2	3		3							•		
Sharrod Golightly	2	2		2									
0 Corey Addison	3	2		2									
23 Bruce Ellington	3	1	1	2									
Ace Sanders	3	2		2							1		
2 Byron McKnight	2		2	2					•				
1 Rory Anderson	3	1		1		•	•						
7 Justice Cunninghar	n 3	1		1									
6 Dalton Wilson	3	1		1									
25 Kadetrix Marcus	3	1		1									
Total	3	116	120	236	8-30	2-17	3-28	5	6	6-86	5		
Opponents	3	93	118	211	10.0-30	4-18	3-7	9	4	4-0	5		

Game 4		SOU	TH C	CARC		a <b>gan</b> game <sup>,</sup>					DERB	ILT		
PLAYER	UA-A	тот	ECU	UGA	NAVY	VANDY	AUB	UK	MSU	TENN	ARK	FLA	CIT	CLEM
Antonio Allen	19-13	32	7-9	4-2	8-2									
D.J. Swearinger	11-8	19	1-4	6-1	4-3									
Stephon Gilmore	11-5	16	7-3	2-2	2-0									
Devin Taylor	10-5	15	1-2	2-1	7-2									
Quin Smith	5-10	15	0-5	4-4	1-1									
Rodney Paulk	2-11	13	0-5	1-2	1-4									
Reginald Bowens	3-10	13	0-6	2-2	1-2									
Travian Robertson	4-9	13	3-3	1-3	0-3									
Jadeveon Clowney	3-9	12	0-7	2-0	1-2									
Melvin Ingram	5-6	11	0-2	0-1	5-3									
Shaq Wilson	1-9	10	0-4	1-5	-									
DeVonte Holloman	5-4	9	DNP	3-2	2-2									
C.C. Whitlock	7-2	9	3-1	3-1	1-0									
Marty Markett	7-1	8	3-1	3-0	1-0									
Chaz Sutton	2-3	5	0-2	-	2-1									
Aldrick Fordham	3-2	5	1-0	0-1	2-1									
Kelcy Quarles	0-4	4	0-2	0-2	DNP									
Akeem Auguste	3-1	4	DNP	3-1	DNP									
Jimmy Legree	0-3	3	0-1	0-2	-									
Byron Jerideau	1-2	3	0-2	-	1-0									
Damario Jeffery	3-0	3	3-0	DNP	-									
Sharrod Golightly	2-0	2	DNP	2-0	-									
Ace Sanders	2-0	2	2-0	-	-									
Bruce Ellington	1-1	2	1-1	-	-									
Byron McKnight	0-2	2	0-2	-	DNP									
Corey Addison	2-0	2	1-0	1-0	-									
Dalton Wilson	1-0	1	-	-	1-0									
Kadetrix Marcus	1-0	1	-	1-0	-									
Justice Cunningham	1-0	1	-	1-0	-									
Rory Anderson	1-0	1	-	-	1-0									

## SOUTH CAROLINA GAME NOTES VS. VANDERBILT 2011 GAME-BY-GAME STATISTICS



## Individual Rushing (Att-Yds-TD)

						(	/						
PLAYER	TOT	ECU	UGA	NAVY	VANDY	AUB	UK	MSU	TENN	ARK	FLA	CIT	CLEM
Shon Carson	3-9-0	2-7-0	1-2-0	DNP									
Bruce Ellington	3-18-0	2-18-0	1-0-0	-									
Stephen Garcia	17-77-3	5-56-2	6-11-1	6-10-0									
Melvin Ingram	1-68-1	-	1-68-1	-									
Marcus Lattimore	87-534-7	23-112-3	27-176-1	37-246-3									
Kenny Miles	1-1-0	1-1-0	-	-									
Ace Sanders	1-0-0	-	1-0-0	-									
Connor Shaw	7-26-0	7-26-0	DNP	DNP									
								-					

## Individual Passing (Att-Cmp-Int-Yds-TD)

			· ·	/	
Fact Carolina	<b>GARCIA</b> 7-15-0-110-1	<b>SHAW</b> 3-9-0-21-0	<b>SANDERS</b> 1-0-0-0		
East Carolina			1-0-0-0-0		
Georgia	11-25-2-142-1	DNP	-		
Navy	18-25-1-20-4-0	DNP	-		
Vanderbilt					
Auburn					
Kentucky					
Mississippi State					
Tennessee					
Arkansas					
Florida					
The Citadel					
Clemson					
		Inc	lividual Re	ceivina	

					muivi		ds-TD)	eivini	J				
PLAYER	TOT	ECU	UGA	NAVY	VANDY	AUB	UK	MSU	TENN	ARK	FLA	CIT	CLEM
Jason Barnes	4-48-0	-	-	4-48-0									
J, Cunningham	4-40-0	-	1-6-0	3-34-0									
Bruce Ellington	1-7-0	-	-	1-7-0									
Alshon Jeffery	12-212-1	5-92-0	5-85-1	2-35-0									
Nick Jones	4-55-0	1-3-0	DNP	3-52-0									
Marcus Lattimor	e 9-66-0	3-33-0	2-8-0	4-25-0									
Ace Sanders	5-49-1	1-3-1	3-43-0	1-3-0									

## **Game-by-Game Leaders**

			-		
Opponent	Rushing	Passing	Receiving (No.)	Receiving (Yds.)	Tackles
East Carolina	Lattimore 23-112-3	Garcia 7-15-0-110-1	A. Jeffery 5-92-0	A. Jeffery 5-92-0	Allen 7-9-16
Georgia	Lattimore 27-176-1	Garcia 11-25-2-142-1	A. Jeffery 5-85-1	A. Jeffery 5-85-1	Smith 4-4-8
Navy	Lattimore 37-246-3	Garcia 18-25-1-204-0	Barnes 4-48-0; Lattimore 4-25-0	Jones 3-52-0	Allen 8-2-10
Vanderbilt					
Auburn					
Kentucky					
Mississippi State					
Tennessee					

Arkansas Florida The Citadel

Clemson

## SOUTH CAROLINA GAME NOTES VS. VANDERBILT 2011 HIGHS AND LOWS



## South Carolina Team Game Highs

Rushes	44	vs Navy (Sep 17, 2011)
Yards Rushing	254	vs Navy (Sep 17, 2011)
Yards Per Rush	6.2	at Georgia (Sep 10, 2011)
TD Rushes	5	vs East Carolina (Sep 03, 2011)
Pass attempts	26	at Georgia (Sep 10, 2011)
Pass completions	18	vs Navy (Sep 17, 2011)
Yards Passing	204	vs Navy (Sep 17, 2011)
Yards Per Pass	8.2	vs Navy (Sep 17, 2011)
TD Passes	1	vs East Carolina (Sep 03, 2011)
		at Georgia (Sep 10, 2011)
Total Plays	69	vs Navy (Sep 17, 2011)
Total Offense	458	vs Navy (Sep 17, 2011)
Yards Per Play	6.6	vs Navy (Sep 17, 2011)
Points	56	vs East Carolina (Sep 03, 2011)
Sacks By	2	at Georgia (Sep 10, 2011)
First Downs	27	vs Navy (Sep 17, 2011)
Penalties	8	vs East Carolina (Sep 03, 2011)
Penalty Yards	55	vs East Carolina (Sep 03, 2011)
Turnovers	4	vs East Carolina (Sep 03, 2011)
Interceptions By	1	vs East Carolina (Sep 03, 2011)
		at Georgia (Sep 10, 2011)
		vs Navy (Sep 17, 2011)

## South Carolina Individual Game Highs

Rushes	37	Marcus Lattimore vs Navy (Sep 17, 2011)
Yards Rushing	246	Marcus Lattimore vs Navy (Sep 17, 2011)
TD Rushes	3	Marcus Lattimore vs East Carolina (Sep 03, 2011)
		Marcus Lattimore vs Navy (Sep 17, 2011)
Long Rush	68	Melvin Ingram at Georgia (Sep 10, 2011)
Pass attempts	25	Stephen Garcia at Georgia (Sep 10, 2011)
		Stephen Garcia vs Navy (Sep 17, 2011)
Pass completions	18	Stephen Garcia vs Navy (Sep 17, 2011)
Yards Passing	204	Stephen Garcia vs Navy (Sep 17, 2011)
TD Passes	1	Stephen Garcia vs East Carolina (Sep 03, 2011)
		Stephen Garcia at Georgia (Sep 10, 2011)
Long Pass	34	Stephen Garcia at Georgia (Sep 10, 2011)
Ū.		Stephen Garcia vs Navy (Sep 17, 2011)
Receptions	5	Alshon Jeffery vs East Carolina (Sep 03, 2011)
		Alshon Jeffery at Georgia (Sep 10, 2011)
Yards Receiving	92	Alshon Jeffery vs East Carolina (Sep 03, 2011)
TD Receptions	1	Ace Sanders vs East Carolina (Sep 03, 2011)
		Alshon Jeffery at Georgia (Sep 10, 2011)
Long Reception	34	Alshon Jeffery at Georgia (Sep 10, 2011)
		Nick Jones vs Navy (Sep 17, 2011)
Field Goals	1	Jay Wooten at Georgia (Sep 10, 2011)
		Jay Wooten vs Navy (Sep 17, 2011)
Long Field Goal	49	Jay Wooten at Georgia (Sep 10, 2011)
Punts	6	Joey Scribner-Howard at Georgia (Sep 10, 2011)
Punting Avg	44.8	Joey Scribner-Howard at Georgia (Sep 10, 2011)
Long Punt	59	Joey Scribner-Howard at Georgia (Sep 10, 2011)
Long Punt Return	68	Ace Sanders vs East Carolina (Sep 03, 2011)
Long Kickoff Return	35	Bruce Ellington vs East Carolina (Sep 03, 2011)
Tackles	16	Antonio Allen vs East Carolina (Sep 03, 2011)
Sacks	2.0	Jadeveon Clowney at Georgia (Sep 10, 2011)
Tackles For Loss	2.0	Jadeveon Clowney at Georgia (Sep 10, 2011)
Interceptions	1	Melvin Ingram vs East Carolina (Sep 03, 2011)
		Antonio Allen at Georgia (Sep 10, 2011)
		Antonio Allen vs Navy (Sep 17, 2011)

## **Opponent Team Game Highs**

	~~~~	
Rushes	47	vs Navy (Sep 17, 2011)
Yards Rushing	274	vs Navy (Sep 17, 2011)
Yards Per Rush	5.8	vs Navy (Sep 17, 2011)
TD Rushes	3	vs Navy (Sep 17, 2011)
Pass attempts	56	vs East Carolina (Sep 03, 2011)
Pass completions	37	vs East Carolina (Sep 03, 2011)
Yards Passing	260	vs East Carolina (Sep 03, 2011)
Yards Per Pass	8.6	at Georgia (Sep 10, 2011)
TD Passes	4	vs East Carolina (Sep 03, 2011)
		at Georgia (Sep 10, 2011)
Total Plays	84	vs East Carolina (Sep 03, 2011)
Total Offense	436	at Georgia (Sep 10, 2011)
Yards Per Play	6.5	at Georgia (Sep 10, 2011)
Points	42	at Georgia (Sep 10, 2011)
Sacks By	2	vs Navy (Sep 17, 2011)
First Downs	23	at Georgia (Sep 10, 2011)
Penalties	5	at Georgia (Sep 10, 2011)
Penalty Yards	35	at Georgia (Sep 10, 2011)
Turnovers	5	vs East Carolina (Sep 03, 2011)
Interceptions By	2	at Georgia (Sep 10, 2011)

## **Opponent Individual Game Highs**

Rushes	18	Reggie Bullock, vs East Carolina (Sep 03, 2011)
Yards Rushing	118	Isaiah Crowell, at Georgia (Sep 10, 2011)
TD Rushes	1	Several Players
Long Rush	30	Gee Gee Greene, vs Navy (Sep 17, 2011)
Pass attempts	56	Dominique Davis, vs East Carolina (Sep 03, 2011)
Pass completions	37	Dominique Davis, vs East Carolina (Sep 03, 2011)
Yards Passing	260	Dominique Davis, vs East Carolina (Sep 03, 2011)
TD Passes	4	Dominique Davis, vs East Carolina (Sep 03, 2011)
		Aaron Murray, at Georgia (Sep 10, 2011)
Long Pass	33	Aaron Murray, at Georgia (Sep 10, 2011)
-		Kriss Proctor, vs Navy (Sep 17, 2011)
Receptions	13	Lance Lewis, vs East Carolina (Sep 03, 2011)
Yards Receiving	108	Lance Lewis, vs East Carolina (Sep 03, 2011)
TD Receptions	2	Lance Lewis, vs East Carolina (Sep 03, 2011)
Long Reception	33	Tavarres King, at Georgia (Sep 10, 2011)
		Bo Snelson, vs Navy (Sep 17, 2011)
Field Goals	2	Blair Walsh, at Georgia (Sep 10, 2011)
Long Field Goal	39	Blair Walsh, at Georgia (Sep 10, 2011)
Punts	6	Ben Ryan, vs East Carolina (Sep 03, 2011)
Punting Avg	44.2	Drew Butler, at Georgia (Sep 10, 2011)
Long Punt	53	Drew Butler, at Georgia (Sep 10, 2011)
Long Punt Return	32	Branden Smith, at Georgia (Sep 10, 2011)
Long Kickoff Retur		Brandon Boykin, at Georgia (Sep 10, 2011)
Tackles	14	Daniel Drake, vs East Carolina (Sep 03, 2011)
Sacks	1.0	Several Players
Tackles For Loss	2.0	C. Robinson, at Georgia (Sep 10, 2011)
Interceptions	1	Brandon Boykin, at Georgia (Sep 10, 2011)
		Bacarri Rambo, at Georgia (Sep 10, 2011)
		Kwesi Mitchell, vs Navy (Sep 17, 2011)

## SOUTH CAROLINA GAME NOTES VS. VANDERBILT EXPLOSIVE PLAYS



\_ .

#### Running Plays - 15 Yards or Longer

nunning i lays		10 1				
Yds Rusher		Qtr	Opponent	Play Result	Drive Result	
	32	Garcia	2	East Carolina	1st Down/TD	TD
	16	Lattimore	4	East Carolina	1st Down	Punt
	68	Ingram	2	Georgia	1st Down/TD	TD
	16	Lattimore	2	Georgia	1st Down	INT
	24	Lattimore	4	Georgia	1st Down	FG
	36	Lattimore	4	Georgia	1st Down	TD
	31	Lattimore	1	Navy	1st Down	Downs
	21	Lattimore	1	Navy	1st Down	TD
	16	Lattimore	2	Navy	1st Down	TD
	20	Lattimore	3	Navy	1st Down	INT

### Passing Plays - 20 Yards or Longer

Connection	Qtr	Opponent	Result/Play	<b>Result of Drive</b>
Garcia-Lattimore	2	East Carolina	1st Down	TD
Garcia-A. Jeffery	2	East Carolina	1st Down	TD
Garcia-A. Jeffery	3	East Carolina	1st Down	TD
Garcia-A. Jeffery	4	East Carolina	1st Down	TD
Garcia-A. Jeffery	2	Georgia	1st Down/TD	TD
Garcia-A. Jeffery	2	Georgia	1st Down	INT
Garcia-A. Sanders	4	Georgia	1st Down	TD
Garcia-Jones	2	Navy	1st Down	TD
	Garcia-Lattimore Garcia-A. Jeffery Garcia-A. Jeffery Garcia-A. Jeffery Garcia-A. Jeffery Garcia-A. Jeffery Garcia-A. Sanders	Garcia-Lattimore 2 Garcia-A. Jeffery 2 Garcia-A. Jeffery 3 Garcia-A. Jeffery 4 Garcia-A. Jeffery 2 Garcia-A. Jeffery 2 Garcia-A. Sanders 4	Garcia-Lattimore2East CarolinaGarcia-A. Jeffery2East CarolinaGarcia-A. Jeffery3East CarolinaGarcia-A. Jeffery4East CarolinaGarcia-A. Jeffery2GeorgiaGarcia-A. Jeffery2GeorgiaGarcia-A. Jeffery2GeorgiaGarcia-A. Sanders4Georgia	Garcia-Lattimore2East Carolina1st DownGarcia-A. Jeffery2East Carolina1st DownGarcia-A. Jeffery3East Carolina1st DownGarcia-A. Jeffery4East Carolina1st DownGarcia-A. Jeffery2Georgia1st Down/TDGarcia-A. Jeffery2Georgia1st DownGarcia-A. Jeffery2Georgia1st DownGarcia-A. Jeffery2Georgia1st DownGarcia-A. Sanders4Georgia1st Down

## Kick Returns - 30 Yards or Longer

Yds	Returner	Qtr	Opponent	Result of Drive
35	Ellington	1	East Carolina	Fumble

### Punt Returns - 20 Yards or Longer

Yds	Returner	Qtr	Opponent	Result of Drive
68	A. Sanders	4	East Carolina	TD

#### INT/Fumble Returns - 20 Yards or Longer

Yds	Returner	Qtr	Opponent	Result of Drive
25	Allen (Fumble)	3	East Carolina	TD
56	Gilmore (Fumble)	3	Georgia	TD
25	Allen (INT)	3	Georgia	TD

#### **Special Teams/Defensive Scores**

Yds	Player	Qtr	Opponent	Score
25	Allen	3	East Carolina	Fumble Return
68	A. Sanders	4	East Carolina	Punt Return
68	Ingram	2	Georgia	Fake Punt
25	Allen	3	Georgia	Interception Return
5	Ingram	4	Georgia	Fumble Return

## SOUTH CAROLINA GAME NOTES VS. VANDERBILT SCORING DRIVES



## ∪ Onnonents

South Carolina					
East Carolina	Quarter	Plays	Yards	TOP	Result
Garcia 32-yard run	2	5	59	2:13	TD
Lattimore 4-yard run	2	5	41	1:48	TD
Sanders 3-yard pass from Garcia	3	4	34	1:46	TD
Garcia 10-yard run	3	2	10	0:14	TD
Lattimore 1-yard run	3	10	59	5:22	TD
Lattimore 1-yard run	4	4	31	1:21	TD
Georgia	Quarter	Plays	Yards	тор	Result
A. Jeffery 34-yard pass from Garcia	2	5	53	2:14	TD
Ingram 68-yard run	2	4	71	0:44	TD
Garcia 8-yard run	3	2	5	0:52	TD
Wooten 49-yard field goal	4	10	49	4:14	FG
Lattimore 3-yard run	4	6	79	2:55	TD
Navy	Quarter	Plays	Yards	TOP	Result
Lattimore 6-yard run	1	7	71	2:56	TD
Lattimore 5-yard run	2	10	80	5:45	TD
Wooten 48-yard field goal	2	10	32	3:34	FG
Lattimore 7-yard run	3	15	79	5:50	TD

Quarter	Plays	Yards	TOP	Result
1	5	43	2:11	TD
2	7	52	2:31	TD
2	9	25	4:18	FG
2	5	29	1:12	TD
3	9	80	1:54	TD
4	19	72	7:04	TD
Quarter	Plays	Yards	тор	Result
1	6	50	2:23	FG
1	6	21	2:26	FG
2	7	64	3:38	TD
3	4	43	1:05	TD
4	9	88	4:02	TD
4	5	37	1:52	TD
4	4	62	0:52	TD
Quarter	Plays	Yards	тор	Result
1	4	65	1:40	TD
2	12	77	5:57	TD
3	11	91	6:10	TD
	1 2 2 3 4 <b>Quarter</b> 1 1 2 3 4 4 4 <b>Quarter</b> 1 2	$\begin{array}{ccccccc} 1 & 5 \\ 2 & 7 \\ 2 & 9 \\ 2 & 5 \\ 3 & 9 \\ 4 & 19 \\ \hline \mathbf{Quarter} & \mathbf{Plays} \\ 1 & 6 \\ 1 & 6 \\ 2 & 7 \\ 3 & 4 \\ 4 & 9 \\ 4 & 5 \\ 4 & 4 \\ \hline \mathbf{Quarter} & \mathbf{Plays} \\ 1 & 4 \\ 2 & 12 \\ \end{array}$	1         5         43           2         7         52           2         9         25           2         5         29           3         9         80           4         19         72           Quarter         Plays         Yards           1         6         50           1         6         21           2         7         64           3         4         43           4         9         88           4         5         37           4         4         62           Quarter         Plays         Yards           4         9         88           4         5         37           4         4         62           Quarter         Plays         Yards           4         5         37           4         4         62           Quarter         Plays         Yards           1         4         65           2         12         77	$ \begin{array}{cccccccccccccccccccccccccccccccccccc$

## SOUTH CAROLINA GAME NOTES VS. VANDERBILT THE LAST TIME IT HAPPENED...



## The Last Time South Carolina...

SHUT OUT AN OPPONENT: 34-0, vs NC State (8/2/08)

**WAS SHUT OUT:** 18-0, vs. Georgia (9/9/06)

**SCORED BETWEEN 50-59 POINTS:** 56, vs. East Carolina (9/3/11)

**ALLOWED BETWEEN 50-59 POINTS:** 56, vs. Auburn (12/4/10)

**SCORED BETWEEN 60-69 POINTS:** 69, vs. Troy (11/20/10)

ALLOWED BETWEEN 60-69 POINTS: 63, vs. Clemson (11/22/03)

**SCORED MORE THAN 70 POINTS:** 77, vs. Kent State (10/7/95)

**SCORED ON A SAFETY:** at Georgia (9/12/09)

ALLOWED A SAFETY: vs Alabama (10/9/10)

**RETURNED A KICKOFF FOR A TD:** Matthew Thomas, 95 yards vs. Virginia (9/7/02)

ALLOWED KICKOFF RETURN FOR A TD: Andre Debose, at Florida, 99 yards (11/13/10)

**RETURNED A PUNT FOR A TD:** Ace Sanders, 68 yards vs. East Carolina (9/3/11)

**ALLOWED A PUNT RETURN FOR A TD:** Lito Sheppard, Florida, 57 yards (11/11/00)

RETURNED AN INTERCEPTION FOR A TD: Antonio Allen, 25 yards at Georgia (9/10/11)

ALLOWED AN INTERCEPTION FOR A TD: T'Sharvan Bell, 10 yards vs. Auburn (12/4/10)

**RETURNED A FUMBLE FOR A TD:** Melvin Ingram, 5 yards at Georgia (9/10/11)

HAD A DEFENSIVE PLAYER SCORE TWO TOUCHDOWNS IN A GAME: Melvin Ingram at Georgia, 68-yard run on a fake punt & 5-yard fumble recovery (9/10/11)

ALLOWED A FUMBLE RETURN FOR A TD: Jason LeDoux, LSU, 15 yards (10/18/03) RAN A FAKE PUNT FOR A TD: Melvin Ingram, 68 yards at Georgia (9/10/11)

HAD A PLAYER WITH 300-349 YARDS PASSING: 327, Stephen Garcia at Arkansas (11/7/09)

HAD A PLAYER WITH 350-399 YARDS PASSING: 355, Stephen Garcia at Vanderbilt (10/23/10)

HAD A PLAYER WITH 400-449 YARDS PASSING: 405, Steve Taneyhill vs. Georgia (9/2/95)

HAD A PLAYER WITH 450+ YARDS PASSING: 473, Steve Taneyhill vs. Mississippi State (10/14/95)

HAD A PLAYER COMPLETE 30 PASSES: 31, Stephen Garcia at Vanderbilt (10/23/10)

HAD A PLAYER ATTEMPT 40-49 PASSES: 47, Chris Smelley at Clemson (11/29/08)

**HAD A PLAYER ATTEMPT 50 PASSES:** 50, Stephen Garcia at Tennessee (10/31/09)

HAD A PLAYER RUSH FOR 150-199 YDS: 176, Marcus Lattimore, at Georgia (9/10/11)

HAD A PLAYER RUSH FOR 200-249 YDS:

246, Marcus Lattimore vs Navy (9/17/11)

HAD A PLAYER RUSH FOR 250+ YDS: 278, Brandon Bennett vs. East Tennessee State (10/5/91)

HAD TWO PLAYERS RUSH FOR MORE THAN 100 YARDS: Cory Boyd (132) and Mike Davis (102) vs. South Carolina State (9/15/07)

HAD A PLAYER WITH 150-199 YARDS RECEIVING: 158. Alshon Jefferv at Vanderbilt (10/23/10)

HAD A PLAYER WITH 200+ YARDS RECEIVING: 210, Troy Williamson vs. USF (9/18/04)

HAD TWO PLAYERS WITH 100 YARDS RECEIVING: Alshon Jeffery (158) and Tori Gurley (112), at Vanderbilt (10/23/10)

HAD A PLAYER WITH 500+ YARDS TOTAL OFFENSE: 512, Steve Taneyhill vs. Mississippi State (10/14/95)

HAD A PLAYER SCORE 4+ TDs: 5, Sidney Rice vs. Florida Atlantic (9/23/06) HAD A PLAYER PASS FOR 4 TDs: 4, Blake Mitchell, vs. Middle Tennessee (11/18/06)

**HAD A PLAYER PASS FOR 5 TDs:** 5, Syvelle Newton vs. FAU (9/23/06)

HAD A PLAYER RUSH FOR 3 TDs: 3, Marcus Lattimore vs. Navy (9/17/11)

HAD A PLAYER CATCH 3 TD PASSES: 3, Alshon Jeffery vs. Kentucky (10/10/09)

HAD A PLAYER CATCH 4+ TD PASSES: 5, Sidney Rice vs. Fla. Atlantic (9/23/06)

HAD A PLAYER KICK 4 FIELD GOALS: 4, Ryan Succop vs. UAB (9/27/08)

HAD A PLAYER KICK 5+ FIELD GOALS: 5, Spencer Lanning at Georgia (9/12/09)

HAD A PLAYER WITH 2 INTERCEPTIONS: 2, Chris Culliver, at Kentucky (10/11/08)

HAD A PLAYER WITH 3 INTERCEPTIONS: 3, Patrick Hinton vs. NC State (10/29/88)

**BLOCKED A FIELD GOAL ATTEMPT:** Devin Taylor at Tennessee (10/31/09)

RETURNED A BLOCKED FIELD GOAL FOR A TD: Captain Munnerlyn at Kentucky, 81 yards, (10/11/08)

**BLOCKED A PUNT:** Devin Taylor at NC State (9/3/09)

**BLOCKED A PUNT FOR A TD:** Derek Watson vs. Florida, 2 yards, (11/11/00)

HAD A PUNT BLOCKED: at Clemson (11/29/08)

HAD A FIELD GOAL BLOCKED: at Vanderbilt (10/23/10)

HAD A PAT BLOCKED: at Georgia (9/12/09)

MISSED A PAT: at Clemson (11/27/10)

MADE A 2-PT CONVERSION: Dondrial Pinkins run vs. UAB (9/20/03)

ATTEMPTED A 2-PT CONVERSION: at LSU (9/22/07)

**RECOVERED AN ONSIDE KICK:** at Arkansas (11/3/07)

ALLOWED BLOCKED PAT RETURNED FOR CONVERSION: Demetrice Webb, Florida (11/12/05) HAD LESS THAN 50 YARDS RUSHING: 43, vs. lowa (1/1/09)

HAD 200+ YARDS RUSHING: 254, vs Navy (9/17/11)

HAD 300+ YARDS RUSHING: 356, vs. Vanderbilt (10/20/01)

HAD 500+ TOTAL NET YARDS: 516, vs. Florida Atlantic (9/19/09)

HAD 600+ TOTAL NET YARDS: 656, vs. Vanderbilt (10/20/01)

HAD A 50+ YARD RUN: 58, Marcus Lattimore vs. Troy (11/20/10)

HAD A 50+ YARD RECEPTION: 51, Ace Sanders vs. Troy (11/20/10)

## The Last Time an Opponent Had...

*TEAM...* LESS THAN 50 YARDS RUSHING: 35, at Florida (11/13/10) 200+ YARDS RUSHING: 274, Navy (9/17/11) LESS THAN 100 YARDS PASSING: 61, Navy, (9/17/11) 400+ YARDS PASSING: 402, Florida (11/11/95) LESS THAN 200 TOTAL NET YARDS: 133, at NC State (9/3/09) 500+ TOTAL NET YARDS: 589, vs Auburn (12/4/10) 600+ TOTAL NET YARDS: 650, at Arkansas (11/3/07)

INDIVIDUAL... 350+ YARDS PASSING: 386, Kevin Kolb, Houston (12/29/06) 400+ YARDS PASSING: 485, Eric Zeier, Georgia (9/3/94) 150+ YARDS RUSHING: 176, Cam Newton, Auburn (9/25/10) 200+ YARDS RUSHING: 246, Mark Ingram, at Alabama (10/17/09) 250+ YARDS RUSHING: 321, Darren McFadden, Arkansas (11/3/07) 300+ YARDS RUSHING: 321, Darren McFadden, Arkansas (11/3/07) 200+ YARDS RECEIVING: 217, Darvin Adams, Auburn (12/4/10) 50+ YARD RUN: 54, Cam Newton, Auburn (9/25/10) **50+ YARD RECEPTION:** 62, Cam Newton to Darvin Adams, Auburn (12/4/10) MADE 4 FIELD GOALS: 4, Dustin Hopkins, Florida State (12/31/10) **RUSHED FOR 4 TOUCHDOWNS:** 

4, Chad Jasmin, Clemson (11/21/03) *TWO PLAYERS WITH...*  **100+ YARDS RUSHING:** at Auburn, Cam Newton (176) &

Michael Dyer (100) (9/25/10) 100+ YARDS RECEIVING: Central Florida, Mike Walker (105) & Brandon Marshall (102), (9/1/05)

## SOUTH CAROLINA GAME NOTES VS. VANDERBILT 2011 Game Recaps



## Game 1 #12/12 South Carolina 56, East Carolina 37 September 3, 2011 Bank of America Stadium Charlotte, N.C.

**CHARLOTTE N.C.**—No. 12 South Carolina used a huge thirdquarter rally to overcome four firsthalf turnovers to pull away for a 56-37 victory over East Carolina in its season opener in Charlotte.

The Gamecocks (1-0) avoided the upset by outscoring ECU 28-7 in the third stanza after trailing by 10 points at the half. South Carolina has now won 13 straight season openers, while head coach Steve Spurrier improves to 42-0 against schools outside of BCS automatic qualifying conferences.

The Carolina defense turned the game around for the Gamecocks after a sloppy first half, forcing three turnovers early in the second half that led to 21 points in less than four minutes to take control of the game.



Antonio Allen led the way as he recorded a career-high 16 tackles, forced two fumbles and had two fumble recoveries, including one returned 25 yards for a touchdown. Stephon Gilmore tied his career-high with 10 stops, while Jadeveon Clowney had a stellar debut as a Gamecock with seven tackles and a pass breakup.

Senior quarterback Stephen Garcia, who did not start for the first time in 28 games, came off the bench to give the Gamecock offense a boost after it produced just 59 yards in its first four series. He completed 7-of-15 passes for 110 yards and one touchdown and rushed for 56 yards and two scores to lead the Gamecocks to 351 yards of total offense.

Sophomore running back Marcus Lattimore picked up where he left off last season with 112 yards rushing and three touchdowns on 23 carries. Alshon Jeffery hauled in five passes for 92 yards, moving him past Zola Davis (1995-98) for third all-time in receiving yards at Carolina.

The Gamecocks had a rough start to the night as their four first-half turnovers led to 17 ECU (0-1) points.

Garcia gave the Gamecocks the spark they were looking for in his first series of the night. He completed a short pass to Lattimore on his second play from scrimmage that turned into a 20-yard gain down to the ECU 39. Two plays later, Garcia kept the ball on the ground and raced 32 yards on a quarterback draw for a touchdown.

South Carolina forced its first of five turnovers on the next play, as Ace Sanders punched the ball loose from Reggie Bullock on the ensuing kickoff, and Allen recovered at the ECU 41. A 21-yard pass from Garcia to Jeffery set the Gamecocks up deep in Pirate territory, and Lattimore punched it into the end zone from 4 yards out to pull South Carolina within three points.

ECU answered after South Carolina's fourth fumble of the half at the Gamecock 29, as Davis hooked up with Joe Womak for an 8-yard touchdown with three seconds left to give the Pirates a 24-14 lead heading into the locker room.

But the Gamecocks turned the momentum early in the second half and never looked back. Allen forced his first fumble on ECU's first possession of the half, and Shaq Wilson recovered it at the Pirates 31. Garcia found Jeffery for a 25-yard gain down to the ECU 9, and two plays later the veteran signal caller completed a three-yard touchdown pass to Sanders to help the Gamecocks pull to within 24-21.

After another Pirate fumble on the next possession, Garcia put South Carolina in front for good with a 10-yard touchdown run with 10:40 left in the third quarter.

Allen then forced his second fumble of the night at the ECU 25 on the ensuing possession, recovered it and raced 25 yards for a touchdown, giving South Carolina a 35-24 lead with Wooten's extra point.

Sanders put an exclamation point on South Carolina's victory at the 9:46 mark of the fourth quarter as he weaved his way down the field for a 68-yard punt return for a touchdown to give the Gamecocks a 56-31 cushion. Sanders' punt return was the Gamecocks' first for a touchdown since Nov. 15, 2003 against Florida.

# East Carolina 7 17 7 6 37 South Carolina 0 14 28 14 56

#### Scoring Summary

000	ing ou	IIIIIai	/	
1st	3:13	ECU	Hardy 25-yard pass from Davis (Barbour kick) (5-43-2:11)	0-7
2nd	14:11	ECU	Lewis 19-yard pass from Davis (Barbour kick) (7-52-2:31)	0-14
2nd	9:45	ECU	Barbour 24-yard field goal (9-25-4:18)	0-17
2nd	7:42	SC	Garcia 32-yard run (Wooten kick) (5-59-2:13)	7-17
2nd	5:44	SC	Lattimore 4-yard run (Wooten kick) (5-41-1:48)	14-17
2nd	0:03	ECU	Womack 8-yard pass from Davis (Barbour kick) (5-29-1:12)	14-24
3rd	12:28	SC	Sanders 3-yard pass from Garcia (Wooten kick) (4-34-1:46)	21-24
3rd	10:40	SC	Garcia 10-yard run (Wooten kick) (2-10-0:14)	28-24
3rd	10:29	SC	Allen 25-yard fumble recovery (Wooten kick)	35-24
3rd	8:35	ECU	Davis 7-yard run (Barbour kick) (9-80-1:54)	35-31
3rd	3:13	SC	Lattimore 1-yard run (Wooten kick) (10-59-5:22)	42-31
4th	10:42	SC	Lattimore 1-yard run (Wooten kick) (4-31-1:21)	49-31
4th	9:46	SC	Sanders 68-yard punt return (Wooten kick)	56-31
4th	2:42	ECU	Lewis 4-yard pass from Davis (Barbour kick failed) (19-72-7:04)	56-37

Team Statistics	ECU	SC
First Downs	21	16
Rushing	8	10
Passing	13	6
Penalty	0	0
Net Yards Rushing	85	220
Rushing Attempts	28	40
Net Yards Passing	260	131
CmpAttInt.	37-56-1	10-25-0
Total Offense Yards	345	351
Total Offense Plays	84	65
Fumbles: NoLost	5-4	4-4
Penalties: NoYards	3-30	8-55
Punts-Yards	6-217	4-127
Avg. Yards Per Punt	36.2	31.8
Punt Returns: NoYards	1-0	4-72
Kickoff Returns: NoYards	6-129	5-100
Interceptions: NoYards	0-0	1-3
Possession Time	29:58	30:02
Third Down Conversions	9-19	6-12
Fourth Down Conversions	2-2	2-2
Red Zone Scores-Chances	5-5	5-6
Sacks By: NoYards	1-6	0-0
PAT Kicks	4-5	8-8
Field Goals	1-1	0-0

#### **Individual Statistics**

**RUSHING: ECU:** Bullock 18-67; Dobson 3-15; Davis 6-13; Team 1-(-10). **SC:** Lattimore 23-112; Garcia 5-56; Shaw 7-26; Ellington 2-18; Carson 2-7; Miles 1-1.

**PASSING: ECU:** Davis 37-56-1-260. **SC:** Garcia 7-15-0-110; Shaw 3-9-0-21; Sanders 0-1-0-0.

**RECEIVING:** ECU: Lewis 13-108; Hardy 11-91; Webster 4-18; Bullock 3-15; Bodenheimer 3-10; Womack 2-14; Harris 1-4. SC: A. Jeffery 5-92; Lattimore 3-33; Jones 1-3; Sanders 1-3.

PUNT RETURNS: ECU: Lewis 1-0. SC: Gilmore 3-4; Sanders 1-68.

*KICKOFF RETURNS:* ECU: Bullock 3-71; Webster 2-34; Hunt 1-24. SC: Ellington 2-55; Carson 1-23; Miles 1-14; Sanders 1-8.

INTERCEPTION RETURNS: ECU: None. SC: Ingram 1-3.

Game Δ

## **SOUTH CAROLINA GAME NOTES VS. VANDERBILT** 2011 Game Recaps



## Game 2 #12/12 South Carolina 45, Georgia 42



September 10, 2011 Sanford Stadium Athens. Ga. 92,746

ATHENS. GA.—Twelfth-ranked South Carolina gained an early advantage in the race to repeat as SEC Eastern Division champions with a thrilling 45-42 victory over Georgia on Saturday at Sanford Stadium.

The high-scoring contest went back and forth for most of the night with seven lead changes, but the Gamecocks took the lead for good in the fourth quarter behind Marcus Lattimore. For the second straight year, Lattimore came up big against the Bulldogs, rushing for 176 yards and a touchdown on 24 carries. His 3-yard touchdown run with 3:28 remaining gave the Gamecocks a 38-35 lead they did not relinquish.

The Gamecocks improve to 2-0 on the season and 1-0 in the SEC as they won back-to-back games over Geor-

gia for the first time since the 2000 and 2001 seasons.

With the loss, Georgia (0-2, 0-1) starts a season with two losses for the first time since 1996. South Carolina built a 10-point lead after Lattimore's late touchdown when freshman defensive end Jadeveon Clowney sacked Georgia quarterback Aaron Murray for a 10-yard loss, knocking the ball loose at the Georgia 5. Defensive end Melvin Ingram picked up the fumble and ran it into the end zone to give the Gamecocks a 45-35 advantage.

The Bulldogs made things interesting with a quick score, as Murray connected with Tavarres King for a 33-yard touchdown pass with 2:15 left to trim Carolina's lead to 45-42, but Ingram recovered the ensuing onside kick to seal the win. The onside recovery was Ingram's third big play of the contest as he also had a 68-yard touchdown run on a fake punt to go along with his fumble recovery for a touchdown.

Georgia opened the scoring with two Blair Walsh first-quarter field goals.

With their offense struggling, the Gamecocks used a career-long 59-yard punt by Joey Scribner-Howard with less than 11 minutes left in the second quarter to pin Georgia at its own 12 to reverse the field position.

The Gamecock defense kept the Bulldogs pinned deep with the help of Clowney's first career sack to force a Georgia punt that gave South Carolina great field position at its own 47.

After driving to the Georgia 34, Stephen Garcia scrambled out of the pocket and fired the ball to Alshon Jeffery in the corner of the end zone for a 34-yard touchdown to give the Gamecocks a 7-6 lead. Jeffery finished the game with five receptions for 85 yards and a touchdown, while Garcia completed 11-of-25 passes for 142 yards, one touchdown and two interceptions.

After the Bulldogs regained a 13-7 lead, the Gamecocks quieted the crowd on the ensuing possession with some trickery on fourth down, lining up for a punt on their own 32-yard-line. The snap went directly to Ingram, who then rumbled down the sideline for a 68-yard score, as the Gamecocks went into halftime with a 14-13 lead.

The Bulldogs regained the lead in the third quarter. However, Georgia's momentum didn't last long, as South Carolina used a pair of huge defensive plays to build an eight-point lead. On the Bulldogs' next possession, Crowell fumbled at the South Carolina 39, and Stephon Gilmore scooped it up and weaved his way 56 yards to the Georgia 5. Two plays later, Garcia ran it in from 8 yards out, as the Gamecocks took a 21-20 lead.

The defense continued to come up big for the Gamecocks. On the ensuing possession, Antonio Allen stepped in front of a Murray pass and raced 25 yards for a score to give South Carolina a 28-20 lead. Allen has scored a defensive touchdown in his last three regular season games.

The Bulldogs answered with a 19-yard touchdown pass from Murray to Michael Bennett and tied the game at 28 with a two-point conversion from Murray to King, but the Gamecocks regained the lead with a career-long 49-yard field goal by Wooten with 8:31 left.

Crowell then pushed Georgia back in front with a 15-yard touchdown run on the next possession, but Lattimore's 3-yard touchdown run at the 3:28 mark gave Carolina the lead for good.

#### South Carolina 0 14 14 17 45 7 7 22 6 42 Georgia

#### Scoring Summary

1st	5:59	UGA	Walsh 37-yard field goal (6-50-2:23)	0-3
1st	3:09	UGA	Walsh 39-yard field goal (6-21-2:26)	0-6
2nd	6:41	SC	A. Jeffery 34-yard pass from Garcis (Wooten kick) (5-53-2:14)	7-6
2nd	2:53	UGA	Wooten 26-yard pass from Murray (Walsh (7-64-3:38)	7-13
2rd	2:03	SC	Ingram 68-yard run (Wooten kick) (4-71-0:44)	14-13
3rd	6:09	UGA	Crowell 17-yard pass from Murray (Walsh kick) (4-43-1:05)	14-20
3rd	2:39	SC	Garcia 8-yard run (Wooten kick) (2-5-0:52)	21-20
3rd	1:52	SC	Allen 25-yard interception return (Wooten kick)	28-20
4th	12:45	UGA	Bennett 19-yard pass from Murray (King pass from Murray) (9-88-4:0	2) 28-28
4th	8:31	SC	Wooten 49-yard field goal (10-49-4:14)	31-28
4th	6:28	UGA	Crowell 15-yard run (Walsh kick) 5-37-1:52)	31-35
4th	3:28	SC	Lattimore 3-yard run (Wooten kick) (6-79-2:55)	38-35
4th	3:12	SC	Ingram 5-yard fumble recover (Wooten kick)	45-35
4th	2:!5	UGA	King 33-yard pass from Murray (Walsh kick) 4-62-0:52)	45-42

Team Statistics	SC	UGA
First Downs	15	23
Rushing	9	10
Passing	5	12
Penalty	1	1
Net Yards Rushing	253	188
Rushing Attempts	41	38
Net Yards Passing	142	248
CmpAttInt.	11-26-2	19-29-1
Total Offense Yards	395	436
Total Offense Plays	67	67
Fumbles: NoLost	2-0	4-2
Penalties: NoYards	5-47	5-35
Punts-Yards	6-269	4-177
Avg. Yards Per Punt	44.8	44.2
Punt Returns: NoYards	1-5	2-32
Kickoff Returns: NoYards	3-62	7-184
Interceptions: NoYards	1-25	2-0
Possession Time	29:02	30:58
Third Down Conversions	4-14	5-12
Fourth Down Conversions	2-2	0-0
Red Zone Scores-Chances	2-2	4-5
Sacks By: NoYards	2-17	1-7
PAT Kicks	6-6	4-4
Field Goals	1-1	2-3

#### **Individual Statistics**

RUSHING: SC: Lattimore 27-176; Ingram 1-68; Garcia 6-11; Carson 1-2; A. Sanders 1-0; Ellington 1-0; Team 4-(-4). UGA: Crowell 16-118; Samuel 11-43; Boykin 2-14; Murrah 6-11; King 1-3; Mitchell 1-1; Team 1-(-2).


PASSING: SC: Garcia 11-25-2-142; Team 0-1-0-0. UGA: Murray 19-29-1-248.

RECEIVING: SC: A. Jeffery 5-85; A. Sanders 3-43; Lattimore 2-8; Cunningham 1-6. UGA: Mitchell 5-52; Figgins 3-36; Bennett 3-24; Crowell 2-40; King 2-40; Brown 2-22; Wooten 1-26; Samuel 1-8.

PUNT RETURNS: SC: A. Sanders 1-5. UGA: Smith 2-32.

KICKOFF RETURNS: SC: Ellington 3-62. UGA: Boykin 7-184.

INTERCEPTION RETURNS: SC: Allen 1-25. UGA: Rambo 1-0; Boykin 1-0.



## SOUTH CAROLINA GAME NOTES VS. VANDERBILT 2011 Game Recaps

Navy



21

24

0-7

7-7

## Game 3 #10/11 South Carolina 24, Navy 2 September 17, 2011



Williams-Brice Stadium Columbia, S.C. 78,807

**COLUMBIA,S.C.**—Sophomore running back Marcus Lattimore rushed for a career-high 246 yards and three touchdowns to lead 10thranked South Carolina to a 24-21 victory over Navy.

Lattimore's 246 yards is the fourth best rushing performance in school history, while the three touchdowns ties his career-high. With the win, the Gamecocks improve to 3-0 for the third time under head coach Steve Spurrier, who moved to 43-0 all-time against schools outside of the BCS automatic qualifying conferences.

"Obviously, Marcus had a tremendous game," Spurrier said. "We figured the best way to try to win the game was to just hand it to him and keep blocking."

Navy drops to 2-1, as it squan-

dered a lead heading into the fourth quarter for the first time under head coach Ken Niumatalolo. After a touchdown by Alex Teich gave Navy a 21-17 lead at the 3:35 mark of the third quarter, South Carolina turned to Lattimore on the game-winning drive. The Duncan, S.C., native touched the ball 11 times, including 10 rushes, for 59 yards on the drive as he capped it off with a 7-yard touchdown run with 12:45 remaining. The score moved Lattimore into sole possession

of sixth place on South Carolina's career touchdowns list with 24. The Gamecock defense sealed the win by stopping Navy on its next two possessions. After

forcing a three-and-out on the Midshipmen's first possession, senior Spur Antonio Allen intercepted a Kriss Proctor pass at the South Carolina 45 at the 4:34 mark to end Navy's final drive.

South Carolina had a stellar outing on offense, outgaining Navy 458-335 in total offense. The Gamecocks piled up 254 yards on the ground behind Lattimore's career performance, while the Midshipmen finished the contest with 274 yards on the ground. Teich led the way for Navy with 93 yards and a touchdown on 15 carries, and Proctor added 68 yards and a score in the loss.

Allen led the Gamecock defense with 10 tackles and the game-winning interception, while Devin Taylor and Melvin Ingram added nine and eight stops, respectively.

Brye French tallied 13 tackles and a sack to lead the Midshipmen, and Tra'Ves Bush added 12 tackles.

Navy struck first on its second possession of the night. Gee Gee Greene broke loose for a 30-yard gain down to the South Carolina 35. Two plays later, John Howell gave the Midshipmen the early lead with a 27-yard touchdown scamper at the 7:43 mark of the first quarter.

The Gamecocks answered on the ensuing possession with a seven-play, 71 yard scoring drive. Lattimore carried the ball five times for 50 yards on the drive, including a 6-yard touch-down run, as South Carolina tied the game at 7, marking the first time the Gamecocks have scored in the first quarter this season.

The Midshipmen methodically marched back down the field to regain the lead with a 12-play, 77-yard drive that ate up nearly six minutes of the clock. Proctor capped the drive with a 6-yard touchdown run, as Navy took a 14-7 lead with 13:50 left in the half.

South Carolina responded once again with a 10-play, 80-yard scoring drive to knot the game at 14, as Lattimore found the end zone from 5 yards out to finish off the drive.

The Gamecocks took a 17-14 lead into the locker room after Jay Wooten drilled a 48-yard field goal on the last play of the half.

South Carolina seemed to be on its way to taking control of the game to start the third quarter, driving the ball from its own 6 down to the Navy 18, but Kwesi Mitchell intercepted Stephen Garcia at the Navy 2 to halt the drive.

The Midshipmen took advantage of the turnover, going 91 yards to regain a 21-17 lead on Teich's 2-yard touchdown run, but Lattimore and the Gamecocks answered to take the lead for good with their 15-play scoring drive.

		ivy			-		
21	So	outh C	Carolina	7	10	0	
	Sco	ring Sı	immary				
	1st	7:43	NAVY F	owell 27-yard r	un (Teague kicl	k) (4-65-1:40)	
	1st	4:47	SC L	attimore 6-yard	run (Wooten k	ick) (7-71-2:5	6)
	2nd	13.20	NAVY F	roctor 5-vard ri	in (Teaque kick	(12-77-5.57)	

7

2nd	13:50	NAVY	Proctor 5-yard run (Teague kick) (12-77-5:57)	7-14
2nd	8:05	SC	Lattimore 5-yard run (Wooten kick) (10-80-5:45)	14-14
2nd	0:00	SC	Wooten 48-yard field goal (10-32-3:34)	17-14
3rd	3:35	NAVY	Teich 2-yard run (Teague kick) (11-91-6:10)	17-21
4th	12:45	SC	Lattimore 7-yard (Wooten kick) (15-79-5:50)	24-21

7

7

0

7

Team Statistics	NAVY	SC
First Downs	15	27
Rushing	12	16
Passing	3	11
Penalty	0	0
Net Yards Rushing	274	254
Rushing Attempts	47	44
Net Yards Passing	61	204
CmpAttInt.	5-9-1	18-25-1
Total Offense Yards	335	458
Total Offense Plays	56	69
Fumbles: NoLost	1-0	2-0
Penalties: NoYards	3-15	5-33
Punts-Yards	2-60	0-0
Avg. Yards Per Punt	30.0	0.0
Punt Returns: NoYards	0-0	0-0
Kickoff Returns: NoYards	4-74	3-53
Interceptions: NoYards	1-7	1-0
Possession Time	28:45	31:15
Third Down Conversions	9-14	5-9
Fourth Down Conversions	1-3	2-4
Red Zone Scores-Chances	2-2	3-5
Sacks By: NoYards	2-5	0-0
PAT Kicks	3-3	3-3
Field Goals	0-0	1-1

#### **Individual Statistics**

**RUSHING:** Navy: Teich 15-93; Proctor 17-68; Greene 6-59; Howel 4-32; Snelson 2-15; Staten 2-4; Diggs 1-3. **SC:** Lattimore 37-246; Garcia 6-10; Team 1-(-2).

PASSING: Navy: Proctor 5-9-1-61. SC: Garcia 18-25-1-204

**RECEIVING:** Navy: Snelson 1-33; Aiken 1-16; Andrews 1-8; O'Boyle 1-2; Teich 1-2. SC: Barnes 4-48; Lattimore 4-25; Jones 3-52; Cunningham 3-34; A. Jeffery 2-35; Ellington 1-7; A. Sanders 1-3.

PUNT RETURNS: Navy: None. SC: None.

KICKOFF RETURNS: Navy: Thomas 4-74. SC: Ellington 2-36; Gilmore 1-17.

INTERCEPTION RETURNS: Navy: Mitchell 1-7. SC: Allen 1-0.

